

COLLEGE WORLD SERIES

BIG 12 TITLES

#### **2021 BASEBALL GAME NOTES**

#### 2021 Schedule / Results

FEBRUARY (0-0)							
College Baseball Showdown (Arlington, Tx)							
20	^	vs. #8 Arkansas	FloBaseball	7 pm			
21	^	vs. #6 Ole Miss	FloBaseball	3 pm			
22	^	vs. #7 Mississippi State	FloBaseball	11 am			
26		HOUSTON BAPTIST	ESPN+	6:30 PM			
27		HULLSTON DADTICT	ECDNT	2 DM			

ESPN+

1 PM

HOUSTON BAPTIST

#### MARCH (0-0)

28

Shri	ners	College Classic (Houston)		
5	į.	vs. Texas State	AT&T	7 pm
6	!	vs. Sam Houston State	AT&T	3 pm
7	!	vs. Texas A&M - CC	AT&T	11 am
9		GONZAGA	ESPN+	6:30 PM
10		GONZAGA	ESPN+	1 PM
12		UCONN	ESPN+	6:30 PM
13		UCONN	ESPN+	2 PM
14		UCONN	ESPN+	2 PM
15		UCONN	ESPN+	1 PM
19	*	#20 OKLAHOMA STATE	ESPN+	6:30 PM
20	*	#20 OKLAHOMA STATE	ESPN+	2 PM
21	*	#20 OKLAHOMA STATE	ESPN+	2 PM
26		SOUTH FLORIDA	ESPN+	6:30 PM
27		SOUTH FLORIDA	ESPN+	2 PM
28		SOUTH FLORIDA	ESPN+	1 PM

#### VBBII (U-U)

AFF	IIL U	0-01		
1	*	at Kansas State	ESPN+	6 pm
2	*	at Kansas State	ESPN+	6 pm
3	*	at Kansas State	ESPN+	4 pm
9	*	#10 TCU	ESPN+	6:30 PM
10	*	#10 TCU	ESPN+	2 PM
11	*	#10 TCU	ESPN+	12 PM
13		STEPHEN F. AUSTIN	ESPN+	6:30 PM
14		STEPHEN F. AUSTIN	ESPN+	1 PM
16	*	at #14 West Virginia		5:30 pm
17	*	at #14 West Virginia		3 pm
18	*	at #14 West Virginia		12 pm
20	#	vs. Oklahoma		6:30 pm
23	*	BAYLOR	ESPN+	6:30 PM
24	*	BAYLOR	ESPN+	2 PM
25	*	BAYLOR	ESPN+	2 PM
30	*	at #9 Texas		TBA

#### MAY (0-0)

1	*	at #9 Texas		TBA
2	*	at #9 Texas		TBA
7		ILLINOIS-CHICAGO	ESPN+	6:30 PM
8		ILLINOIS-CHICAGO	ESPN+	12 PM
9		ILLINOIS-CHICAGO	ESPN+	4 PM
10		ILLINOIS-CHICAGO	ESPN+	1 PM
14	*	at Oklahoma		6:30 pm
15	*	at Oklahoma		2 pm
16	*	at Oklahoma		2 pm
20	*	KANSAS	ESPN+	6:30 PM
21	*	KANSAS	ESPN+	6:30 PM
22	*	KANSAS	ESPN+	1 PM
26-3	30	Phillips 66 Big 12 Cham	tba	

#### JUNE (0-0)

4-7	NCAA Regionals	TBA
11-14	NCAA Super Regionals	TBA
19-30	College World Series	TBA

Rankings from D1Baseball HOME GAMES IN BOLD AND CAPS All times central, subject to change

Globe Life Field (Arlington, TX) ! Shriners College Classic (Houston) # HODGETOWN (Amarillo, TX)

#### State Farm College Baseball Showdown

February 20-22 · Globe Life Field · Arlington, Texas



Date Feb. Feb. Feb

**#3 TEXAS TECH RED RAIDERS** 2020 Record \_\_\_ 16-3 Overall • 0-0 Big 12 Home/Away/Neutral \_\_\_\_11-0 / 2-0 / 3-3 Rankings: \_\_\_\_ D1: 3 • BA: 3 • Coaches: 4 \_\_CB: 4 • PG: 3 • NCBWA: 4 Head Coach \_ \_Tim Tadlock Career Record \_ 736-282 (18th) Record at Texas Tech \_\_\_\_ 301-155 (9th)

#### #4 OLF MISS REBELS

#U ULL I'II33	KEDEES
Record	16-1 Overall • 0-0 SEC
Home/Away/Net	utral11-1 / 3-0 / 2-0
	01: 6 • BA: 4 • Coaches: 5
	_CB: 5 • PG: 5 • NCBWA: 5
Head Coach	Mike Bianco
Career Record	767-440-1 (21st)
Record at Ole I	Miss 867-512-1 (24th)



#### **#8 ARKANSAS RAZORBACKS**

Record	1	1-5 Over	all • (	)-0 SEC
Home/Away/N	eutral	11-	2/0-	0/0-3
Rankings:				
	CB: 22	<ul> <li>PG: 15</li> </ul>	• N0	CBWA: 8
Head Coach		D	ave V	an Horn
Career Recor	'd	70	0-381	(19th)
Record at Ar	kansas	1,28	5-629	(33rd)



#### #7 MISSISSIPPI STATE BULLDOGS Record \_ \_ 12-4 Overall • O-O SEC Home/Away/Neutral \_\_\_\_\_9-2 / 1-2 / 2-0

BA: 8 • Loacnes: /
PG: 12 • NCBWA: 7
Chris Lemonis
64-19 (3rd)
205-110-2 (6th)

e	Орр.	Time	TV	Stream	Radio	Locally	Audio Stream	Live Stats
. 20	Ark.	7 pm		FloBaseball.com	Texas Tech Sports Network	Double T 97.3 FM	Tuneln Radio App	RoundRockClassic.net
. 21	Miss.	3 pm		FloBaseball.com	Texas Tech Sports Network	Double T 97.3 FM	Tuneln Radio App	RoundRockClassic.net
. 22	MSU	11 am		FloBaseball.com	Texas Tech Sports Network	Double T 97.3 FM	Tuneln Radio App	RoundRockClassic.net

#### Leadina Off

- · Texas Tech baseball enters the season as a unanimous top-four team for the first time in program history. It's the fourth consecutive year starting at No. 3 in at least one poll and the highest it has ever started.
- · For just the second time in the last 13 years, Tech opens the season away from home. Dating back to 2009, the Red Raiders have opened every season in Lubbock except for 2017 when they kicked off in Starkville, Miss.
- Texas Tech is 7-2 all-time in season openers under Tadlock and 27-4 in opening-weekend series. Tech's only two losses on opening days under Tadlock came in 2019 to Oregon and in 2014 to No. 3 Indiana. The Red Raiders have "won" opening weekend every year after a 2-2 split in 2008, the final year under Larry Hays.
- · Globe Life Field will be the first of two Major League parks for Tech this season as it will also make an appearance at Minute Maid in March for the Shriners' Hospital for Children College Classic. The Red Raiders last played in an MLB stadium in 2017 when they - coincidentally - played in both Arlington and Houston as well.
- The DFW metroplex is a "second home" for Texas Tech's athletic programs. Not only is it one of the largest alumni bases for Texas Tech, but it is also primary recruiting grounds. In fact, a fourth of Tech's 2021 roster hails from DFW, including Dylan Neuse from Fort Worth, Micah Dallas from Aubrey and Kurt Wilson from Arlington itself.
- The 2021 season marks the 72nd edition of Texas Tech baseball and the ninth under the leadership of Tim Tadlock, Since arriving in 2013, Tadlock has led the Red Raiders to five NCAA Regionals, the program's first four College World Series appearances and three Big 12 Championships.
- Tadlock returns 24 letter winners and welcomes 20 newcomers to the roster in 2021. Of those returning, 16 have experience on college baseball's biggest stage in Omaha as members of either the 2018 or 2019 clubs.
- Tadlock has signed a top-25 class every season since arriving in Lubbock. His 2020 class finished at No. 17 according to D1Baseball, and he signed the No. 1 junior college class in the country according to Perfect Game.
- · Because the 2020 COVID season did not count against student-athlete eligibility, classifications for all returners on the 2021 roster carried over from 2020 to accurately represent remaining years of eligibility. The "experience" has been updated to differentiate between first-year freshmen (HS) and second-year freshmen (1L).

Projected Starters (2020 Stats)											
Pos.	#	Name	Yr.	B/T	Ht./Wt.	Avg.	R	Н	HR	RBI	Notes
С	26	Braxton Fulford	Jr.	R/R	5-11/190	.227	6	10	0	11	Enters the season with 95 career starts
1B	18	Cole Stilwell	So.	R/R	6-1/205	.345	15	19	2	18	Transitioned from catcher to 1B in 2020
2B	2	Jace Jung	Fr.	L/R	6-0/200	.264	16	14	4	23	2020 Freshman All-American
3B	15	Parker Kelly	Jr.	R/R	6-3/205	.429	8	9	1	3	Team's top batting average in 2020
SS	13	Cal Conley	R-Fr.	S/R	5-10/185	.371	15	26	3	24	2020 All-American & Freshman All-American
LF	19	Easton Murrell	Jr.	S/R	6-0/210	.262	8	11	1	3	Stats from 2019, did not play in 2020
CF	9	Dylan Neuse	Jr.	R/R	a5-9/175	.355	22	27	1	12	2021 Big 12 Preseason Player of the Year
RF	4	Dru Baker	So.	R/R	5-11/205	.266	13	17	2	8	Moved from infield to outfield in 2020
DH	21	Nate Rombach	Fr.	R/R	6-4/225	.308	20	20	6	27	Led the Big 12 in HR, RBI as a freshman

#### Projected Pitching Matchups (2020 Stats)

Date	Opponent	Texas Tech Starter	Opposing Starter
Feb 20	Arkansas	LHP Patrick Monteverde (Seton Hill)	RHP Zebulon Virmillion (1-0, 0.00 ERA)
Feb 21	Ole Miss	RHP Micah Dallas (1-0, 0.57 ERA)	RHP Gunnar Hoglund (3-0, 1.16 ERA)
Feb 22	Mississippi St.	LHP Mason Montgomery (3-1, 3.00 ERA)	RHP Eric Cerantola (1-1, 3.18 ERA)





# I

#### **Series Histories**

#### ARKANSAS (15-46)

Home: 7-20 Away: 6-22 Neutral: 2-4 Last 10: 3-7 Streak: W1



	MEETINGS SINCE 2000	
2/27/12	Houston, Texas (Minute Maid)	L, 1-3
2/28/16	Houston, Texas (Minute Maid)	L, 6-10
4/24/18	Fayetteville, Ark.	L, 1-5
6/20/18	Omaha, Neb. (CWS)	L, 4-7
6/17/19	Omaha, Neb. (CWS)	W, 5-4

#### OLE MISS (1-1)

Home: 0-0 Away: 0-0 Neutral: 1-1 Last 2: 1-1 Streak: W1



ALL-TIME MEETINGS
6/17/14 Omaha, Neb. (CWS) L, 1-2
3/4/17 Houston, Texas (Minute Maid) W, 5-1

#### MISSISSIPPI STATE (3-4)

Home: 0-0 Away: 1-1 Neutral: 2-3 Last 7: 3-4 Streak: L3



	ALL-TIME MEETINGS	
6/4/04	Atlanta, Ga. (NCAA Reg.)	W, 10-6
6/5/04	Atlanta, Ga. (NCAA Reg.)	W, 14-7
2/17/17	Starkville, Miss.	W, 5-2
2/19/17	Starkville, Miss.	L, 5-8
3/2/19	Frisco, Texas (Dr Pepper)	L, 2-4
3/10/20	Biloxi, Miss. (MGM Park)	L, 3-6
3/11/20	Biloxi, Miss. (MGM Park)	L, 2-3

#### Statistical Comparison (2020 Stats)





RED RAIDERS		RAZORBAC
	OFFENSE	

	OI I ENGE	
16-3	2020 Record	11-5
.319	Batting Average	310
.527	Slugging Percentage	487
.434	On-Base Percentage	403
9.3	Runs per Game	7.4
11.2	Hits per Game	10.9
54	Doubles	33
8	Triples	2
23	Home Runs	21
116	RBI	111
128	Walks	78
18	HBP	15
144	Strikeouts	146
33-38	Stolen Bases-Attempts	17-20

#### PITCHING/DEFENSE

	I II CIIINO/ DEI ENSE	
3.36	ERA	3.68
169.0	Innings Pitched	142.0
0	Complete Games	0
0	Shutouts Thrown	1
4	Saves	3
222	Strikeouts	143
68	Walks	51
3.2	Strikeout/Walk Ratio	2.8
.213	Opponent BA	
.977	Fielding Percentage	

#### Texas Tech Notes

#### **INSIDE THE SERIES - ARKANSAS**

- Saturday's meeting will be the 62nd all-time between the two programs
- The series dates back to 1974 when the teams met annually as members of the Southwest Conference
- The Red Raiders and Razorbacks met every year from 1974-1991.
- There have been six meetings since 1995 with five of those coming since 2012, including the last two at the CWS.
- Tim Tadlock is 1-4 against Arkansas, dropping the first four matchups before winning the latest battle in an elimination game at the 2019 College World Series.
- This will be the seventh time the two teams have met at a neutral field and the third time in an MLB park as Minute Maid hosted matchups in 2012 and 2016.

#### **INSIDE THE SERIES - OLE MISS**

- · Sunday's meeting will be the third all-time between the Red Raiders and Rebels.
- Both meetings have come under Tadlock as the series is split one game apiece.
- Sunday will be the second time the two teams have met in an MLB stadium with Minute Maid hosting in 2017.
- The programs met for the first time at the 2014 College World Series as the Rebels survived an elimination game.

#### **INSIDE THE SERIES - MISSISSIPPI STATE**

- Monday's meeting will be the eighth all-time between the Red Raiders and Bulldogs.
- The Bulldogs hold a 4-3 edge in the series. Tech won the first three meetings, while MSU has now won four in a row.
- Tim Tadlock will be looking to improve on his 1-4 mark against MSU.
- Tech has seen Mississippi State three of the last four years for a total of five matchups, the most of any SEC team.
- Four of the five matchups since 2017 have taken place in the state of Mississippi
- This will be just the second time in eight contests Tech will face the Bulldogs in the state of Texas with the other coming in Frisco in 2019.
- Tech and MSU ended their abbreviated 2020 seasons against one another as the midweek series in Biloxi finished
  a day before the season began to shut down.

#### 72ND SEASON OF RED RAIDER BASEBALL

2021 marks the 72nd edition of Texas Tech baseball in Lubbock. The Red Raider program began in 1926 and lasted four years before going on hiatus until 1954. As Tech enters the 2021 season, a total of 3,106 games have been played in the school's history, as Tech has amassed a 1776-1322-8 overall record with 45 winning seasons prior to the 2020 shortened season. Tech has been historically good at home, putting together a 1,144-508-5 clip in Lubbock.

#### **2020 SEASON REVIEW**

The Red Raiders started out 16-1, including a 2-0 road sweep at No. 9 Florida State, on their way to a No. 1 ranking for the first time since the 1997 season. Tadlock's crew looked built to not only get back to Omaha for the third straight year, but to finish the job.

As it does every year, Tech had to replace some key pieces in Josh Jung, Cameron Warren and Gabe Holt in the lineup as well as Saturday starter Caleb Kilian. But with six position starters returning and an impressive group of freshmen ready to step in, the offense didn't skip a beat. On the mound, Clayton Beeter went from closer to ace, Bryce Bonnin showed development, and the rest of the pitching staff proved to be a dynamic force early on.

Tech heads into 2021 looking to replace a key bat with the departure of senior Brian Klein, but much like 2020, returns a wealth of experience with eight position starters returning from last year and several more who have seen regular playing time in their careers.

On the mound, Micah Dallas and Mason Montgomery will look to anchor two of the starting roles early on. The bullpen is deep once again with several talented arms. Watch out for a freshman class that has earned comparisons from Tadlock to his 2016 group of freshmen that featured Davis Martin, Steven Gingery, Ryan Shetter and Ty Harpenau.

#### 2021 ROSTER BREAKDOWN

#### SENIORS

Two players are in their final years of eligibility in veteran relief pitcher Connor Queen and graduate transfer Patrick Monteverde, the Seton Hill transfer who receives the Opening Day start.

#### JUNIORS

There are nine members of the junior class with two years of eligibility remaining. All nine were members of the team last season, headlined by Big 12 Preseason Player of the Year Dylan Neuse. This will be the fourth year on campus for four of these juniors, including Braxton Fulford, Parker Kelly, Cody Masters, Ryan Sublette and Kurt Wilson.

#### SOPHOMORES

The sophomore class consists of 12 members, including eight returners and four transfers. This will be year three in the program for several mainstays such as Micah Dallas, Mason Montgomery, Dru Baker, Cole Stilwell and Max Marusak. Tech's top-ranked JUCO class features RHP Brandon Birdsell, LHP Brandon Petix, INF/OF Braydon Runion and RHP Chase Webster.

#### "FRESHMEN"

Call them what you want, but this group packs plenty of firepower. Cal Conley, Jace Jung, Nate Rombach and Dillon Carter all earned starting roles to open the 2020 season. Andrew Devine also showed dynamic stuff in a closing role.

#### FRESHMEN

Tech welcomes 14 first-year freshmen to the mix from a class that finished at No. 17 by D1Baseball. Tadlock and crew placed an emphasis on adding quality arms with 11 of the 14 additions coming on the mound.

179

51

3.5

.220

#### Texas Tech Notes

#### 2021 AWARDS / WATCH LISTS

#### Dylan Neuse

- · Big 12 Preseason Player of the Year
- Golden Spikes Award Preseason Watch List
- Preseason All-America Second Team (D1Baseball)
- Preseason All-America Second Team (NCBWA)
- Preseason All-America Third Team (CB Newspaper)
- Preseason All-Big 12 Team (OF)
- Bobby Bragan Collegiate Slugger Award Watch List

#### Nate Rombach

• Preseason All-Big 12 Team (DH)

#### Micah Dallas

- Preseason All-America Second Team (NCBWA)
- Preseason All-America Second Team (CB Newspaper)
- Preseason All-America Second Team (Perfect Game)
- Preseason All-Big 12 Team (P)

#### Cal Conley

- Preseason All-America First Team (NCBWA)
- Preseason All-America Third Team (CB Newspaper)

- Preseason All-Big 12 Team (INF)
- Bobby Bragan Collegiate Slugger Award Watch List

#### **OPENING WEEKEND ROTATION**

Tadlock will hand the ball off to grad transfer Patrick Monteverde for opening day against the Razorbacks. Monteverde comes to Tech from Seton Hill, a D-II school located in Greensburg, Penn. Monteverde is a 6-2 lefty that signed with Virginia Wesleyan out of high school. His velocity has improved during his collegiate career as he was one of the most highly touted prospects in the transfer portal, choosing Tech over Miami, Auburn, Indiana and 36 others.

Micah Dallas gets the nod on Sunday against Ole Miss. Dallas was the Friday night starter as a freshman in 2019 during Tech's Big 12 Championship season and run to Omaha. He began 2020 coming out of the bullpen and was sensational, posting a 0.57 ERA, 23 strikeouts and only one walk in 15.2 innings of relief.

Mason Montgomery will start the finale against Mississippi State. The 6-2 lefty was consistent in his midweek starts last season, going 3-1 with a 3.00 ERA. He spent time in the weekend rotation as a freshman in 2019. Improved his strikeout-to-walk ratio from 0.92 in 2019 to 2.86 in 2020.

#### MURRELL SEES OLD TEAM AGAIN

Texas Tech junior Easton Murrell will square off against his former team for the second time since transferring to Lubbock from Arkansas. He joined the Red Raiders prior to the 2019 season, when Tech made its latest run to the College World Series. Murrell got the start in the elimination game, and homered in the fifth to tie the score at 3-3 before the Red Raiders eventually went on to send the Hogs home with a 5-4 win. Murrell is one of three Razorbacks that have transferred to Tech in the last few years, along with RHP Bryce Bonnin and newcomer Jackson Cobb. The Red Raiders took Bonnin and turned him into a third round draft pick in the 2020 MLB Draft last summer.

#### TECH BASEBALL IN HIGH DEMAND

Red Raider fans have flocked to Dan Law Field at Rip Griffin Park over the last several seasons, creating an intense home-field advantage. COVID-19 safety protocols may limit the number of fans in attendance, but there's never been more hype surrounding the program, and The Law is sure to bring the energy once again in 2021.

Texas Tech sold out its season ticket allotment in 2020 for the sixth-straight season, a trend that is sure to continue in 2021 due to the limited ticket supply. Red Raider fans were top-10 in total attendance in both 2018 and 2019, including a single-season program record of 144,339 fans packing the stands in 2019.

#### STRONG SCHEDULE AWAITS

Tadlock has consistently put together one of the toughest schedules in the country, and this year will be no different.

- 51 games currently scheduled with 32 of those at home
- 9 NCAA Regional teams from 2019 (Ark., Ole Miss, Miss. St., UConn, UIC, TCU, Baylor, WVU, Oklahoma St.)
- 7 teams in the D1Baseball Preseason Poll (Ark., Ole Miss, Miss. St., Texas, TCU, WVU, Oklahoma St.)
- Two of college baseball's premier tournaments: College Baseball Showcase & Shriners' Classic
- Neutral-site midweek contest against Oklahoma at HODGETOWN in Amarillo

#### STARTING SHORTHANDED

Tadlock and company have formed a roster full of talent and as deep as anyone in the country. Few teams could overcome the loss of Austin Becker, Jacob Brustoski and Hunter Dobbins from its pitching staff, but that's exactly what Tech is built to do. Becker started on Sundays last year after transferring in from Vanderbilt, Dobbins impressed in his midweek starts and was a likely option to earn a weekend role. Meanwhile, Brustoski was perhaps the top left-hander in the bullpen early last season after coming in as a JUCO product.


#### **HEAD COACHES AT THEIR ALMA MATERS**

Tim Tadlock is one of just two coaches in the Big 12 and one of 10 in a "power-5" to currently lead his alma mater.

School **Head Coach** Texas Tech Tim Tadlock Oklahoma State Josh Holliday Florida State Mike Martin .lr Arkansas Dave Van Horn Stanford David Esquer Oregon State Mitch Canham Mike Gambino Boston College Miami Gino DiMare Minnesota John Anderson Will Bolt Nebraska



RED RAIDERS		REBELS
	OFFENSE	
16-3	Record	16-1
.319	Batting Average	
.527	Slugging Percentage	
.434	On-Base Percentage	416
9.3	Runs per Game	9.5
11.2	Hits per Game	9.8
54	Doubles	31
8 8	Triples	1
23	Home Runs	37
116	RBI	152
128	Walks	104
18	HBP	23
144	Strikeouts	163
33-38	_ Stolen Bases-Attempts	28-31
	PITCHING/DEFENSE	
3.36	ERA	2.92
169.0	Innings Pitched	151.0
0	Complete Games	0
0	Shutouts Thrown	3



Saves

Strikeouts .

Walks

Strikeout/Walk Ratio

\_Opponent BA

Fielding Percentage

222

68

3.2

.213

.977

RED RAIDERS		BULLDOGS
	OFFENSE	
16-3	Record	12-4
.319	Batting Average	
.527	_ Slugging Percentage	
.434	On-Base Percentage	
9.3	Runs per Game	5.3
11.2	Hits per Game	8.5
54	Doubles	26
8	Triples	2
23	Home Runs	11
116	RBI	77
128	Walks	70
18	HBP	11
144	Strikeouts	117
33-38	Stolen Bases-Attempts	11-18

	PITCHING/DEFENSE	
3.36	ERA	2.85
169.0	Innings Pitched	142.0
0	Complete Games	0
0	Shutouts Thrown	1
4	Saves	4
222	Strikeouts	180
68	Walks	61
3.2	Strikeout/Walk Ratio	3.0
.213	Opponent BA	
.977	Fielding Percentage	



	Numerical Roster						
NO.	NAME	POS.	нт	WT	B/T	CL/EXP	HOMETOWN/HIGH SCHOOL/PREVIOUS
1	Dillon Carter	OF.	6-0	210	L/R	Fr./1L	Flower Mound, Texas / Argyle HS
2	Jace Jung	INF	6-0	200	L/R	Fr./1L	San Antonio, Texas / MacArthur HS
3	Jackson Cobb	INF	5-11	170	L/R	Fr./HS	Texarkana, Texas / Pleasant Grove HS
4	Dru Baker	INF/OF	5-11	205	R/R	So./2L	Tomball, Texas / Memorial HS
5	Drew Woodcox	INF/OF	6-1	200	R/R	Fr./HS	Houston, Texas / Lamar HS
7	Cody Masters	OF	6-1	180	S/L	Jr./3L	Coppell, Texas / Coppell HS
8	Kurt Wilson	UTL/RHP	6-1	185	R/R	Jr./3L	Arlington, Texas / Martin HS
9	Dylan Neuse	OF	5-9	175	R/R	Jr./2L	Fort Worth, Texas / Fossil Ridge HS / McLennan CC
10	Mason Montgomery	LHP	6-2	195	L/L	So./2L	Leander, Texas / Leander HS
11	Andrew Devine	RHP	5-10	155	R/R	Fr./1L	Simi Valley, Calif. / Simi Valley HS
13	Cal Conley	INF	5-10	185	S/R	R-Fr./1L	Mount Carmel, Ohio / West Clermont HS
14	Braydon Runion	INF/OF	6-0	225	R/R	So./TR	Florence, Ky. / Cooper HS / Walters State CC
15	Parker Kelly	INF	6-3	205	R/R	Jr./3L	Wichita Falls, Texas / Rider HS
16	Hayde Key	RHP	5-10	185	L/R	Fr./HS	Missouri City, Texas / Ridge Point HS
18	Cole Stilwell	INF/C	6-1	205	R/R	So./2L	Rockwall, Texas / Heath HS
19	Easton Murrell	INF/OF	6-0	210	S/R	Jr./2L	Prosper, Texas / Prosper HS / Arkansas
20	Max Marusak	OF	6-0	185	R/R	So./2L	Amarillo, Texas / Amarillo HS
21	Nate Rombach	C/INF	6-4	225	R/R	Fr./1L	Mansfield, Texas / Legacy HS
25	Connor Queen	RHP	6-1	220	R/R	Sr./3L	Boerne, Texas / Boerne HS / Odessa College
26	Braxton Fulford	С	5-11	190	R/R	Jr./3L	Lubbock, Texas / Monterey HS
28	Chase Hampton	RHP	6-2	215	R/R	Fr./HS	Kilgore, Texas / Kilgore HS
29	Jamie Hitt	LHP	6-0	175	L/L	Fr./HS	Magnolia, Texas / Concordia Lutheran HS
30	Nick Gorby	LHP	6-1	250	R/L	Fr./HS	Port Saint Lucie, Fla. / Vero Beach HS
31	Austin Becker	RHP	6-5	190	R/R	So./1L	Sunbury, Ohio / Big Walnut HS / Vanderbilt
32	Levi Wells	RHP	6-0	175	R/R	Fr./HS	La Porte, Texas / La Porte HS
33	Jakob Brustoski	LHP	6-2	240	L/L	Jr./1L	Green, Ohio / Green HS / Sinclair CC
34	Micah Dallas	RHP	6-2	205	R/R	So./2L	Aubrey, Texas / Homeschool
35	Patrick Monteverde	LHP	6-2	190	L/L	R-Sr./TR	Pittsburgh, Pa. / Fox Chapel Area HS / Seton Hill
37	Matthew Luna	LHP	6-3	230	R/L	Fr./HS	San Antonio, Texas / East Central HS
38	Tyler Hamilton	RHP	6-1	200	R/R	Fr./1L	Dallas, Texas / Parish Episcopal HS
39	Chase Webster	RHP	6-4	250	R/R	So./TR	Gilbert, Ariz. / Mesquite HS / Chandler-Gilbert CC
40	Brendan Girton	RHP	6-1	230	R/R	Fr./HS	Gage, Okla. / Shattuck HS
41	Sam Hunt	OF	6-0	170	L/L	Fr./HS	Flower Mound, Texas / Marcus HS
42	Hunter Dobbins	RHP	6-2	185	R/R	So./2L	Bryan, Texas / Rudder HS
44	Brandon Beckel	RHP	6-3	205	R/R	Fr./HS	San Antonio, Texas / Antonian College Prep HS
45	Derek Bridges	LHP	6-1	205	L/L	Fr./SQ	Duncan, Okla. / Duncan HS
46	Riley Ramsey	RHP	6-4	205	R/R	Jr./1L V	Vills Point, Texas / Wills Point HS / Richland College
47	Eli Riechmann	LHP	5-11	180	L/L	So./1L	Houston, Texas / Memorial HS / Blinn College
48	Brandon Birdsell	RHP	6-2	225	R/R	So./TR	Willis, Texas / Willis HS / San Jacinto CC
49	Ryan Sublette	RHP	6-2	190	R/R	Jr./3L	Lemont, Ill. / Township HS
50	Leland Wilson	LHP	6-5	180	L/L	Fr./HS	Anchorage, Ak. / West HS
51	Brandon Petix	LHP	6-6	225	R/L	So./TR	Port Neches, Texas / Port Neches HS / Alvin CC
52	Josh Sanders	RHP	6-3	165	R/R	Fr./HS	Yukon, Okla. / Yukon HS
55	Brady LeJeune-DeAcutis	LHP	6-6	180	L/L	Fr./HS	Highlands Ranch, Colo. / ThunderRidge HS

#### COACHING STAFF

6	Tim Tadlock	Head Coach (Texas Tech, '91)	9th Season	
19	J-Bob Thomas	Assistant Coach (Abilene Christian '05)	9th Season	
50	Matt Gardner	Assistant Coach (Oklahoma State, '08)	8th Season	
12	Eric Gutierrez	Volunteer Assistant Coach (Texas Tech, '18)	3rd Season	
	Joe Hughes	Director of Operations (Oklahoma, '08)	9th Season	
	Ray Hayward	Special Assistant (Oklahoma, '83)	9th Season	
	Bryan Simpson	Athletic Trainer		
	Tory Stephens	Strength & Conditioning		
	Shishir Bhakta	Equipment Manager		
	Lyndee Kiesling	Director of Player Development/Support Service	S	

#### PRONUNCIATION GUIDE

Jace JUNG	Young
Dylan NEUSE	Noisy
Braydon RUNION	Onion with an $\ensuremath{R}$
Easton MURRELL	Merr-ELL
Max MARUSAK	MAR-shock
Nate ROMBACK	ROM-back
Hunter DOBBINS	DAH-binz
Eli RIECHMANN	REEK-man
Ryan SUBLETTE	SUB-let
LEJEUNE-DEACUTIS	DEE-acutis
	Dylan NEUSE Braydon RUNION Easton MURRELL Max MARUSAK Nate ROMBACK Hunter DOBBINS ELi RIECHMANN Ryan SUBLETTE

	Alphabetical Roster		
NO.	NAME	POS.	
4	Dru Baker	INF/OF	
44	Brandon Beckel	RHP	
31	Austin Becker	RHP	
48	Brandon Birdsell	RHP	
45	Derek Bridges	LHP	
33	Jakob Brustoski	LHP	
1	Dillon Carter	OF	
3	Jackson Cobb	INF	
13	Cal Conley	INF	
34	Micah Dallas	RHP	
11	Andrew Devine	RHP	
42	Hunter Dobbins	RHP	
26	Braxton Fulford	С	
40	Brendan Girton	RHP	
30	Nick Gorby	LHP	
38	Tyler Hamilton	RHP	
28	Chase Hampton	RHP	
29	Jamie Hitt	LHP	
41	Sam Hunt	OF	
2	Jace Jung	INF	
15	Parker Kelly	INF	
16	Hayde Key	RHP	
55	Brady LeJeune-DeAcutis	LHP	
37	Matthew Luna	LHP	
20	Max Marusak	OF	
7	Cody Masters	OF	
35	Patrick Monteverde	LHP	
10	Mason Montgomery	LHP	
19	Easton Murrell	INF/OF	
9	Dylan Neuse	INF/OF	
51	Brandon Petix	LHP	
25	Connor Queen	RHP	
46	Riley Ramsey	RHP	
47	Eli Riechmann	LHP	
21	Nate Rombach	C/INF	
14	Braydon Runion	INF/OF	
52	Josh Sanders	RHP	
18	Cole Stilwell	INF/C	
49	Ryan Sublette	RHP	
39	Chase Webster	RHP	
32	Levi Wells	RHP	
8	Kurt Wilson	UTL/RHP	
50	Leland Wilson	LHP	
5	Drew Woodcox	INF/OF	

#### EXPERIENCE BREAKDOWN

3 Letters (6)	Queen (Sr), Fulford (Jr), Masters (Jr),
	Wilson (Jr), Kelly (Jr), Sublette (Jr)
2 Letters (8)	Neuse (Jr), Murrell (Jr),
	Baker (So), Dallas (So), Dobbins (So),
M	arusak (So), Montgomery (So), Stilwell (So)
1 Letter (10)	Brustoski (Jr), Ramsey (Jr), Becker (So),
	Riechmann (So), Conley (R-Fr), Carter (Fr),
Devine	(Fr), Hamilton (Fr), Jung (Fr), Rombach (Fr),
Transfers (5)	Monteverde (R-Sr), Birdsell (So),
	Petix (So), Runion (So), Webster (So)
Squad (1)	Derek Bridges (Fr)
High School (14) _	Beckel, Cobb, Gorby, Girton, Hampton,
	Hitt, Hunt, Key, LeJeune-DeAcutis,
	Luna, Sanders, Wells, Wilson, Woodcox

#### CLASS BREAKDOWN

Seniors (2)	Monteverde (TR), Queen (3L)
Juniors (9)	Brustoski (1L), Fulford (3L), Kelly (3L),
	Masters (3L), Murrell (2L), Neuse (2L),
	Ramsey (1L), Sublette (3L), Wilson (3L)
Sophomores (12)	Baker (2L), Becker (1L), Dallas (2L),
Dobt	oins (2L), Marusak (2L), Montgomery (2L),
Ri	echmann (1L), Stilwell (2L), Birdsell (TR),
	Petix (TR), Runion (TR), Webster (TR)
Freshmen (21)	Bridges (HS), Carter (1L), Cobb (HS),
	_ Conley (1L), Devine (1L), Hamilton (1L),
Jung (1L	), Rombach (1L), Beckel (HS), Girton (HS),
Gorby	(2H) tout (2H) ttiH (2H) notomet (2H)

(attu\_baseball



#### **Ouick Facts** UNIVERSITY INFORMATION Texas Tech University School Location Lubbock, Texas Founded 1923 Enrollment \_40,322 Nickname Red Raiders School Colors\_ Scarlet & Black Affiliation NCAA Division I Conference Big 12 Chancellor . Dr. Tedd L. Mitchell Interim President Dr. Lawrence Schovanec \_Kirby Hocutt Director of Athletics . Faculty Representative Brian Shannon Athletic Department Phone \_ .(806) 742-3355 Ticket Office\_ (806) 742-8324 HISTORY First Year of Baseball . 1926, then 1954 All-Time Record (Years) 1,776-1,322-8 (71) All-Time Conference Record (Years) \_ 561-627-2 (51) All-Time Big 12 Record (Years) 318-281-2 (22) Against Ranked Opponents (since 1995) \_ . 225-256 SWC Tournament Record (Years) 9-9 (5) Big 12 Tournament Record (Years) \_ 22-38 (19) All-Time Extra-Innings Record \_ \_58-41-2 All-Time Home Record. \_1,144-504-5 All-Time Road Record \_\_ 494-701-3 All-Time Neutral Record . . 138-117 NCAA Tournament Record\_ 41-33 \_\_\_14 (1995-2002, 2004, 2014, 2016-19) NCAA Regionals\_ NCAA Super Regionals \_5 (2014, 2016, 2018-19) College World Series App.\_\_ \_4 (2014, 2016, 2018-19) 7 (1996, 1997, 1999, 2016-19) Hosted NCAA Regionals \_ \_ 7 (2 SWC, 5 Big 12) Conference Titles **COACHING STAFF** \_ Tim Tadlock (Texas Tech '92) Head Coach Career Record (Years)\_ 736-282 (19th Year) Record at TTU / years. 301-155 (9th Year) Asst. Coach/Recruiting Coordinator \_ J-Bob Thomas (9th Year) \_Matt Gardner (8th Year) Asst. Coach/Pitching Coach\_ Volunteer Asst. Coach. \_ Eric Gutierrez (3rd Year) Director of Operations. Joe Hughes (9th Year) Special Assistant \_Ray Hayward (9th Year) Athletic Trainer Bryan Simpson (8th Year) Dir. of Player Dev./Support Services \_\_\_\_ Lyndee Kiesling (5th Year) Equipment Manager. Shishir Bhakta (21st Year) Baseball Office Phone. (806) 834-4836 STADIUM INFORMATION

Home Field	Dan Law Field at Rip Griffin Park
Surface	FieldTurf
Capacity	4,432
Stadium Record (2012-Present)	209-64
Dimensions	
Fence Height	7'-6" / 2.29m
· ·	

#### TEAM INFORMATION

2020 Overall Record	14.2
2019 Big 12 Conference Record / Finish	
Home Record	11-0
Away Record	2-0
Neutral Record	3-2
Final Rankings	4th
2019 Postseason	College World Series Semifinalist
Letterwinners Returning/Lost	24/10
Position Starters Returning/Lost	8/1
Pitchers Returning/Lost	11/5
Starting Pitchers Returning/Lost	3/2
Newcomers/Redshirt Returners	20/1

#### **NOTABLE PLAYERS LOST**

No. Player	Pos.	Yr.	2020 Stats
29 Clayton Beeter!	RHP	R-So	2-1, 4 APP/4 GS, 2.14 ERA, 33 K, 4 BB
40 Bryce Bonnin @.	RHP	Jr	2-0, 4 APP/4 GS, 7.36 ERA, 27 K, 6 BB
5 Brian Klein %	2B	Sr	391, 10 2B, 1 HR, 13 RBI, 20 R
17 John McMillon ~.	RHP	Sr	1-0, 7 APP/0 GS, 3.86 ERA, 20 K, 8 BB

- Drafted/signed 66th overall in the Competitive Balance 'B' of the 2020 MLB Draft Los Angeles Dodgers
- Drafted/signed 84th overall in the Third Round of the 2020 MLB Draft Cincinatti Reds
- Undrafted/signed a free agent contract Washington Nationals Undrafted/signed a free agent contract Kansas City Royals

#### **Media Information**



TY PARKER Associate Director / Athletics Communications C: 806-928-8476 0: 806-834-2769 E: ty.a.parker@ttu.edu

The Texas Tech Athletics Communications office is here to serve the media throughout the 2021 Red Raider Baseball season. Media members in need of assistance can contact Ty Parker in the Athletics Communications office at 806-834-2769 or ty.a.parker@ttu.edu.

#### MEDIA CREDENTIALS

Media members covering the Texas Tech baseball program at Dan Law Field at Rip Griffin Park during the 2021 season must be issued a working credential from the Texas Tech Athletics Communications office. All requests for both media and photo credentials must be made either in writing or via e-mail at least a day in advance to Ty Parker. Due to health and safety measures in place by the Big 12 Conference, press box and camera well capacities will be reduced and media credentials may or may not be available on a week-by-week basis.

#### VIDEO HIGHLIGHTS/NEWS CONFERENCES

Video from news conferences and games will be available to the media via FTP. Broadcast quality video footage (game highlights, post-practice interviews, postgame interviews, etc) are available at www.ttumedia. com. Please contact the athletics communications office for login instructions.

#### **POSTGAME INTERVIEWS**

Texas Tech players and head coach Tim Tadlock will be available to the media following a brief cooling down period. Due to COVID-19 safety protocol, all Texas Tech Athletics postgame interviews are to be conducted virtually via Zoom throughout the 2020-21 academic year.

#### PRESS BOX SERVICES

A complete NCAA box score and pertinent game facts will be distributed to members of the working media following the conclusion of the game. Game notes, statistics, lineups, and rosters are provided prior to first pitch. Media credentials will be at a premium during the 2021 season due to seating limitations caused by COVID-19 social distancing protocols. Please contact Ty Parke regarding credential availability.

#### **FOLLOW THE RED RAIDERS**

Texas Tech fans can follow the Red Raiders all season on Twitter (@TTU\_Baseball) as well as Facebook, Instagram, and the official website of Texas Tech Athletics. www.TexasTech.com. New in 2021, all Red Raider home games not picked up by the Big 12 will be streamed on Big 12 Now on ESPN+.

#### **PRACTICES**

Please contact Ty Parker if you would like to attend practice. Practices normally begin around 2:30 p.m. and end around 5 p.m. during the week. All field-level areas are closed to the media during 2021 due to caution for COVID-19.

#### USE OF AUDIO/VIDEO

Any media entity collecting any sort of "video or audio materials" (film, traditional video or audio, digital video or audio, photos, etc.) from Texas Tech University Athletics game events or press conference/media events may use that material only for traditional television newscasts, Web-based or print coverage, or other electronic transmission as approved by the University in writing, with a limitation of up to three (3) minutes in length from any single event. Such media entity may not offer any live video, audio or other coverage of the event without the advance, written permission of Texas Tech University Athletics.

This policy includes all games, matches and events involving any of Texas Tech's athletic programs. It includes all media events -- press conferences, pre/post-practice interviews and pre/post-game interviews. An exception would be a one-on-one interview arranged through the Texas Tech Athletics Communications office with a Texas Tech, coach, athlete or administrator.



#### **PERSONAL**

Date of Birth\_\_\_\_\_\_\_December 21, 1968 (52 years old) Hometown/HS \_\_\_\_\_\_ Denton, TX/Denton High School, 1987

#### **FAMILY**

Wife \_\_\_\_\_ Kelly (Married 26 years - July 23, 1994)
Children \_\_\_\_ Chloe and Benjamin

#### EDUCATION:

Bachelor's \_\_\_\_\_ Texas Tech University (1992)
Master's \_\_\_\_\_ University of Texas at Tyler (1994)

#### **PLAYING CAREER**

1988-89 \_\_\_\_\_\_Hill College 1990-91 \_\_\_\_\_\_Texas Tech

USU 6-U--- A--S-t---t 6---t

#### **COLLEGE COACHING CAREER**

1993-96	Hill Lollege Assistant Loach
1997-2005	Grayson County College Head Coach
2006-2011	Oklahoma Assistant Coach
2012	Texas Tech Assoc. Head Coach
2013-Present	Texas Tech Head Coach

Collegiate Head Coaching Record \_\_\_\_\_ 736-282 (18th Season) Record at Texas Tech \_\_\_\_\_ 301-155 (9th Season)

#### AWARDS & HONORS

2018 National Coach of the Year 2014 National Coach of the Year 2016 Big 12 Coach of the Year

#### YEAR-BY-YEAR RECORDS

Year	Overall	Conf	Place	Big 12	NCAA	CWS
2013	26-30	9-15	8th	1-2	0-0	0-0
2014	45-21	14-10	4th	0-2	5-3	0-2
2015	31-24	13-11	T-3rd	1-2	0-0	0-0
2016	47-20	19-5	lst	1-2	6-4	1-2
2017	45-17	16-8	T-1st	1-2	2-2	0-0
2018	45-20	15-9	3rd	1-2	6-3	1-2
2019	46-20	16-8	lst	3-2	7-3	2-2
2020	16-3					
Total	301-155	102-66		8-14	26-15	4-8

#### Head Coach Tim Tadlock

The 2021 season is the ninth as head coach at Texas Tech for Tim Tadlock. During his tenure, Tadlock has built his alma mater into a national powerhouse, leading the Red Raiders to four College World Series in the last seven years and claiming three of the last four Big 12 Championships.

A two-time National Coach of the Year, Tadlock was named head coach of his alma mater on June 8, 2012, becoming the ninth head coach in program history. Tadlock will enter his 29th year in collegiate baseball in 2020. He owns a collegiate career record of 736-282 in 17 years as a head coach with nine seasons at Grayson County College (435-127) and eight at Texas Tech (301-155).

Under Tadlock, the Red Raiders have become a national contender. Tech is one of three schools in the nation to advance to the College World Series four times since 2014, including consecutive trips in 2018 and 2019 for the first time in school history. It is also one of three schools in the country to earn a national seed three times since 2016, and the only program to host an NCAA Regional four straight years dating back to 2016.

During Tadlock's eight seasons, the Red Raiders have recorded five 45+ win seasons and three Big 12 titles. Individually, Tech has earned 38 All-America honors, 27 Freshman All-America honors, a College Baseball Foundation National Pitcher of the Year and two Bobby Bragan Collegiate Slugger Awards. At the conference level, Tech has accumulated 51 All-Big 12 selections, three Big 12 Player of the Years, a Big 12 Pitcher of the Year, two Big 12 Freshman of the Years and a Big 12 Newcomer of the Year.

The Red Raiders have had 50 student-athletes selected in the MLB Draft under Tadlock, including a school-record 11 in 2018. Overall, Tadlock has coached 159 MLB Draft picks, including at least one draft pick during the last 25 seasons and has coached four first-round selections, 16 players taken in the top five rounds and 44 selections in the top-10 rounds of the draft during his coaching career. Tadlock's players have heard their names called a lot recently in the MLB Draft with 59 selections over the last nine years (2012-20). Eight years during his coaching career Tadlock has had at least nine players taken in the draft.

With the remarkable team success, Tech fans have packed Rip Griffin Park in Tadlock's eight seasons. In 2015, Texas Tech sold out its season ticket allotment for the first time ever following its first appearance in the CWS. The 2020 season marked the sixthstraight that season tickets have sold out prior to the start of the season, coming off a school-record 144,339 fans who filled Rip Griffin Park during the 2019 campaign. Tech has consistently ranked among the national leaders in attendance, finishing in the top 15 each year since 2015 while compiling a 137-38 home record in that span.

Tech opened 2020 with lofty expectations yet again, looking to defend its Big 12 title and make another run to Omaha. Tadlock's crew, who starting as high as No. 3 in the preseason polls for the third straight year, opened the season 16-3 and climbed to No. 1 in the polls at one point for the first time since 1997. The season, however, ended abruptly in March due to the COVID-19 pandemic.

The Red Raiders had a successful 2020 MLB Draft with right-handers Clayton Beeter and Bryce Bonnin both selected in the fiveround draft. Tech was one of two Big 12 schools with multiple players chosen and extended its streak to 30 consecutive years with a draft pick, the third longest streak in the country. Additionally, the 41 Red Raiders that have bene drafted since 2015 is the most in the Big 12 and in the state.

Tadlock returned to his alma mater for the 2012 season as the program's associate head coach and recruiting coordinator. During his one season in this role, the Red Raiders had a school-record nine MLB Draft picks, including first-round selection center fielder Barrett Barnes, who became the third highest draft pick in school history with the 45th overall pick.

After beginning his college coaching career as an assistant at Hill College (1993-96) for four seasons, Tadlock became the head coach at Grayson County Junior College, where he led the Vikings to back-to-back National Junior College Athletic Association World Series titles in 1999 and 2000. During his nine seasons at Grayson, Tadlock posted a 435-127 (.774) overall record while being named National Coach of the Year following both title runs (1999-2000).

After a prep career at Denton High School and two years at Hill College, Tadlock was a two-year starting shortstop for the Red Raiders while helping Texas Tech to its first-ever 40-win season as a senior in 1991 (42-18). In his two-year career at Tech, Tadlock played in 120 games, batted .289 (120-for-415) with 96 runs scored, 19 doubles, four triples, eight home runs, 68 RBI, 71 walks, 65 strikeouts and was 28-of-41 in stolen bases. Tadlock played for legendary coach Larry Hays while at Texas Tech.

Tadlock graduated with his bachelor's degree in physical education from Texas Tech in May 1992. He also earned a master's degree in education in August 1994 from the University of Texas at Tyler. Tadlock and his wife, Kelly, have two children, daughter, Chloe, and son, Benjamin. Tadlock is originally from Denton, Texas, and was born in 1968.

#### Tadlock vs. Opponents


Abilene Christian	7-0
Arizona	2-1
Arizona State	1-1
Arkansas	1-3
Arkansas-Pine Bluff	
Army	1-0
Baylor	_ 15-9
BYÚ	2-0
California	
Cal State Fullerton	1-5
Coastal Carolina	0-1
College of Charleston	
Columbia	1-0
Connecticut	
Dallas Baptist	6-4
Delaware	1-0
Duke	2-2
East Carolina	2-1
Fairfield	1-0
Florida	
Florida Atlantic	
Florida International	2-1
Florida State	4-1
Gonzaga	0-0
Grand Canyon	0-2
Houston	
Houston Baptist	2-0
Illinois-Chicago	0-0
Indiana	3-1
Kansas	_ 14-8

Kansas State	17-7
Kentucky	4-2
LSU	1-0
La Salle	2-1
Louisiana	1-0
Louisville	3-1
Lubbock Christian	0-1
Maine	4-0
Miami (Fla.)	2-1
Michigan	3-2
Milwaukee	3-1
Minnesota	0-0
Mississippi State	1-4
Nebraska	0-1
Nevada	0-1
New Mexico	13-7
New Mexico State	16-2
Northeastern	4-0
Northern Colorado	3-0
Northern Illinois	6-0
Ohio State	
Oklahoma	14-10
Oklahoma State	16-10
Ole Miss	1-1
Oral Roberts	
Oregon	2-1
Prairie View A&M	3-0
Rice	
Sacramento State	1-0
Sam Houston State	4-3

San Diego	1-0
San Diego State	7-1
San Francisco	4-0
South Alabama	4-0
South Florida	0-0
Southern	2-0
Stanford	
Stephen F. Austin	2-1
Stetson	1-1
TCU	11-14
Tennessee	0-1
Texas	
Texas A&M	0-1
Texas A&M - Corpus Christi	0-0
Texas Southern	2-0
Texas State	
Troy	
UCF	0-1
UConn	
UNLV	
UT Arlington	
UTRGV	
UTSA	
Utah Valley	
West Virginia	
Western Illinois	
Wichita State	6-0

BOLD - 2021 Opponents

#### Texas Tech Under Tadlock



#### **COLLEGE WORLD SERIES APPEARANCES**

- Texas Tech is one of three programs with four trips to Omaha in the last seven years.
- Texas Tech is the only school in the country that has hosted an NCAA Regional four consecutive years running.
- Texas Tech is one of three schools nationally to earn a national seed three times since 2016.

#### **BIG 12 TITLES**

- 1997, 1998 (Tournament), 2016, 2017, 2019
- In 2019, Texas Tech clinched the Big 12 regular-season title for the third time in four years.
- It is Tech Baseball's seventh conference championship, the fifth Big 12 Title and the fourth regular-season title.
- Three regular-season championships in four years is the best span in the Big 12 since 2009-11.

#### 45+ WIN SEASONS

- 2014 45-21, 14-10 First College World Series Appearance
- 2016 47-20, 19-5 Big 12 Championship, No. 5 National Seed, College World Series 2017 45-17, 16-8 Big 12 Championship, No. 5 National Seed

- 2018 | 45-20, 15-9 | No. 9 National Seed, College World Series 2019 | 46-20, 16-8 | Big 12 Championship, No. 9 National Seed, College World Series Semifinals

#### IN THE NATIONAL RANKINGS

- Texas Tech opens the season with its highest collection of preseason rankings in program history as a consensus top-four selection in the polls. The 2021 club narrowled edged out the 2018 squad, which was a consensus topfive selection in the preseason polls.
- The No. 3 rankings by three different polls match the highest preseason ranking in program history.
- This is the seventh straight year where the Red Raiders have started out ranked in a preseason poll.
- It is the fifth time under Tadlock and the fourth straight year Tech has been ranked in all six polls to open the year.
- This is the fourth straight year Tech has opened the season ranked in the top-5 of at least one preseason poll. Tech has been ranked in the top-10 of a poll a combined 50 weeks since 2017. Tech spent the last 11 weeks of
- 2017 as a top-10 team, all 18 weeks in 2018, 14 weeks in 2019 and all six weeks of 2020. The Red Raiders are coming off a year where it finished No. 4 in the final polls, matching the 2019 and 2016 squads
- for its highest final ranking in program history and capturing the program's fifth consecutive top-10 rank to end the year.
- In 2020, Tech earned a No. 1 ranking for the first time since April 14-28, 1997, when it appeared at the top of the Collegiate Baseball Newspaper poll for three weeks.

#### 2020 MLB DRAFT RESULTS

No	. Player	Pos.	Yr.	Draft Information
29	Clayton Beeter	RHP	R-So.	Drafted/signed - 66th overall in the Competitive Balance B - LA Dodgers
40	Bryce Bonnin	RHP	Jr.	Drafted/signed - 84th overall in the 3rd Round - Cincinatti Reds
17	John McMillon	RHP	Sr.	Undrafted/signed as a free agent - Kansas City Royals
5	Brian Klein	2B	Sr.	Undrafted/signed as a free agent - Washington Nationals

#### RED RAIDERS IN THE MLB DRAFT

- Under Tadlock, Texas Tech has had a whopping 50 Red Raiders selected in the MLB Draft since 2013. Tech's 41 draft picks over the last six years is the most in the Big 12 and in the state of Texas.
- Tech has had mutiple draft picks for 30-straight years, the third longest streak in the nation.
- Tadlock had a school-record 11 players drafted in the 2018 draft, followed by seven selections in 2019, including four picks in the Top 10 rounds for the second straight year.
- Tech has had 21 of its 50 total draft picks under Tadlock go in the first 10 rounds.
- Four Red Raiders have been drafted in a top-3 round in the last three drafts alone.

#### TADLOCK 17 AWAY FROM 2ND PLACE ON ALL-TIME SCHOOL WINS LIST

 $In \ 2016, Texas \ \overline{Tech} \ head \ coach \ Tim \ \overline{Tadlock} \ \overline{took} \ over \ the \ No. \ 3 \ spot \ in \ the \ all-time \ career \ wins \ records \ at \ Texas \ \overline{Tech},$ and he enters 2021 just 16 wins away from matching Kal Segrist for the No. 2 spot at 317 wins.

#### TEXAS TECH ALL-TIME CAREER WINS LEADERS

1. Larry Hays (1987-2012)	813
2. Kal Segrist (1968-83)	317
3. Tim Tadlock (2013-Present)	.301
4. Dan Spencer (2009-12)	115
5. Gary Ashby (1984-86)	85
6. Berl Huffman (1961-67)	80

ALL GAMES	
Overall	301-155 (.660)
Home	188-52
Away Neutral	81-67
BIG 12 CONFERENCE GAMES	32-36
Overall	102-66 (.591)
Home	56-28
Away	46-38
Series Opener (Game 1)	29-27
Middle Game (Game 2)	40-16
Series Finale (Game 3)	33-23
NON-CONFERENCE GAMES	
Overall	199-89 (.691)
Home	132-24
Away	35-29
Neutral	32-36
MIDWEEK GAMES	
Overall	69-33 (.676)
Home	43-10
Away	19-20
Neutral	7-3
BIG 12 CHAMPIONSHIP GAMES	
Overall	8-14
NCAA TOURNAMENT GAMES	2/ 1/ (/50)
Overall	26-14 (.650) 19-6
Home Away	2-1
Neutral	5-7
GAMES VS. RANKED OPPONENTS	J-7
Overall	76-63
vs. No. 1	2-1
vs. 2-10	29-26
vs. 11-35	51-37
GAMES VS. UNRANKED TEAMS	
Overall	220-88
BIG 12 TEAMS (includes non-conference/p	ostseason)
Overall	110-82
DAY GAMES	
DAY GAMES Overall	205-82
DAY GAMES Overall NIGHT GAMES	205-82
DAY GAMES Overall NIGHT GAMES Overall	
DAY GAMES Overall NIGHT GAMES Overall VS. LEFT-HANDED STARTER	205-82
DAY GAMES Overall NIGHT GAMES Overall VS. LEFT-HANDED STARTER Overall	205-82
DAY GAMES Overall NIGHT GAMES Overall VS. LEFT-HANDED STARTER Overall VS. RIGHT-HANDED STARTER	205-82 97-71 82-54
DAY GAMES Overall NIGHT GAMES Overall VS. LEFT-HANDED STARTER Overall VS. RIGHT-HANDED STARTER Overall	205-82
DAY GAMES Overall NIGHT GAMES Overall VS. LEFT-HANDED STARTER Overall VS. RIGHT-HANDED STARTER	205-82 97-71 82-54
DAY GAMES  Overall  NIGHT GAMES  Overall  VS. LEFT-HANDED STARTER  Overall  VS. RIGHT-HANDED STARTER  Overall  EXTRA INNINGS	205-82 97-71 82-54 222-100
DAY GAMES Overall NIGHT GAMES Overall VS. LEFT-HANDED STARTER Overall VS. RIGHT-HANDED STARTER Overall EXTRA INNINGS Overall	205-82 97-71 82-54 222-100
DAY GAMES Overall NIGHT GAMES Overall VS. LEFT-HANDED STARTER Overall VS. RIGHT-HANDED STARTER Overall EXTRA INNINGS Overall L-RUN GAMES	205-82 97-71 82-54 222-100
DAY GAMES Overall NIGHT GAMES Overall VS. LEFT-HANDED STARTER Overall VS. RIGHT-HANDED STARTER Overall EXTRA INNINGS Overall 1-RUN GAMES Overall	205-82 97-71 82-54 222-100
DAY GAMES Overall NIGHT GAMES Overall VS. LEFT-HANDED STARTER Overall VS. RIGHT-HANDED STARTER Overall EXTRA INNINGS Overall 1-RUN GAMES Overall 2-RUN GAMES	205-82 97-71 82-54 222-100 15-8 51-47
DAY GAMES Overall NIGHT GAMES Overall VS. LEFT-HANDED STARTER Overall VS. RIGHT-HANDED STARTER Overall EXTRA INNINGS Overall 1-RUN GAMES Overall 2-RUN GAMES Overall 5 + RUN GAMES Overall	205-82 97-71 82-54 222-100 15-8 51-47
DAY GAMES Overall NIGHT GAMES Overall VS. LEFT-HANDED STARTER Overall VS. RIGHT-HANDED STARTER Overall EXTRA INNINGS OVERALL 1-RUN GAMES OVERALL 2-RUN GAMES OVERALL 5 + RUN GAMES	205-82 97-71 82-54 222-100 15-8 51-47
DAY GAMES Overall NIGHT GAMES Overall VS. LEFT-HANDED STARTER Overall VS. RIGHT-HANDED STARTER Overall EXTRA INNINGS Overall 1-RUN GAMES Overall 2-RUN GAMES Overall 5 + RUN GAMES Overall SHUTOUTS Overall	205-82 97-71 82-54 222-100 15-8 51-47
DAY GAMES Overall NIGHT GAMES Overall VS. LEFT-HANDED STARTER Overall VS. RIGHT-HANDED STARTER Overall EXTRA INNINGS Overall 1-RUN GAMES Overall 2-RUN GAMES Overall 5 + RUN GAMES Overall SHUTOUTS Overall SHUTOUTS Overall	205-82 97-71 82-54 222-100 15-8 51-47 32-23 137-42 34-19
DAY GAMES Overall NIGHT GAMES Overall VS. LEFT-HANDED STARTER Overall VS. RIGHT-HANDED STARTER Overall EXTRA INNINGS Overall 1-RUN GAMES Overall 2-RUN GAMES Overall 5 + RUN GAMES Overall SHUTOUTS Overall SHUTOUTS Overall SCORING FIRST Scores First/Opponent Scores First	205-82 97-71 82-54 222-100 15-8 51-47 32-23 137-42
DAY GAMES Overall NIGHT GAMES Overall VS. LEFT-HANDED STARTER Overall VS. RIGHT-HANDED STARTER Overall EXTRA INNINGS Overall 1-RUN GAMES Overall 2-RUN GAMES Overall 5 + RUN GAMES Overall SCHUN GAMES Overall SCHUN GAMES OVERALL SCHUN GAMES OVERALL SCHUN GAMES OVERALL SCORING FIRST SCORING FIRST SCORES FIRST/Opponent Scores First AFTER 6 INNINGS	205-82 97-71 82-54 222-100 15-8 51-47 32-23 137-42 34-19 188-58/112-95
DAY GAMES Overall NIGHT GAMES Overall VS. LEFT-HANDED STARTER Overall VS. RIGHT-HANDED STARTER Overall EXTRA INNINGS Overall 1-RUN GAMES Overall 2-RUN GAMES Overall 5 + RUN GAMES Overall SCORING FIRST Scores First/Opponent Scores First AFTER 6 INNINGS Leading/Trailing/Tied	205-82 97-71 82-54 222-100 15-8 51-47 32-23 137-42 34-19 188-58/112-95
DAY GAMES Overall NIGHT GAMES Overall VS. LEFT-HANDED STARTER Overall VS. RIGHT-HANDED STARTER Overall EXTRA INNINGS Overall 1-RUN GAMES Overall 2-RUN GAMES Overall 5 + RUN GAMES Overall SHUTOUTS Overall SCORING FIRST Scores First/Opponent Scores First AFTER 6 INNINGS Leading/Traiting/Tied AFTER 7 INNINGS	205-82 97-71 82-54 222-100 15-8 51-47 32-23 137-42 34-19 188-58/112-95 248-23/25-116/27-14
DAY GAMES Overall NIGHT GAMES Overall VS. LEFT-HANDED STARTER Overall VS. RIGHT-HANDED STARTER Overall EXTRA INNINGS Overall 1-RUN GAMES Overall 2-RUN GAMES Overall 5 + RUN GAMES Overall SHUTOUTS Overall SCORING FIRST Scores First/Opponent Scores First AFTER 6 INNINGS Leading/Trailing/Tied AFTER 7 INNINGS Leading/Trailing/Tied	205-82 97-71 82-54 222-100 15-8 51-47 32-23 137-42 34-19 188-58/112-95 248-23/25-116/27-14
DAY GAMES Overall NIGHT GAMES Overall VS. LEFT-HANDED STARTER Overall VS. RIGHT-HANDED STARTER Overall EXTRA INNINGS Overall 1-RUN GAMES Overall 2-RUN GAMES Overall 5 + RUN GAMES Overall SHUTOUTS Overall SCORING FIRST Scores First/Opponent Scores First AFTER 6 INNINGS Leading/Trailing/Tied AFTER 7 INNINGS Leading/Trailing/Tied AFTER 8 INNINGS	205-82 97-71 82-54 222-100 15-8 51-47 32-23 137-42 34-19 188-58/112-95 248-23/25-116/27-14 259-14/15-122/20-15
DAY GAMES Overall NIGHT GAMES Overall VS. LEFT-HANDED STARTER Overall VS. RIGHT-HANDED STARTER Overall EXTRA INNINGS Overall 1-RUN GAMES Overall 2-RUN GAMES Overall 5 + RUN GAMES Overall SHUTOUTS Overall SCORING FIRST Scores First/Opponent Scores First AFTER 6 INNINGS Leading/Trailing/Tied AFTER 7 INNINGS Leading/Trailing/Tied AFTER 8 INNINGS Leading/Trailing/Tied AFTER 8 INNINGS Leading/Trailing/Tied	205-82 97-71 82-54 222-100 15-8 51-47 32-23 137-42 34-19 188-58/112-95 248-23/25-116/27-14 259-14/15-122/20-15
DAY GAMES Overall NIGHT GAMES Overall VS. LEFT-HANDED STARTER Overall VS. RIGHT-HANDED STARTER Overall EXTRA INNINGS Overall 1-RUN GAMES Overall 2-RUN GAMES Overall 5+RUN GAMES Overall SHUTOUTS Overall SHUTOUTS Overall SCORING FIRST Scores First/Opponent Scores First AFTER 6 INNINGS Leading/Trailing/Tied AFTER 7 INNINGS Leading/Trailing/Tied AFTER 8 INNINGS Leading/Trailing/Tied AFTER 8 INNINGS Leading/Trailing/Tied COME-FROM-BEHIND VICTORIES	205-82 97-71 82-54 222-100 15-8 51-47 32-23 137-42 34-19 188-58/112-95 248-23/25-116/27-14 259-14/15-122/20-15
DAY GAMES Overall NIGHT GAMES Overall VS. LEFT-HANDED STARTER Overall VS. RIGHT-HANDED STARTER Overall EXTRA INNINGS Overall 1-RUN GAMES Overall 2-RUN GAMES Overall 5 + RUN GAMES Overall SHUTOUTS Overall SCORING FIRST Scores First/Opponent Scores First AFTER 6 INNINGS Leading/Trailing/Tied AFTER 7 INNINGS Leading/Trailing/Tied AFTER 8 INNINGS Leading/Trailing/Tied COME-FROM-BEHIND VICTORIES Overall	205-82 97-71 82-54 222-100 15-8 51-47 32-23 137-42 34-19 188-58/112-95 248-23/25-116/27-14 259-14/15-122/20-15 265-8/11-125/16-15
DAY GAMES Overall NIGHT GAMES Overall VS. LEFT-HANDED STARTER Overall VS. RIGHT-HANDED STARTER Overall EXTRA INNINGS Overall 1-RUN GAMES Overall 2-RUN GAMES Overall 5 + RUN GAMES Overall SHUTOUTS Overall SHUTOUTS Overall SCORING FIRST Scores First/Opponent Scores First AFTER 6 INNINGS Leading/Trailing/Tied AFTER 8 INNINGS Leading/Trailing/Tied COME-FROM-BEHIND VICTORIES Overall BY MONTH	205-82 97-71 82-54 222-100 15-8 51-47 32-23 137-42 34-19 188-58/112-95 248-23/25-116/27-14 259-14/15-122/20-15 265-8/11-125/16-15
DAY GAMES Overall NIGHT GAMES Overall VS. LEFT-HANDED STARTER Overall VS. RIGHT-HANDED STARTER Overall EXTRA INNINGS Overall 1-RUN GAMES Overall 2-RUN GAMES Overall 5 + RUN GAMES Overall SHUTOUTS Overall SCORING FIRST Scores First/Opponent Scores First AFTER 6 INNINGS Leading/Trailing/Tied AFTER 7 INNINGS Leading/Trailing/Tied AFTER 8 INNINGS Leading/Trailing/Tied COME-FROM-BEHIND VICTORIES Overall	205-82 97-71 82-54 222-100 15-8 51-47 32-23 137-42 34-19 188-58/112-95 248-23/25-116/27-14 259-14/15-122/20-15 265-8/11-125/16-15
DAY GAMES Overall NIGHT GAMES Overall VS. LEFT-HANDED STARTER Overall VS. RIGHT-HANDED STARTER Overall EXTRA INNINGS Overall 1-RUN GAMES Overall 2-RUN GAMES Overall 5 + RUN GAMES Overall SCORING FIRST Scores First/Opponent Scores First AFTER 6 INNINGS Leading/Trailing/Tied AFTER 7 INNINGS Leading/Trailing/Tied AFTER 8 INNINGS Leading/Trailing/Tied COME-FROM-BEHIND VICTORIES Overall BY MONTH February	205-82 97-71 82-54 222-100 15-8 51-47 32-23 137-42 34-19 188-58/112-95 248-23/25-116/27-14 259-14/15-122/20-15 99 64-12
DAY GAMES Overall NIGHT GAMES Overall VS. LEFT-HANDED STARTER Overall VS. RIGHT-HANDED STARTER Overall EXTRA INNINGS Overall 1-RUN GAMES Overall 2-RUN GAMES Overall 5 + RUN GAMES Overall SCORING FIRST Scores First/Opponent Scores First AFTER 6 INNINGS Leading/Trailing/Tied AFTER 7 INNINGS Leading/Trailing/Tied AFTER 8 INNINGS Leading/Trailing/Tied COME-FROM-BEHIND VICTORIES Overall BY MONTH February March	205-82 97-71 82-54 222-100 15-8 51-47 32-23 137-42 34-19 188-58/112-95 248-23/25-116/27-14 259-14/15-122/20-15 99 64-12 93-51
DAY GAMES Overall NIGHT GAMES Overall VS. LEFT-HANDED STARTER Overall VS. RIGHT-HANDED STARTER Overall EXTRA INNINGS Overall 1-RUN GAMES Overall 2-RUN GAMES Overall 5 + RUN GAMES Overall SHUTOUTS Overall SCORING FIRST Scores First/Opponent Scores First AFTER 6 INNINGS Leading/Trailing/Tied AFTER 7 INNINGS Leading/Trailing/Tied AFTER 8 INNINGS Leading/Trailing/Tied COME-FROM-BEHIND VICTORIES Overall BY MONTH February March April	205-82 97-71 82-54 222-100 15-8 51-47 32-23 137-42 34-19 188-58/112-95 248-23/25-116/27-14 259-14/15-122/20-15 265-8/11-125/16-15 99 64-12 93-51 76-48

## 2021 TEXAS TECH BASEBALL

Alt Opponents  At Rip Griffin Park  11-0  On the road  At Rip Griffin Park  11-0  On the road  At neutral sites  3-3  0-0  Big 12 Opponents  0-0  Non-Conference  15-3  O-0  Night Games  13-0  Top 25 Teams  3-2  Top 25 Teams  3-2  Top 10 Teams  2-2  O-0  Top-5 Teams  0-0  April  0-0  March  6-2  April  0-0  Mary  0-0  June  0-0  Monday  0-0  June  0-0  Monday  0-0  Tuesday  2-1  Wednesday  2-1  Thursday  10-0  Saturday  3-1  Saturday  5-0  Sunday  4-0  O-0  Sunday  4-0  Sunday  4-0  Sunday  4-0  Saturday  5-0  Sunday  4-0  Saturday  5-0  Sunday  4-0  Saturday  5-0  Sunday  4-0  Saturday  5-0  Soring 3-5 runs  Scoring 0-2 runs  Scoring 3-5 runs  Scoring 10+ runs  Depponent 0-2 runs  Opponent 0-2 runs  Opponent 0-2 runs  Opponent 10-5 runs  Copponent 1-5 runs  Copponent 1-5 runs  Copponent 1-7 runs  Coppon	2020 Texas Tech F		
At Rip Griffin Park	AU 0	ALL	BIG 12
On the road         2-0         0-0           At neutral sites         3-3         0-0           Big 12 Opponents         0-0         0-0           Non-Conference         15-3         0-0           Day Games         13-0         0-0           Night Games         3-3         0-0           Top-10 Teams         2-2         0-0           Top-5 Teams         0-0         0-0           February         10-1         0-0           March         6-2         0-0           April         0-0         0-0           May         0-0         0-0           June         0-0         0-0           Monday         0-0         0-0           Monday         0-0         0-0           Thursday         2-1         0-0           Wednesday         2-1         0-0           Thursday         2-1         0-0           Friday         3-1         0-0           Saturday         3-0         0-0           Sunday         4-0         0-0           Friday         3-1         0-0           Saturday         5-0         0-0           Sunday<			
At neutral sites Big 12 Opponents O-0 Doy Gomes 13-0 Day Games 13-0 Night Games 3-3 O-0 Night Games 3-3 O-0 Night Games 3-3 O-0 Top 25 Teams 3-2 Top-10 Teams 2-2 Top-5 Teams O-0 O-0 February 10-1 March 6-2 Opril O-0 Mary O-0 Opo May O-0 June O-0 O-0 Monday O-0 Tuesday 2-1 Wednesday 2-1 Thursday O-0 Saturday Sunday O-0 O-0 Sunday O-0 Sunday O-0 Sunday O-0 Sunday O-0 Sunday O-0 Sunday O-0 O-0 Sunday O-0 O-0 Sunday O-0	•		
Big 12 Opponents         0-0         0-0           Non-Conference         15-3         0-0           Day Games         13-0         0-0           Night Games         3-3         0-0           Top 25 Teams         3-2         0-0           Top-10 Teams         2-2         0-0           Top-15 Teams         0-0         0-0           March         6-2         0-0           April         0-0         0-0           March         6-2         0-0           April         0-0         0-0           Mune         0-0         0-0           Mune         0-0         0-0           Mune         0-0         0-0           Mune         0-0         0-0           Munday         0-0         0-0           Friday         3-1         0-0           Saturday         2-1         0-0           Wednesday         2-1         0-0           Friday         3-1         0-0           Saturday         3-0         0-0           Sunday         4-0         0-0           Vs Left-handed Starter         6-1         0-0           vs Right-ha			
Non-Conference         15-3         0-0           Day Games         13-0         0-0           Night Games         3-3         0-0           Top 25 Teams         3-2         0-0           Top-10 Teams         2-2         0-0           Top-5 Teams         0-0         0-0           February         10-1         0-0           March         6-2         0-0           April         0-0         0-0           May         0-0         0-0           June         0-0         0-0           Monday         0-0         0-0           Tuesday         2-1         0-0           Wednesday         2-1         0-0           Friday         3-1         0-0           Saturday         0-0         0-0           Sturday         5-0         0-0           Sunday         4-0         0-0           vs Eift-handed Starter         6-1         0-0           vs Right-handed Starter         6-1         0-0           vs Right-handed Starter         10-2         0-0           vs Right-handed Starter         10-2         0-0           vs Right-handed Starter         10-2<			
Day Games         13-0         0-0           Night Games         3-3         0-0           Top 25 Teams         3-2         0-0           Top-5 Teams         2-2         0-0           Top-5 Teams         0-0         0-0           February         10-1         0-0           March         6-2         0-0           April         0-0         0-0           May         0-0         0-0           June         0-0         0-0           Monday         0-0         0-0           June         0-0         0-0           Monday         0-0         0-0           June         0-0         0-0           Monday         0-0         0-0           Mednesday         2-1         0-0           Wednesday         2-1         0-0           Friday         3-1         0-0           Saturday         5-0         0-0           Sunday         4-0         0-0           Vs Left-handed Starter         6-1         0-0           vs Right-handed Starter         10-2         0-0           vs Right-handed Starter         10-2         0-0	9		
Night Games         3-3         0-0           Top 25 Teams         3-2         0-0           Top-10 Teams         2-2         0-0           Top-5 Teams         0-0         0-0           March         6-2         0-0           April         0-0         0-0           May         0-0         0-0           June         0-0         0-0           June         0-0         0-0           Monday         0-0         0-0           June         0-0         0-0           Monday         0-0         0-0           Mednesday         2-1         0-0           Mednesday         2-1         0-0           Friday         3-1         0-0           Saturday         5-0         0-0           Sturday         5-0			
Top 25 Teams	,		
Top-10 Teams         2-2         0-0           Top-5 Teams         0-0         0-0           February         10-1         0-0           March         6-2         0-0           April         0-0         0-0           May         0-0         0-0           June         0-0         0-0           Monday         0-0         0-0           Tuesday         2-1         0-0           Wednesday         2-1         0-0           Friday         3-1         0-0           Saturday         5-0         0-0           Sunday         4-0         0-0           vs Left-handed Starter         6-1         0-0           vs Right-handed Starter         10-2         0-0           ps Rugard         0-0         0-0			
Top-5 Teams         0-0         0-0           February         10-1         0-0           March         6-2         0-0           April         0-0         0-0           May         0-0         0-0           June         0-0         0-0           Monday         0-0         0-0           Tousday         2-1         0-0           Wednesday         2-1         0-0           Triday         3-1         0-0           Saturday         5-0         0-0           Stunday         4-0         0-0           vs Left-handed Starter         6-1         0-0           vs Right-handed Starter         10-2         0-0           vs Right-handed Starter         10-2         0-0           vs Right-handed Starter         10-2         0-0           1-Run games         4-1         0-0           2-Run games         10-0         0-0           5-Run games         12-0         0-0           5-Run games         12-0         0-0           5-Run games         12-0         0-0           Scoring 0-2 runs         0-0         0-0           Scoring 0-2 runs         0-	Top 25 Teams		
February 10-1 0-0 March 6-2 0-0 April 0-0 0-0 May 0-0 0-0 June 0-0 0-0 June 0-0 0-0  Monday 0-0 0-0 Tuesday 2-1 0-0 Wednesday 2-1 0-0 Thursday 0-0 0-0 Friday 3-1 0-0 Saturday 5-0 0-0 Sunday 4-0 0-0 Sunday 4-0 0-0 Sunday 4-0 0-0  Ves Left-handed Starter 6-1 0-0 Ves Right-handed Starter 10-2 0-0 1-Run games 4-1 0-0 2-Run games 0-0 0-0 5+Run games 12-0 0-0 Stria innings 3-0 0-0 Stria innings 3-0 0-0 Scoring 0-2 runs 0-2 Scoring 3-5 runs 3-1 0-0 Scoring 6-9 runs 5-0 0-0 Scoring 6-9 runs 5-0 0-0 Sponent 0-2 runs 7-0 0-0 Opponent 0-2 runs 7-0 0-0 Opponent 0-2 runs 7-0 0-0 Opponent 0-2 runs 7-1 0-0 Opponent 0-5 runs 1-2 0-0 Opponent 0-7 runs 1-2 0-0 Opponent 0-7 runs 1-2 0-0 Opponent 10+ runs 1-0 0-0 Trailing after the 6th 1-0 Trailing after the 6th 1-0 Trailing after the 6th 1-0 Trailing after the 8th 1-0 Trailing after the 8th 1-0 Trailing after the 8th 1-0 Ueading after the 8th 1-0 Ueading after the 8th 1-0 Trailing after the 8th 1-0 Ueading after the 9th 1-0 Ueading after 1-0 Uead	•		
March         6-2         0-0           April         0-0         0-0           May         0-0         0-0           June         0-0         0-0           June         0-0         0-0           June         0-0         0-0           June         0-0         0-0           Monday         0-0         0-0           Wednesday         2-1         0-0           Thursday         0-0         0-0           Friday         3-1         0-0           Saturday         5-0         0-0           Saturday         5-0         0-0           Sunday         4-0         0-0           vs Eift-handed Starter         10-2         0-0           vs Right-handed Starter         10-2         0-0           vs Right-handed Starter         10-2         0-0           vs Right-handed Starter         10-2         0-0           1-Run games         4-1         1-0           2-Run games         10-0         0-0           5-Run games         12-0         0-0           5-Run games         12-0         0-0           5-Scoring 3-5 runs         3-1         0-0 <td>10p-5 leams</td> <td>U-U</td> <td>U-U</td>	10p-5 leams	U-U	U-U
April 0-0 0-0 May 0-0 0-0 June 0-0 0-0 June 0-0 0-0 0-0 0-0 June 0-0 0-0 0-0 0-0 June 0-0 0-0 0-0 0-0 0-0 June 0-0 0-0 0-0 0-0 0-0 June 0-0 0-0 0-0 June 0-0 0-0 0-0 June 0-0 June 0-0 0-0 June 0	February	10-1	0-0
May         0-0         0-0           June         0-0         0-0           June         0-0         0-0           June         0-0         0-0           Tuesday         2-1         0-0           Wednesday         2-1         0-0           Friday         3-1         0-0           Saturday         5-0         0-0           Sunday         4-0         0-0           vs Left-handed Starter         10-2         0-0           1-Run games         4-1         0-0           2-Run games         0-0         0-0           5-Run games         12-0         0-0           5-Coring 0-2 runs         0-0         0-0	March	6-2	0-0
Monday	April		0-0
Monday	May	0-0	0-0
Tuesday 2-1 0-0 Wednesday 2-1 0-0 Thursday 0-0 0-0 Friday 3-1 0-0 Saturday 5-0 0-0 Sunday 4-0 0-0 Sunday 4-0 0-0 Sunday 4-0 0-0  vs Left-handed Starter 6-1 0-0 vs Right-handed Starter 10-2 0-0 1-Run games 4-1 0-0 2-Run games 12-0 0-0 5+Run games 12-0 0-0 5+Run games 12-0 0-0 Extra innings 3-0 0-0 Scoring 0-2 runs 0-2 0-0 Scoring 3-5 runs 3-1 0-0 Scoring 3-5 runs 3-1 0-0 Scoring 6-9 runs 8-0 0-0 Opponent 0-2 runs 7-0 0-0 Opponent 0-2 runs 7-0 0-0 Opponent 6-9 runs 1-2 0-0 Opponent 6-9 runs 1-2 0-0 Opponent 6-9 runs 1-2 0-0 Opponent 10+ runs 1-0 0-0 Scored in 1st inning 10-0 0-0 Opponent scores first 6-2 0-0 Leading after the 6th 11-0 0-0 Trailing after the 6th 11-0 0-0 Trailing after the 6th 12-0 0-0 Trailing after the 8th 11-0 0-0 Trailing after the 8th 11	June	0-0	0-0
Tuesday	Monday	0-0	0-0
Wednesday         2-1         0-0           Thursday         0-0         0-0           Friday         3-1         0-0           Saturday         5-0         0-0           Sunday         4-0         0-0           vs Left-handed Starter         10-2         0-0           1-Run games         4-1         0-0           2-Run games         0-0         0-0           5-Run games         12-0         0-0           5-Coring 3-5 runs         3-1         0-0           5coring 3-5 runs         3-1         0-0           5coring 10+ runs	Tuesday		
Thursday	•		
Friday 3-1 0-0 Saturday 5-0 0-0 Sunday 5-0 0-0 Sunday 5-0 0-0 O-0 Sunday 5-0 0-0 O-0 Sunday 5-0 0-0 O-0 Sunday 5-0 0-0 O-0 O-0 Sight-handed Starter 10-2 0-0 1-Run games 4-1 0-0 2-Run games 0-0 0-0 5+Run games 12-0 0-0 Extra innings 3-0 0-0 Starta innings 3-0 0-0 Starta innings 3-0 0-0 Starta innings 3-0 0-0 Scoring 0-2 runs 0-2 0-0 Scoring 3-5 runs 3-1 0-0 Scoring 6-9 runs 5-0 0-0 Scoring 10+ runs 8-0 0-0 0-0 O-0 Scoring 10+ runs 8-0 0-0 0-0 O-0 O-0 O-0 Scoring 10+ runs 1-2 0-0 O-0 O-0 O-0 O-0 O-0 O-0 O-0 O-0 O-0	,		
Saturday       5-0       0-0         Sunday       4-0       0-0         vs Left-handed Starter       10-2       0-0         1-Run games       4-1       0-0         2-Run games       0-0       0-0         5+Run games       12-0       0-0         5+Run games       12-0       0-0         5+Run games       12-0       0-0         5-Run games       12-0       0-0         Scoring 0-2 runs       3-0       0-0         Scoring 3-5 runs       3-1       0-0         Scoring 6-9 runs       5-0       0-0         Scoring 10+ runs       8-0       0-0         Opponent 0-2 runs       7-1       0-0         Opponent 3-5 runs       7-1       0-0         Opponent 6-9 runs       1-2       0-0         Opponent 6-9 runs       1-2       0-0         Opponent 6-9 runs       1-2       0-0         Opponent 10+ runs       1-0       0-0         Scored in 1st inning       10-0       0-0         Scored in 1st inning       10-1       0-0         Scores first       10-1       0-0         Leading after the 6th       11-0       0-0      <	•		
Sunday       4-0       0-0         vs Left-handed Starter       6-1       0-0         vs Right-handed Starter       10-2       0-0         1-Run games       4-1       0-0         2-Run games       0-0       0-0         5+Run games       12-0       0-0         5+Run games       12-0       0-0         5+Run games       12-0       0-0         5tra innings       3-0       0-0         Scoring 0-2 runs       0-0       0-0         Scoring 3-5 runs       3-1       0-0         Scoring 10+ runs       8-0       0-0         Opponent 0-2 runs       7-0       0-0         Opponent 3-5 runs       7-1       0-0         Opponent 4-9 runs       1-2       0-0         Opponent 4-9 runs       1-2       0-0         Opponent 4-9 runs       1-2       0-0         Opponent 6-9 runs       1-2       0-0         Opponent 10+ runs       1-0       0-0         Scored in 1st inning       10-0       0-0         Scores first       10-1       0-0         Doponent scores first       6-2       0-0         Leading after the 6th       11-0       0-0	•		
vs Right-handed Starter         10-2         0-0           1-Run games         4-1         0-0           2-Run games         0-0         0-0           5+Run games         12-0         0-0           5+Run games         12-0         0-0           Extra innings         3-0         0-0           Shutouts         0-0         0-0           Scoring 0-2 runs         0-2         0-0           Scoring 3-5 runs         3-1         0-0           Scoring 6-9 runs         5-0         0-0           Scoring 10+ runs         8-0         0-0           Opponent 0-2 runs         7-0         0-0           Opponent 3-5 runs         7-1         0-0           Opponent 4-9 runs         1-2         0-0           Opponent 6-9 runs         1-2         0-0           Opponent 10+ runs         1-2         0-0           Opponent 10+ runs         1-0         0-0           Scored in 1st inning         10-0         0-0           Opponent scored first         6-2         0-0           Leading after the 6th         11-0         0-0           Trailing after the 6th         11-0         0-0           Trailing after the 7	Sunday	4-0	0-0
vs Right-handed Starter         10-2         0-0           1-Run games         4-1         0-0           2-Run games         0-0         0-0           5+Run games         12-0         0-0           5+Run games         12-0         0-0           Extra innings         3-0         0-0           Shutouts         0-0         0-0           Scoring 0-2 runs         0-2         0-0           Scoring 3-5 runs         3-1         0-0           Scoring 6-9 runs         5-0         0-0           Scoring 10+ runs         8-0         0-0           Opponent 0-2 runs         7-0         0-0           Opponent 3-5 runs         7-1         0-0           Opponent 4-9 runs         1-2         0-0           Opponent 6-9 runs         1-2         0-0           Opponent 10+ runs         1-2         0-0           Opponent 10+ runs         1-0         0-0           Scored in 1st inning         10-0         0-0           Opponent scored first         6-2         0-0           Leading after the 6th         11-0         0-0           Trailing after the 6th         11-0         0-0           Trailing after the 7	vs Laft-handad Startor	<b>6</b> -1	0-0
1-Run games			
2-Run games	-		
5+Run games       12-0       0-0         Extra innings       3-0       0-0         Shutouts       0-0       0-0         Scoring 0-2 runs       0-0       0-0         Scoring 3-5 runs       3-1       0-0         Scoring 10+ runs       8-0       0-0         Opponent 0-2 runs       7-0       0-0         Opponent 3-5 runs       7-1       0-0         Opponent 4-9 runs       1-2       0-0         Opponent 10+ runs       1-0       0-0         Scored in 1st inning       10-0       0-0         Opponent scores first       6-1       0-0         Scores first       10-1       0-0         Opponent scores first       6-2       0-0         Leading after the 6th       11-0       0-0         Trailing after the 6th       2-1       0-0         Trailing after the 6th       2-1       0-0         Trailing after the 7th       2-3       0-0         Trailing after the 7th       2-3       0-0         Trailing after the 8th       11-0       0-0         Trailing after the 8th       11-0       0-0         Hit 0 home runs       5-3       0-0         Hit 1 home ru	•		
Extra innings 3-0 0-0 Shutouts 0-0 0-0 0-0 0-0 O-0 O-0 O-0 O-0 O-0 O-0	•		
Shutouts         0-0         0-0           Scoring 0-2 runs         0-2         0-0           Scoring 3-5 runs         3-1         0-0           Scoring 10+ runs         8-0         0-0           Opponent 0-2 runs         7-0         0-0           Opponent 3-5 runs         7-1         0-0           Opponent 6-9 runs         1-2         0-0           Opponent 10+ runs         1-0         0-0           Scored in 1st inning         10-0         0-0           Opp. scored in 1st inning         6-1         0-0           Scores first         10-1         0-0           Opponent scores first         6-2         0-0           Leading after the 6th         11-0         0-0           Trailing after the 6th         3-2         0-0           Tied after the 6th         2-1         0-0           Leading after the 7th         12-0         0-0           Leading after the 7th         2-3         0-0           Trailing after the 7th         2-3         0-0           Trailing after the 8th         11-0         0-0           Trailing after the 8th         1-0         0-0           Hit 0 home runs         5-3         0-0	_		
Scoring 3-5 runs         3-1         0-0           Scoring 6-9 runs         5-0         0-0           Scoring 10+ runs         8-0         0-0           Opponent 0-2 runs         7-0         0-0           Opponent 3-5 runs         7-1         0-0           Opponent 6-9 runs         1-2         0-0           Opponent 10+ runs         1-0         0-0           Scored in 1st inning         10-0         0-0           Opp. scored in 1st inning         6-1         0-0           Scores first         10-1         0-0           Opponent scores first         6-2         0-0           Leading after the 6th         11-0         0-0           Trailing after the 6th         2-1         0-0           Trailing after the 6th         2-1         0-0           Trailing after the 7th         12-0         0-0           Trailing after the 7th         2-0         0-0           Trailing after the 8th         11-0         0-0           Trailing after the 8th         11-0         0-0           Trailing after the 8th         1-0         0-0           Hit 1 home run         7-0         0-0           Hit 2+ home runs         4-0 <td< td=""><td>Shutouts</td><td></td><td></td></td<>	Shutouts		
Scoring 3-5 runs         3-1         0-0           Scoring 6-9 runs         5-0         0-0           Scoring 10+ runs         8-0         0-0           Opponent 0-2 runs         7-0         0-0           Opponent 3-5 runs         7-1         0-0           Opponent 6-9 runs         1-2         0-0           Opponent 10+ runs         1-0         0-0           Scored in 1st inning         10-0         0-0           Opponent scores first         6-1         0-0           Opponent scores first         6-2         0-0           Leading after the 6th         11-0         0-0           Trailing after the 6th         2-1         0-0           Trailing after the 6th         2-1         0-0           Trailing after the 7th         12-0         0-0           Trailing after the 7th         2-0         0-0           Trailing after the 8th         11-0         0-0           Trailing after the 8th         11-0         0-0           Trailing after the 8th         1-0         0-0           Trailing after the 8th         1-0         0-0           Trailing after the 8th         1-0         0-0           Trailing after the 8th         1	Sporing (1.2 rupo	0.3	0.0
Scoring 6-9 runs         5-0         0-0           Scoring 10+ runs         8-0         0-0           Opponent 0-2 runs         7-0         0-0           Opponent 3-5 runs         7-1         0-0           Opponent 6-9 runs         1-2         0-0           Opponent 10+ runs         1-0         0-0           Scored in 1st inning         10-0         0-0           Opp. scored in 1st inning         6-1         0-0           Scores first         10-1         0-0           Opponent scores first         6-2         0-0           Leading after the 6th         11-0         0-0           Trailing after the 6th         2-1         0-0           Trailing after the 7th         12-0         0-0           Trailing after the 7th         2-3         0-0           Trailing after the 7th         2-3         0-0           Trailing after the 8th         11-0         0-0           Trailing after the 8th         11-0         0-0           Trailing after the 8th         1-0         0-0           Trailing after the 8th         1-0         0-0           Trailing after the 8th         1-0         0-0           Trailing after the 8th			
Scoring 10+ runs 8-0 0-0 Opponent 0-2 runs 7-0 0-0 Opponent 3-5 runs 7-1 0-0 Opponent 6-9 runs 1-2 0-0 Opponent 10+ runs 1-0 0-0 Scored in 1st inning 10-0 0-0 Opponent 3-5 runs 1-0 0-0 Opponent 10+ runs 1-0 0-0 Scored in 1st inning 10-0 0-0 Opponent 3-5 runs 1-0 0-0 Opponent 3-5 runs 1-2 0-0 Opponent 10+ runs 1-0 0-0 Opponent 3-5 runs 1-0 0-0 Opponent 4-0 0-0 Opponent 1-0 runs 1-0 0-0 Opponent 1-0			
Opponent O-2 runs         7-0         0-0           Opponent 3-5 runs         7-1         0-0           Opponent 6-9 runs         1-2         0-0           Opponent 10+ runs         1-0         0-0           Scored in 1st inning         10-0         0-0           Opp. scored in 1st inning         6-1         0-0           Scores first         10-1         0-0           Opponent scores first         6-2         0-0           Leading after the 6th         11-0         0-0           Trailing after the 6th         2-1         0-0           Trailing after the 7th         12-0         0-0           Trailing after the 7th         2-3         0-0           Trailing after the 7th         2-3         0-0           Trailing after the 8th         11-0         0-0           Trailing after the 8th         11-0         0-0           Trailing after the 8th         1-0         0-0           Hit 0 home runs         5-3         0-0           Hit 1 home run         7-0         0-0           Hit 1 home run         7-0         0-0           Opponent 0 home runs         9-2         0-0           Opponent 1 home run         6-0	•		
Opponent 3-5 runs         7-1         0-0           Opponent 6-9 runs         1-2         0-0           Opponent 10+ runs         1-0         0-0           Scored in 1st inning         10-0         0-0           Opp. scored in 1st inning         6-1         0-0           Scores first         10-1         0-0           Opponent scores first         6-2         0-0           Leading after the 6th         11-0         0-0           Trailing after the 6th         2-1         0-0           Tied after the 6th         2-1         0-0           Leading after the 7th         12-0         0-0           Leading after the 7th         2-3         0-0           Trailing after the 7th         2-3         0-0           Tied after the 8th         11-0         0-0           Leading after the 8th         11-0         0-0           Trailing after the 8th         11-0         0-0           Trailing after the 8th         1-0         0-0           Hit 0 home runs         5-3         0-0           Hit 1 home run         7-0         0-0           Hit 2+ home runs         4-0         0-0           Opponent 0 home runs         9-2	•		
Opponent 6-9 runs         1-2         0-0           Opponent 10+ runs         1-0         0-0           Scored in 1st inning         1-0         0-0           Opp. scored in 1st inning         6-1         0-0           Scores first         10-1         0-0           Opponent scores first         6-2         0-0           Leading after the 6th         11-0         0-0           Trailing after the 6th         2-1         0-0           Trailing after the 7th         12-0         0-0           Trailing after the 7th         2-3         0-0           Tied after the 7th         2-0         0-0           Leading after the 8th         11-0         0-0           Trailing after the 8th         11-0         0-0           Leading after the 8th         1-0         0-0           Trailing after the 8th         1-0         0-0           Trailing after the 8th         1-0         0-0           Hit 0 home runs         5-3         0-0           Hit 1 home run         7-0         0-0           Hit 2+ home runs         4-0         0-0           Opponent 0 home runs         9-2         0-0           Opponent 2+ HRs         1-1	* * * * * * * * * * * * * * * * * * * *		
Opponent 10+ runs         1-0         0-0           Scored in 1st inning         10-0         0-0           Opp. scored in 1st inning         6-1         0-0           Scores first         10-1         0-0           Opponent scores first         6-2         0-0           Leading after the 6th         11-0         0-0           Trailing after the 6th         3-2         0-0           Tied after the 6th         2-1         0-0           Leading after the 7th         12-0         0-0           Leading after the 7th         2-3         0-0           Trailing after the 7th         2-0         0-0           Leading after the 8th         11-0         0-0           Trailing after the 8th         11-0         0-0           Trailing after the 8th         1-0         0-0           Tied after the 8th         1-0         0-0           Hit 0 home runs         5-3         0-0           Hit 1 home run         7-0         0-0           Hit 2+ home runs         4-0         0-0           Opponent 0 home runs         9-2         0-0           Opponent 2+ HRs         1-1         0-0           Made 1 error         7-2         0-0	* *		
Opp. scored in 1st inning         6-1         0-0           Scores first         10-1         0-0           Opponent scores first         6-2         0-0           Leading after the 6th         11-0         0-0           Trailing after the 6th         2-1         0-0           Tied after the 6th         2-1         0-0           Leading after the 7th         12-0         0-0           Trailing after the 7th         2-3         0-0           Tied after the 7th         2-0         0-0           Leading after the 8th         11-0         0-0           Trailing after the 8th         11-0         0-0           Trailing after the 8th         1-0         0-0           Hit 0 home runs         5-3         0-0           Hit 1 home run         7-0         0-0           Hit 2+ home runs         4-0         0-0           Opponent 0 home runs         9-2         0-0           Opponent 1 home run         6-0         0-0           Opponent 2+ HRs         1-1         0-0           Made 1 error         7-2         0-0           Made 2+ errors         3-0         0-0           Opponent made 0 errors         2-1         0-0 <td></td> <td></td> <td></td>			
Opp. scored in 1st inning         6-1         0-0           Scores first         10-1         0-0           Opponent scores first         6-2         0-0           Leading after the 6th         11-0         0-0           Trailing after the 6th         2-1         0-0           Tied after the 6th         2-1         0-0           Leading after the 7th         12-0         0-0           Trailing after the 7th         2-3         0-0           Tied after the 7th         2-0         0-0           Leading after the 8th         11-0         0-0           Trailing after the 8th         11-0         0-0           Trailing after the 8th         1-0         0-0           Hit 0 home runs         5-3         0-0           Hit 1 home run         7-0         0-0           Hit 2+ home runs         4-0         0-0           Opponent 0 home runs         9-2         0-0           Opponent 1 home run         6-0         0-0           Opponent 2+ HRs         1-1         0-0           Made 1 error         7-2         0-0           Made 2+ errors         3-0         0-0           Opponent made 0 errors         2-1         0-0 <td></td> <td>10.0</td> <td></td>		10.0	
Scores first         10-1         0-0           Opponent scores first         6-2         0-0           Leading after the 6th         11-0         0-0           Trailing after the 6th         3-2         0-0           Tied after the 6th         2-1         0-0           Leading after the 7th         12-0         0-0           Trailing after the 7th         2-3         0-0           Tied after the 7th         2-3         0-0           Leading after the 8th         11-0         0-0           Leading after the 8th         11-0         0-0           Trailing after the 8th         1-0         0-0           Trailing after the 8th         1-0         0-0           Hit 0 home runs         5-3         0-0           Hit 1 home run         7-0         0-0           Hit 2+ home runs         4-0         0-0           Opponent 0 home runs         9-2         0-0           Opponent 1 home run         6-0         0-0           Opponent 2+ HRs         1-1         0-0           Made 0 errors         6-1         0-0           Made 2+ errors         3-0         0-0           Opponent made 0 errors         2-1         0-0	•		
Opponent scores first         6-2         0-0           Leading after the 6th         11-0         0-0           Trailing after the 6th         3-2         0-0           Tied after the 6th         2-1         0-0           Leading after the 7th         12-0         0-0           Trailing after the 7th         2-0         0-0           Tied after the 7th         2-0         0-0           Leading after the 8th         11-0         0-0           Trailing after the 8th         1-0         0-0           Trailing after the 8th         1-0         0-0           Hit 0 home runs         5-3         0-0           Hit 1 home runs         5-3         0-0           Hit 1 home run         7-0         0-0           Opponent 0 home runs         9-2         0-0           Opponent 1 home run         6-0         0-0           Opponent 2+ HRs         1-1         0-0           Made 0 errors         6-1         0-0           Made 2+ errors         3-0         0-0           Opponent made 0 errors         2-1         0-0           Opponent made 1 error         5-1         0-0           Opponent made 2+ errors         9-1         0-			
Leading after the 6th       11-0       0-0         Trailing after the 6th       3-2       0-0         Tied after the 6th       2-1       0-0         Leading after the 7th       12-0       0-0         Trailing after the 7th       2-0       0-0         Tied after the 7th       2-0       0-0         Leading after the 8th       11-0       0-0         Trailing after the 8th       2-3       0-0         Tried after the 8th       1-0       0-0         Hit 0 home runs       5-3       0-0         Hit 1 home run       7-0       0-0         Hit 2+ home runs       4-0       0-0         Opponent 0 home runs       9-2       0-0         Opponent 1 home run       6-0       0-0         Opponent 2+ HRs       1-1       0-0         Made 0 errors       6-1       0-0         Made 2+ errors       3-0       0-0         Opponent made 0 errors       2-1       0-0         Opponent made 2+ errors       9-1       0-0         Out-hit opponent       13-0       0-0         Out-hit by opponent       2-3       0-0			
Trailing after the 6th         3-2         0-0           Tied after the 6th         2-1         0-0           Leading after the 7th         12-0         0-0           Trailing after the 7th         2-3         0-0           Tied after the 7th         2-0         0-0           Leading after the 8th         11-0         0-0           Trailing after the 8th         2-3         0-0           Tried after the 8th         1-0         0-0           Hit 0 home runs         5-3         0-0           Hit 1 home run         7-0         0-0           Hit 2+ home runs         4-0         0-0           Opponent 0 home runs         9-2         0-0           Opponent 1 home run         6-0         0-0           Opponent 2+ HRs         1-1         0-0           Made 0 errors         6-1         0-0           Made 2+ errors         3-0         0-0           Opponent made 0 errors         2-1         0-0           Opponent made 1 error         5-1         0-0           Opponent made 2+ errors         9-1         0-0           Out-hit opponent         13 -0         0-0           Out-hit by opponent         2-3         0-0			
Tied after the 6th 2-1 0-0 Leading after the 7th 12-0 0-0 Trailing after the 7th 2-3 0-0 Tied after the 7th 2-0 0-0 Tied after the 7th 2-0 0-0 Leading after the 8th 11-0 0-0 Trailing after the 8th 11-0 0-0 Trailing after the 8th 1-0 0-0 Trailing after the 8th 1-0 0-0 Tied after the 8th 1-0 0-0 Trailing after the 7th 2-3 0-0 Tied after the 7th 2-3 0-0 Trailing after th	-		
Leading after the 7th       12-0       0-0         Trailing after the 7th       2-3       0-0         Tied after the 7th       2-0       0-0         Leading after the 8th       11-0       0-0         Trailing after the 8th       2-3       0-0         Tied after the 8th       1-0       0-0         Hit 0 home runs       5-3       0-0         Hit 1 home run       7-0       0-0         Hit 2+ home runs       4-0       0-0         Opponent 0 home runs       9-2       0-0         Opponent 1 home run       6-0       0-0         Opponent 2+ HRs       1-1       0-0         Made 0 errors       6-1       0-0         Made 1 error       7-2       0-0         Opponent made 0 errors       2-1       0-0         Opponent made 1 error       5-1       0-0         Opponent made 2+ errors       9-1       0-0         Out-hit opponent       13-0       0-0         Out-hit by opponent       2-3       0-0	9		
Trailing after the 7th 2-3 0-0 Tied after the 7th 2-0 0-0 Leading after the 8th 11-0 0-0 Trailing after the 8th 11-0 0-0 Trailing after the 8th 2-3 0-0 Tied after the 8th 1-0 0-0  Hit 0 home runs 5-3 0-0 Hit 1 home run 7-0 0-0 Hit 2+ home runs 4-0 0-0 Opponent 0 home runs 9-2 0-0 Opponent 1 home run 6-0 0-0 Opponent 2+ HRs 1-1 0-0 Made 0 errors 6-1 0-0 Made 1 error 7-2 0-0 Made 2+ errors 3-0 0-0 Opponent made 0 errors 2-1 0-0 Opponent made 2+ errors 9-1 0-0 Opponent made 2+ errors 9-1 0-0 Out-hit opponent 13-0 0-0 Out-hit opponent 13-0 0-0 Out-hit opponent 2-3 0-0			
Tied after the 7th 2-0 0-0  Leading after the 8th 11-0 0-0  Trailing after the 8th 2-3 0-0  Tied after the 8th 1-0 0-0  Hit 0 home runs 5-3 0-0  Hit 1 home run 7-0 0-0  Hit 2+ home runs 4-0 0-0  Opponent 0 home runs 9-2 0-0  Opponent 1 home run 6-0 0-0  Opponent 2+ HRs 1-1 0-0  Made 0 errors 6-1 0-0  Made 1 error 7-2 0-0  Made 2+ errors 3-0 0-0  Opponent made 0 errors 2-1 0-0  Opponent made 2+ errors 9-1 0-0  Out-hit opponent 13-0 0-0  Out-hit opponent 13-0 0-0  Out-hit opponent 2-3 0-0	=		
Leading after the 8th       11-0       0-0         Trailing after the 8th       2-3       0-0         Tied after the 8th       1-0       0-0         Hit 0 home runs       5-3       0-0         Hit 1 home run       7-0       0-0         Hit 2+ home runs       4-0       0-0         Opponent 0 home runs       9-2       0-0         Opponent 1 home run       6-0       0-0         Opponent 2+ HRs       1-1       0-0         Made 0 errors       6-1       0-0         Made 1 error       7-2       0-0         Made 2+ errors       3-0       0-0         Opponent made 0 errors       2-1       0-0         Opponent made 1 error       5-1       0-0         Opponent made 2+ errors       9-1       0-0         Out-hit opponent       13-0       0-0         Out-hit by opponent       2-3       0-0			
Trailing after the 8th       2-3       0-0         Tied after the 8th       1-0       0-0         Hit 0 home runs       5-3       0-0         Hit 1 home run       7-0       0-0         Hit 2+ home runs       4-0       0-0         Opponent 0 home runs       9-2       0-0         Opponent 1 home run       6-0       0-0         Opponent 2+ HRs       1-1       0-0         Made 0 errors       6-1       0-0         Made 1 error       7-2       0-0         Opponent made 0 errors       2-1       0-0         Opponent made 1 error       5-1       0-0         Opponent made 2+ errors       9-1       0-0         Out-hit opponent       13 -0       0-0         Out-hit by opponent       2-3       0-0			
Tied after the 8th 1-0 0-0  Hit 0 home runs 5-3 0-0  Hit 1 home run 7-0 0-0  Hit 2+ home runs 4-0 0-0  Opponent 0 home runs 9-2 0-0  Opponent 1 home run 6-0 0-0  Opponent 2+ HRs 1-1 0-0  Made 0 errors 6-1 0-0  Made 1 error 7-2 0-0  Made 2+ errors 3-0 0-0  Opponent made 0 errors 2-1 0-0  Opponent made 2+ errors 9-1 0-0  Out-hit opponent 13 -0 0-0  Out-hit opponent 2-3 0-0	9		
Hit 1 home run 7-0 0-0 Hit 2+ home runs 4-0 0-0 Opponent 0 home runs 9-2 0-0 Opponent 1 home run 6-0 0-0 Opponent 2+ HRs 1-1 0-0 Made 0 errors 6-1 0-0 Made 1 error 7-2 0-0 Made 2+ errors 3-0 0-0 Opponent made 0 errors 2-1 0-0 Opponent made 1 error 5-1 0-0 Opponent made 2+ errors 9-1 0-0 Out-hit opponent 13 -0 0-0 Out-hit opponent 2-3 0-0	Tied after the 8th		
Hit 1 home run 7-0 0-0 Hit 2+ home runs 4-0 0-0 Opponent 0 home runs 9-2 0-0 Opponent 1 home run 6-0 0-0 Opponent 2+ HRs 1-1 0-0 Made 0 errors 6-1 0-0 Made 1 error 7-2 0-0 Made 2+ errors 3-0 0-0 Opponent made 0 errors 2-1 0-0 Opponent made 1 error 5-1 0-0 Opponent made 2+ errors 9-1 0-0 Out-hit opponent 13 -0 0-0 Out-hit opponent 2-3 0-0	III O b a ma		
Hit 2+ home runs 4-0 0-0 Opponent 0 home runs 9-2 0-0 Opponent 1 home run 6-0 0-0 Opponent 2+ HRs 1-1 0-0 Made 0 errors 6-1 0-0 Made 1 error 7-2 0-0 Made 2+ errors 3-0 0-0 Opponent made 0 errors 2-1 0-0 Opponent made 1 error 5-1 0-0 Opponent made 2+ errors 9-1 0-0 Out-hit opponent 13-0 0-0 Out-hit opponent 2-3 0-0			
Opponent 0 home runs         9-2         0-0           Opponent 1 home run         6-0         0-0           Opponent 2+ HRs         1-1         0-0           Made 0 errors         6-1         0-0           Made 1 error         7-2         0-0           Made 2+ errors         3-0         0-0           Opponent made 0 errors         2-1         0-0           Opponent made 1 error         5-1         0-0           Opponent made 2+ errors         9-1         0-0           Out-hit opponent         13-0         0-0           Out-hit by opponent         2-3         0-0			
Opponent 1 home run         6-0         0-0           Opponent 2+ HRs         1-1         0-0           Made 0 errors         6-1         0-0           Made 1 error         7-2         0-0           Made 2+ errors         3-0         0-0           Opponent made 0 errors         2-1         0-0           Opponent made 1 error         5-1         0-0           Opponent made 2+ errors         9-1         0-0           Out-hit opponent         13-0         0-0           Out-hit by opponent         2-3         0-0			
Opponent 2+ HRs     1-1     0-0       Made 0 errors     6-1     0-0       Made 1 error     7-2     0-0       Made 2+ errors     3-0     0-0       Opponent made 0 errors     2-1     0-0       Opponent made 1 error     5-1     0-0       Opponent made 2+ errors     9-1     0-0       Out-hit opponent     13-0     0-0       Out-hit by opponent     2-3     0-0	• •		
Made 0 errors       6-1       0-0         Made 1 error       7-2       0-0         Made 2+ errors       3-0       0-0         Opponent made 0 errors       2-1       0-0         Opponent made 1 error       5-1       0-0         Opponent made 2+ errors       9-1       0-0         Out-hit opponent       13-0       0-0         Out-hit by opponent       2-3       0-0			
Made 1 error       7-2       0-0         Made 2+ errors       3-0       0-0         Opponent made 0 errors       2-1       0-0         Opponent made 1 error       5-1       0-0         Opponent made 2+ errors       9-1       0-0         Out-hit opponent       13-0       0-0         Out-hit by opponent       2-3       0-0			
Made 2+ errors       3-0       0-0         Opponent made 0 errors       2-1       0-0         Opponent made 1 error       5-1       0-0         Opponent made 2+ errors       9-1       0-0         Out-hit opponent       13-0       0-0         Out-hit by opponent       2-3       0-0			
Opponent made 0 errors         2-1         0-0           Opponent made 1 error         5-1         0-0           Opponent made 2+ errors         9-1         0-0           Out-hit opponent         13 -0         0-0           Out-hit by opponent         2-3         0-0			
Opponent made 1 error         5-1         0-0           Opponent made 2+ errors         9-1         0-0           Out-hit opponent         13 -0         0-0           Out-hit by opponent         2-3         0-0			
Opponent made 2+ errors         9-1         0-0           Out-hit opponent         13 -0         0-0           Out-hit by opponent         2-3         0-0			
Out-hit by opponent 2-3 0-0	Opponent made 2+ errors		
Out-hit by opponent 2-3 0-0		10.0	2.5
, 11	Out-hit opponent		
	Hits are tied	2-3 1-0	0-0

	How It Was Won							
Gm.	Opponent	Date	Final	Player (#)	Inn.	Outs	Play Se	core at Time
1.	Houston Baptist	2/14	5-1	Cal Conley (1)	5th	1	RBI ground out to short stop	0-0
2.	Houston Baptist	2/15	24-3	Dylan Neuse (1)	lst	0	RBI single through right side	0-0
3.	Northern Colorado	2/15	22-4	Dylan Neuse (2)	lst	2	2 RBI single to left field	0-1
4.	Northern Colorado	2/16	14-3	Jace Jung (1)	lst	2	3 RBI double to right center	0-0
5.	vs. Tennessee	2/21	2-6					
6.	vs. Stanford	2/22	7-2	N/A	4th	1	Rombach scored on a E5T	2-2
7.	vs. Houston	2/23	3-2	Brian Klein (1)	10th	2	RBI single through right side	2-2
8.	Southern	2/25	13-2	Nate Rombach (1)	lst	1	3 RBI home run to center	0-0
9.	Southern	2/26	10-3	Dylan Neuse (3)	lst	2	RBI double to center	1-1
10.	vs. Florida Atlantic	2/28	7-1	N/A	7th	0	Conley scored on a 6-4-3 GDP	1-1
11.	at Florida State	2/29	6-5	N/A	11th	1	Carter scored on an EST	5-5
12.	at Florida State	3/1	4-3	Cody Masters (1)	8th	1	RBI sacrifice fly to center	3-3
13.	UNLV	3/3	11-2	Max Marusak (1)	2nd	1	RBI single to left field	0-0
14.	UNLV	3/4	11-3	N/A	2nd	1	Rombach scored on an E1T	0-0
15.	Rice	3/6	7-1	Cole Stilwell (1)	lst	2	RBI double to left field	0-0
16.	Rice	3/7	19-12	Cal Conley (2)	6th	2	2 RBI single through left side	8-8
17.	Rice	3/8	7-6	T.J. Rumfield (1)	11th	0	RBI double down left field line	6-6
18.	vs. Mississippi State	3/10	3-6					
19.	vs. Mississippi State	3/11	2-3					

# GAME-WINNING RBI - 7th Inning or Later

 Brian Klein
 1

 Cody Masters
 1

 TJ Rumfield
 1

#### WALK-OFF GAME-WINNING RBI BASE HITS

Brian Klein \_\_\_\_\_\_ 1
TJ Rumfield \_\_\_\_\_\_ 1

#### GAME WINNING RBI:

Dylan Neuse	2
Cal Conley	2
Nate Rombach	. 1
Cody Masters	. 1
Max Marusak	. 1
Cole Stilwell	. 1
Brian Klein	. 1
Jace Jung	. 1
TJ Rumfield	. 1

R mttu\_baseball

BIG 12 UPDATE									
				STANI	DINGS				
Team	Big 12	Pct.	Streak	Overall	Pct.	Home	Away	Neutral	Streak
Texas Tech	0-0	0.000		16-3	0.842	11-0	2-0	3-3	L2
Texas	0-0	0.000		14-3	0.824	10-1	3-0	1-2	W4
Oklahoma	0-0	0.000		14-4	0.778	9-2	1-0	4-2	W3
TCU	0-0	0.000		11-4	0.733	8-1	3-2	0-1	L1
Oklahoma State	0-0	0.000		13-5	0.722	10-1	2-2	1-2	W5
West Virginia	0-0	0.000		11-5	0.688	3-0	6-4	2-1	W2
Baylor	0-0	0.000		10-6	0.625	5-5	2-1	3-0	L1
Kansas State	0-0	0.000		10-7	0.588	4-1	5-5	1-1	Wl
Kansas	0-0	0.000		7-10	0.412	2-1	4-5	1-3	L4

#### BIG 12 PRESEASON POLL

Team	Points
1. Texas Tech (7)	63
2. TCU (1)	52
3. Texas (1)	46
4. Oklahoma State	42
5. Oklahoma	31
6. West Virginia	29
7. Kansas State	28
8. Baylor	25
9. Kansas	8

#### BIG 12 WEEKLY SCHEDULE

	_		
Friday	, F	۵h	19

Texas vs. Mississippi State (Arlington, TX)	ll am
West Virginia at Georgia State	1 pm
Kansas State vs. Oregon State (Surprise, AZ)	l pm
TCU vs. Ole Miss (Arlington, TX)	3 pm
Baylor vs. Jacksonville State	_6:30 pm
Oklahoma State at Sam Houston State	_6:30 pm
Texas Tech vs. Arkansas (Arlington, TX)	7 pm

#### Saturday, Feb. 20

ΙL	U vs. Mississippi State ( <i>Arlington, IX)</i> .	11 am
Ok	lahoma vs. Wichita State	12 pm
We	est Virginia at Georgia State	12 pm
Ok	lahoma vs. Wichita State	2:20 pm
Tex	(as Tech vs. Ole Miss (Arlington, TX)	3 pm
Ok	lahoma State at Sam Houston State	3 pm
Ва	ylor vs. Jacksonville State	3 pm
We	est Virginia at Georgia State	4 pm
Ka	nsas State vs. Gonzaga (Surprise, AZ) .	6 pm
Tex	(as vs. Arkansas (Arlington, TX)	7 pm

#### Sunday, Feb. 21

Te	exas Tech vs. Mississippi State (Arlington, TX)	ll am
W	lest Virginia at Georgia State	ll am
В	aylor vs. Jacksonville State	1 pm
0	klahoma State vs. Sam Houston State	1 pm
0	klahoma vs. Wichita State	2 pm
Te	exas vs. Ole Miss (Arlington, TX)	3 pm
K	ansas State vs. New Mexico (Surprise, AZ)	6 pm
Т	CU vs. Arkansas (Arlington, TX)	7 pm

	In the	Nation	al Rankin	gs		
DATE	D1	_ USA _	_ NCBWA	BA	CB _	_PG
Preseason	3	4	4	3	4	3
2/22						
3/1						
3/8						
3/15						
3/22						
3/29						
4/5						
4/12						
4/19						
4/26						
5/3						
5/10						
5/17						
5/24						
5/31						
6/7						

NATIONAL POLLS

BA (Baseball America) CB (Collegiate Baseball)

NCBWA (National Collegiate Baseball Writers Association

USA (USA Today Coaches) PG (Perfect Game) D1 (D1Baseball.com)

#### NO. 1 RANKINGS

Poll	Date	Ranking
Collegiate Baseball	4/28/97	1st
Collegiate Baseball	4/21/97	1st
Collegiate Baseball	4/14/97	1st
Collegiate Baseball	2/17/20	1st
NCBWA	2/17/20	1st

#### HIGHEST RANKING IN EACH POLL

Poll	Date	Ranking
Baseball America	3/9/20	(3x) 2nd
NCBWA	2/17/20	1st
Collegiate Baseball	2/17/20	(4x) 1st
USA Today Coaches	3/27/17	2nd
D1Baseball.com	3/5/18	(7x) 3rd
Perfect Game	3/9/20	(5x) 3rd

#### HIGHEST FINAL RANKING IN EACH POLL

Poll	YEAR	Ranking
Baseball America	2020	2nd
NCBWA	2019	4th
Collegiate Baseball _	2019	4th
USA Today Coaches	2020	3rd
D1Baseball.com	2016, 2019, 2020 _	4th
Perfect Game	2020	3rd

	National Polls												
	D1BASEBALL	CC	DLLEGIATE BASEBALL		NCBWA		USA TODAY COACHES		PERFECT GAME		BASEBALL AMERICA		
	(1/18)		(12/21)		(2/2)	(2/4)			(1/6)		(1/25)		
1.	Florida	1.	Florida	1.	Florida	1	Florida	1	Florida	1.	Florida		
2.	UCLA	2.	Vanderbilt	2.	UCLA	2	UCLA	2	Louisville	2.	UCLA		
3.	TEXAS TECH	3.	UCLA	3.	Vanderbilt	3	Vanderbilt	3	TEXAS TECH	3.	TEXAS TECH		
4.	Vanderbilt	4.	TEXAS TECH	4.	TEXAS TECH	4	TEXAS TECH	4	UCLA	4.	Ole Miss		
5.	Louisville	5.	Ole Miss	5.	Ole Miss	5	Ole Miss	5	Ole Miss	5.	Virginia		
6.	Ole Miss	6.	Miami	6.	Louisville	6	Louisville	6	Vanderbilt	6.	Vanderbilt		
7.	Mississippi State	7.	LSU	7.	Mississippi State	7	Mississippi State	7	Miami	7.	Louisville		
8.	Arkansas	8.	UC Santa Barbara	8.	Arkansas	8	Arkansas	8	LSU	8.	Mississippi State		
9.	Texas	9.	Mississippi State	9.	Texas	9	LSU	9	Virginia	9.	Florida State		
10.	TCU	10.	Arizona	10.	Miami	10	Texas	10	UC Santa Barbara	10.	LSU		
11.	UC Santa Barbara	11.	Louisville	11.	NC State	11	TCU	11	Arizona	11.	Miami		
12.	LSU	12.	Georgia		TCU	12	NC State	12	Mississippi State	12.	Texas		
13.	NC State	13.	NC State	13.	LSU	13	UC Santa Barbara	13	East Carolina	13.	TCU		
14.	West Virginia	14.	Virginia	14.	UC Santa Barbara	14	Virginia	14	Indiana	14.	Arkansas		
15.	Georgia Tech	15.	Arizona State	15.	Virginia	15	Miami	15	Arizona State	15.	Arizona		
16.	Virginia	16.	East Carolina	16.	Florida State	16	Tennessee	16	NC State	16.	Duke		
17.	Wake Forest	17.	Oklahoma State	17.	Arizona	17	Georgia Tech	17	Auburn	17.	NC State		
18.	South Carolina	18.	Michigan	18.	Georgia Tech	18	Oklahoma State	18	Michigan	18.	South Carolina		
19.	Tennessee	19.	TCU	19.	East Carolina	19	Arizona	19	Georgia Tech	19.	Tennessee		
20.	Oklahoma State	20.	Texas	20.	Tennessee	20	South Carolina	20	Arkansas	20.	Michigan		
21.	Miami	21.	South Carolina	21.	West Virginia	21	Florida State	21	Florida State	21.	UC Santa Barbara		
22.	Arizona	22.	Arkansas	22.	Oklahoma	22	West Virginia	22	Texas	22.	Georgia Tech		
23.	Auburn	23.	Coastal Carolina	23.	South Carolina	23	East Carolina	23	Ohio State	23.	Oklahoma		
24.	Florida State	24.	Dallas Baptist	24.	Georgia	24	Georgia	24	Georgia	24.	UCF		
25.	East Carolina	25.	Clemson	25.	Auburn	25	Wake Forest	25	UCF	25.	Alabama		
		26.	Texas A&M	26.	Oklahoma State								
		27.	Alabama	27.	Duke								
		28.	Florida State	28.	UCF					Bolo	i - 2021 opponents		
		29.	Southern Miss.	29.	Arizona State								
		30.	Texas State	30.	Alabama								

### 2021 TEXAS TECH BASEBALL

4	

HITTING TOTALS /	STRE	AKS	(202	<u>(0)</u>	
MULTIPLE HIT GAMES	2 _	_ 3_	_4_	5+_	Tot
Brian Klein	7 _	_1 .	_ 1 .		9
Cal Conley	4	_2 .		_ 1	7
Cole Stilwell	6 _				6
Nate Rombach	4	_1 .			5
Dru Baker	4	_1 .			5
Jace Jung	5 _				5
Dylan Neuse	3 _		_ 1 .	_ 1	5
Dillon Carter					
Parker Kelly	2 _				2
Braxton Fulford	2 _				2
T.J. Rumfield	1 _		_ 1 .		2
Cody Masters	1 _				1
Max Marusak	1 _				1
Tanner O'Tremba	1 _				1
TEAM	45_	_ 5_	_3_	_2 _	55

HITTING STREAKS	Longest	_ Current
Dylan Neuse	14	1
Brian Klein	12	
Cole Stilwell	9	9
Cal Conley	6	1
Nate Rombach	6	
Dru Baker	6	
Max Marusak	5	5
Jace Jung	4	
Dillon Carter	4	
Parker Kelly	3	3
Braxton Fulford	3	
T.J. Rumfield	3	
Tanner O'Tremba	2	1
Cody Masters	2	

MULTIPLE RBI GAMES	2 .	_ 3_	_ 4 _	_ 5+ _	Tot
Cal Conley	4 _	_2 _		_ 1	7
Nate Rombach	1 .	_2 _	_ 2 .	_ 1	6
Jace Jung	1 .	_1 _	_ 2 .	_ 1	5
Cole Stilwell	2	_1 _	1.		4
Cody Masters	3 _		1.		4
Max Marusak	3 _				3
Braxton Fulford	1 .	_2 _			3
Dylan Neuse		_1 _	1.		2
Brian Klein	1 .	_1 _			2
Dru Baker	1 _				1
Dillon Carter	1 _				1
Parker Kelly	1 _				1
TEAM	19.	.10	_7_	3 _	39

REACHED BASE STREAKS	Longest	Current
Dillon Carter	16	
Cole Stilwell	16	16
Dylan Neuse	14	1
Dru Baker	14	2
Brian Klein	13	13
Nate Rombach	11	
Braxton Fulford	8	
Jace Jung	6	
Max Marusak	6	6
Cal Conley	6	1
Parker Kelly	3	3
T.J. Rumfield	3	
Tanner O'Tremba	3	1
Cody Masters	3	1

	Series Splits (2020)															
HITTING																
OPPONENT	W-L	AVG.	AB	R	Н	2B	3B	HR	RBI	SLG%	ВВ	SO	0B%	SB-A	Ε	FLD%
HBU/UNC	4-0	.438	144	65	63	13	1	12	63	.792	33	25	.565	11-11	1	.992
vs. Round Rock	2-1	.253	99	12	25	5	2	2	10	.404	14	26	.339	5-5	1	.990
Southern	2-0	.315	73	23	23	7	1	1	22	.479	17	17	.451	3-4	2	.974
vs. FAU/FSU	3-0	.252	111	17	28	8	0	4	15	.432	16	35	.354	2-5	5	.957
UNLV	2-0	.419	74	22	31	8	1	3	19	.676	12	8	.489	4-4	2	.976
Rice	3-0	.333	105	33	35	12	3	1	33	.533	30	13	.468	6-7	3	.974
vs. Miss. State	0-2	.129	62	5	8	1	0	0	4	.145	6	20	.217	1-2	2	.970
West Virginia																
at New Mexico																
Minnesota																
Oregon																
Kansas State																
at Oklahoma State																
Oklahoma																
New Mexico																
at Baylor																
at Kansas																
Texas																
at TCU																
OVERALL	16-3	.319	668	177	213	54	8	23	166	.527	128	144	.434	33-38	16	.977
BIG 12			-					-					-			

					DI.	ГСНІМ	ıc							
OPPONENT	W-L-S	ERA	ΙP	Н	R	ER	BB	SO	2B	3B	HR	B/AVG.	WP	HBP
HBU/UNC	4-0-1	3.09	32.0	17	11	11	10	43	3	1	4	.152	5	2
vs. Round Rock	2-1-1	3.33	27.0	20	10	10	10	41	6	0	4	.211	4	2
Southern	2-0-0	2.50	18.0	16	5	5	7	23	1	1	2	.242	0	1
vs. FAU/FSU	3-0-1	2.17	29.0	17	9	7	12	43	3	0	1	.159	4	4
UNLV	2-0-0	2.50	18.0	14	5	5	6	15	0	0	0	.206	2	0
Rice	3-0-1	4.97	29.0	31	19	16	15	42	9	1	0	.272	6	4
vs. Miss. State	0-2-0	5.06	16.0	19	9	9	8	15	6	0	0	.288	3	0
West Virginia														
at New Mexico														
Minnesota														
Oregon														
Kansas State														
at Oklahoma State														
Oklahoma														
New Mexico														
at Baylor														
at Kansas														
Texas														
at TCU														
OVERALL	16-3-4	3.36	169.0	134	68	63	68	222	28	3	11	.213	24	13
BIG 12														

	Scoring Summary (2020)													
<b>Score I</b> Texas T Oppone	ech	ings		<b>1</b> 22 13	<b>2</b> 31 6		<b>4</b> 13 9	<b>5</b> 34 8	12	<b>7</b> 17 15	<b>8</b> 18 2		<b>EX</b> 3 0	<b>Total</b> 177 68
<b>Record</b> Runs W-L	0	<b>team</b> 1 0-0	scores 2 0-2	3	} ·1	4 1-0	5 1-	0	6 1-0	7 4-0		8 0-0	9 0-0	10+ 8-0
<b>Record</b> Runs W-L	<b>when</b> 0 0-0	<b>oppor</b> 1 3-0	ent so 2 4-0		3	4 1-0	5 1-	0	6 1-2	7 0-0		8 0-0	9 0-0	10+ 1-0
<b>Record</b> Inn. W-L	1	2	3	4	 -1	5 10-0	6 11	-0	7 10-0	8 11-	0			
<b>Record</b> Inn. W-L	1	trailin 2 2-1			ŀ ·2	5 3-2	6 3-	2	7 2-3	8 2-3	;			
<b>Record</b> Inn. W-L	<b>when</b> 1 6-2	<b>tied a</b> 2 5-2	<b>fter:</b> 3 5-0	4 2-	O	5 3-1	6 2-	1	7 2-0	8 1-0	ı			

Current losing streak: 2 Longest winning streak: 12 Longest losing streak: 2

Home attendance : 40567 ( 11 dates avg = 3687 ) Away attendance : 43491 ( 8 dates avg = 5436 ) Total attendance: 84058 ( 19 dates avg = 4424 )

Mattu\_Baseball



Sta	arting	Pitcl	hers	(20)	20)		
SEASON TOTALS	W/L	IP	Н	R	ER	BB	SO
3.78 ERA	10-2	83.1	69	39	35	33	114
OPPONENT	W/L	IP	Н	R	ER	ВВ	SO
Houston Baptist	W	6.0	2	1	1	1	6
Houston Baptist	W	4.0	3	1	1	2	4
Northern Colorado	W	4.0	1	1	1	0	8
Northern Colorado	W	4.0	2	2	2	0	5
vs. Tennessee	L	4.0	5	4	4	3	8
vs. Stanford	W	5.0	4	2	2	1	9
vs. Houston		4.0	3	2	2	3	2
Southern	W	5.0	3	0	0	3	7
Southern	W	5.0	5	2	2	2	10
vs. Florida Atlantic		5.0	0	1	0	0	7
at Florida State		4.0	7	4	3	3	7
at Florida State		4.1	2	3	3	4	5
UNLV	W	5.0	3	1	1	2	3
UNLV	W	6.0	4	0	0	0	8
Rice	W	6.0	6	1	0	0	12
Rice		1.2	7	6	6	2	3
Rice		0.1	1	4	3	4	0
vs. Miss. State	L	4.0	4	3	3	2	5
vs. Miss. State		6.0	7	1	1	1	5
West Virginia	_	-	_	-	-	-	-
West Virginia	_	_	_	_	_	_	_
West Virginia	_	_	_	_	_	_	_
at New Mexico	_	_	_	_	_	_	_
at New Mexico			_	_			_
Minnesota		_	_	_	_	_	-
Minnesota	-	-	-	_	-	-	-
Minnesota	-	-	-	-	-	-	-
		-	-	-	-	-	-
Oregon	-						-
Oregon	-	-	-	-	-	-	-
Kansas State	-	-	-	-	-	-	-
Kansas State	-	-	-	-	-	-	-
Kansas State	-	-	-	-	-	-	-
at UTSA	-	-	-	-	-	-	-
at Oklahoma State	-	-	-	-	-	-	-
at Oklahoma State	-	-	-	-	-	-	-
at Oklahoma State	-	-	-	-	-	-	-
vs. Abilene Christian	n -	-	-	-	-	-	-
Oklahoma	-	-	-	-	-	-	-
Oklahoma	-	-	-	-	-	-	-
Oklahoma	-	-	-	-	-	-	-
New Mexico	-	-	-	-	-	-	-
New Mexico	-	-	-	-	-	-	-
at Baylor	-	-	-	-	-	-	-
at Baylor	-	-	-	-	-	-	-
at Baylor	-	_	-	_	-	-	-
at Kansas	-	_	-	_	-	-	-
at Kansas	-	_	-	_	-	-	-
at Kansas	_	_	_	_	_	_	_
at Abilene Christian	_	_	_	_	_	_	_
Texas	_	_	_	_	_	_	_
Texas	_		_	_	_	_	_
Texas	-	-	-	-	-	-	-
		_		_		-	-
at Dallas Baptist at TCU	-	-		-	-	-	-
at TCU	-	-	-	-	-	-	-
at ILU	-	-	-	-	-	-	-

at TCU

		lpen					
	W/L/S		Н	R	ER	BB	SO
2.94 ERA	6-1-4	85.2	65	29	28	35	108
OPPONENT	W/L/S	IP	Н	R	ER	ВВ	SO
Houston Baptist	S	3.0	0	0	0	0	5
Houston Baptist		3.0	5	2	2	0	4
Northern Colorado		5.0	3	3	3	4	2
Northern Colorado		3.0	1	1	1	1	4
vs. Tennessee		4.0	3	2	2	2	4
vs. Stanford	S	4.0	2	0	0	0	6
vs. Houston	W	6.0	3	0	0	1	12
Southern		4.0	3	2	2	1	3
Southern		4.0	5	1	1	1	3
vs. Florida Atlantic		4.0	2	1	0	2	6
at Florida State	W	7.0	6	1	1	1	12
at Florida State	W/S	4.2	0	0	0	2	6
UNLV		4.0	3	1	1	1	2
UNLV		3.0	4	3	3	4	2
Rice		3.0	0	0	0	1	5
Rice	W/S	7.1	12	6	6	2	11
Rice	W	10.2	5	2	1	6	11
vs. Miss. State		4.0	5	3	3	2	3
vs. Miss. State	L	2.0	3	2	2	3	2
West Virginia	-	-	-	-	-	-	-
West Virginia	-	-	-	-	-	-	-
West Virginia	-	-	-	-	-	-	-
at New Mexico at New Mexico	-	-	-	-	-	-	-
	-	-	-	-	-	-	_
Minnesota Minnesota	-	-	-	-	-	-	
Minnesota Minnesota	-	-	-	-	-	-	_
	-			-	-		
Oregon Oregon	-	-	-	-	-	-	_
Kansas State	_		-	_	-	-	-
Kansas State	-	-	-	_	-	-	_
Kansas State	_		_	_	_		
at UTSA			_	_	_		
at Oklahoma State	_		_	_			
at Oklahoma State				-			
at Oklahoma State		_	_	_	_	_	_
vs. Abilene Christia				-			
Oklahoma	_	_	_	_	_	_	_
Oklahoma	_	_	_	_	_	_	_
Oklahoma	_	_	_	_	_	_	_
New Mexico	_	_	_	_	_	_	_
New Mexico	_	_	_	_	_	_	_
at Baylor	_	_	_	_	_	_	_
at Baylor	_	_	_	_	_	_	_
at Baylor	_	_	_	_	_	_	_
at Kansas	_	_	_	_	_	_	_
at Kansas at Kansas	_	_	_	_	_	_	_
at Kansas at Kansas	_	_	_	_	_	_	_
at Abilene Christia	n -	_	_	_	_	_	_
Texas	-	_	_	_	_	_	_
Texas	_	_	_	_	_	_	_
Texas	_	_	-	-	_	-	_
at Dallas Baptist	-	-	-	_	-	-	-
at TCU	_	_	-	-	_	-	_
at TCU	-	_	_	_	_	-	_
at TCU				_	·	_	-
ut 100			-	-		-	-

Starter Records (2020)	
Pitcher (Total Starts)	Record
Bryce Bonnin (4)	2-0
Clayton Beeter (4)	2-1
Austin Becker (4)	1-0
Mason Montgomery (4)	3-1
Hunter Dobbins (3)	2-0

Quality Start	s (2020)	
Pitcher (Total Starts)	QS .	Record
Bryce Bonnin (4)	2	2-0
Clayton Beeter (4)	3	2-1
Mason Montgomery (4)	3	3-1
Austin Becker (4)	1	1-0
Hunter Dobbins (3)	3	2-0

Nun Juppoit (2	ULUJ	
Pitcher (Total Starts)	Runs	Per Start
Clayton Beeter (4)	21	5.25
High: 7, 2x, vs. Rice (3/6)		
Low: 2, vs. Tennessee (2/21	)	
Austin Becker (4)	38	9.5
High: 24, vs. Houston Baptis	t (2/15)	
Low: 3, vs. Houston (2/23)		
Bryce Bonnin (4)	54	13.5
High: 22, vs. Northern Colora	ido (2/15)	
Low: 6, at Florida State (2/2	.9)	
Mason Montgomery (4)	41	10.25
High: 14, vs. Northern Colora	ido (2/16)	10.20
Low: 3, vs. Mississippi State	(3/10)	
Hunter Dobbins (3)	23	7.67
High: 11, vs. UNLV (3/4) Low: 2, vs. Mississippi State	(3/11)	
,, i iiooiooippi otato		




Pitcher's Appearances (2020)																
#43 Jon Barrera						Pitcher S Appe (2 appearances)		UZU) er Hamilton						(1 app	oaran	cecj
Date Opponent 2/15 Northern Colorado	W-L-S-ND 0-0-0-1	<b>IP</b> 1.0	<b>H</b> 3	<b>R</b> 3	<b>ER</b> 3	BB SO NP 4 2 34	Date 2/15	Opponent Houston Baptist	W-L-S-ND 0-0-0-1	<b>IP</b> 1.0	<b>H</b> 4	<b>R</b> 2	<b>ER</b> 2	BB O	SO 1	NP 23
3/8 Rice	0-0-0-1 <b>0-0-0-2</b>	1.0	<u>0</u>	<u>0</u>	<u>0</u>	1 1 20 5 3	Totals	Houston Buptist	0-0-0-1	1.0	4	2	2	Ö	ī	
#31 Austin Becker Date Opponent 2/15 Houston Baptist* 2/23 Houston* 3/1 Florida State* 3/8 Rice* 3/11 Mississippi State Totals	W-L-S-ND 1-0-0-0 0-0-0-1 0-0-0-1 0-0-0-1 1-0-0-4	IP 4.0 4.0 4.1 0.1 0.2 13.1	H 3 3 2 1 0	R 1 2 3 4 0	ER 1 2 3 3 0 9	(5 appearances) BB SO NP 2 4 71 3 2 82 4 5 75 4 0 27 1 0 10 14 11	#35 Brain Date 2/15 2/25 3/4 3/7 3/10 Totals	ndon Hendrix Opponent Houston Baptist Southern UNLV Rice Mississippi State	W-L-S-ND 0-0-0-1 0-0-0-1 0-0-0-1 0-0-0-1 0-0-0-1 0-0-0-5	IP 1.0 2.0 1.0 1.0 1.0	H 1 2 1 3 0	R 0 2 0 2 0	ER 0 2 0 2 0 4	(5 app BB 0 1 0 0	earan 50 1 3 0 1 0	ces) NP 16 37 13 10 13
#29 Clayton Beeter Date Opponent 2/14 Houston Baptist* 2/21 Tennessee* 2/28 Florida Atlantic* 3/6 Rice* Totals  #33 Jakob Brustoski Date Opponent 2/16 Northern Colorado 2/23 Houston	W-L-S-ND 1-0-0-0 0-1-0-0 0-0-0-1 1-0-0-0 2-1-0-1 W-L-S-ND 0-0-0-1 0-0-0-1	IP 6.0 4.0 5.0 6.0 21.0	H 2 5 0 6 13 H 0 0	R 1 4 1 1 7 7 R 0 0	ER 1 4 0 0 5 5 ER 0 0	(4 appearances)   BB   SO   NP     1   6   68     3   8   81     0   7   81     0   12   92     4   33     (7 appearances)   BB   SO   NP     0   2   8     0   4   34	#17 Joh Date 2/16 2/21 2/28 2/29 3/7 3/8 3/10 Totals	n McMillon Opponent Northern Colorado Tennessee Florida Atlantic Florida State Rice Rice Mississippi State	W-L-S-ND 0-0-0-1 0-0-0-1 0-0-0-1 1-0-0-0 0-0-0-1 0-0-0-1 1-0-0-6	IP 0.1 2.0 1.0 2.1 1.1 0.2 1.2	H 0 1 1 3 0 3 9	R 0 1 0 0 1 0 2	ER 0 1 0 0 1 0 2 4	(7 app BB 0 2 1 1 1 2 8	earan S0 0 3 3 7 3 1 3 20	ces) NP 1 38 20 59 28 20 23
2/28 Florida Atlantic 3/1 Florida State 3/4 UNLV 3/8 Rice 3/11 Mississippi State Totals	1-0-0-0 0-0-0-1 0-0-0-1 0-0-0-1 0-1-0-0	2.0 1.2 1.1 1.1 0.2	0 0 1 2 2	0 0 0 0 2 <b>2</b>	0 0 0 0 2 <b>2</b>	1 2 24 1 3 36 1 2 35 1 1 21 0 1 20 4 15	#10 Mas Date 2/16 2/25 3/3 3/10 Totals	son Montgomery Opponent Northern Colorado* Southern* UNLV* Mississippi State*	W-L-S-ND 1-0-0-0 1-0-0-0 1-0-0-0 0-1-0-0 3-1-0-0	IP 4.0 5.0 5.0 4.0	H 2 3 3 4	R 2 0 1 3	ER 2 0 1 3 6	(4 app BB 0 3 2 2 7	earan 50 5 7 3 5	ces) NP 66 75 87 74
#40 Bryce Bonnin Date Opponent 2/15 Northern Colorado 2/22 Stanford* 2/29 Florida State* 3/7 Rice* Totals	W-L-S-ND * 1-0-0-0 1-0-0-0 0-0-0-1 0-0-0-1 2-0-0-2	IP 4.0 5.0 4.0 1.2 14.2	H 1 4 7 7	R 1 2 4 6	ER 1 2 3 6	C4 appearances   BB   SO   NP   NP   NP   NP   NP   NP   NP   N	#25 Con Date 2/25 3/3 3/7 Totals	nor Queen Opponent Southern UNLV Rice	W-L-S-ND 0-0-0-1 0-0-0-1 0-0-0-1 0-0-0-3	IP 2.0 3.0 1.0	H 1 2 2	R 0 0 1	ER 0 0 1	(3 app BB 0 0 1	earan <b>SO</b> 0 0 1	ces) NP 13 28 24
#34 Micah Dallas Date Opponent 2/14 Houston Baptist 2/22 Stanford 2/29 Florida State 3/6 Rice 3/8 Rice	W-L-S-ND 0-0-1-0 0-0-1-0 0-0-0-1 0-0-1-0 1-0-0-0	IP 3.0 4.0 3.2 3.0 2.0	<b>H</b> 0 2 4 0 1	<b>R</b> 0 0 1 0 0	<b>ER</b> 0 0 1 0 0	(5 appearances) BB SO NP 0 5 33 0 6 58 0 5 69 1 5 39 0 2 32	Date 2/15 2/26 Totals	y Ramsey Opponent Northern Colorado Southern	W-L-S-ND 0-0-0-1 0-0-0-1 0-0-0-2	IP 1.0 0.1 1.1	H 0 1	R 0 0	<b>ER</b> 0 0	(2 app BB 0 2 2	earan <b>SO</b> 2 0	ces) NP 13 2
#11 Andrew Devine Date Opponent 2/16 Northern Colorado 2/23 Houston 2/28 Florida Atlantic 3/1 Florida State	<b>W-L-S-ND</b> 0-0-0-1 1-0-0-0 0-0-1 0-0-1-0 0-0-0-1	15.2 IP 1.0 1.0 1.0	7 H 1 0	<b>R</b> 1 0 0 0 0	ER 1 0 0 0 0	1 23 (6 appearances) BB SO NP 0 2 13 0 2 14 0 1 17 0 2 10	#47 Eli F Date 2/15 2/26 2/29 3/7 3/10 Totals	Riechmann Opponent Houston Baptist Southern Florida State Rice Mississippi State	W-L-S-ND 0-0-0-1 0-0-0-1 0-0-0-1 0-0-0-1 0-0-0-5	IP 1.0 1.2 1.0 1.0 1.1	H 0 1 2 2	R 0 0 1 1	ER 0 0 0 1 1 1 1	(5 app BB 0 1 0 0 0	earan SO 2 2 0 2 0 2	ces) NP 8 30 14 17 19
3/8 Rice 3/11 Mississippi State Totals  #42 Hunter Dobbins Date Opponent 2/16 Northern Colorado 4/23 Houston 2/26 Southern* 3/4 UNLV* 3/8 Rice 3/11 Mississippi State*	0-0-0-1 1-0-1-4 W-L-S-ND 0-0-0-1 0-0-0-1 1-0-0-0 0-0-0-1	2.2 0.2 7.1 IP 1.0 1.0 5.0 6.0 1.0	4 H 0 1 5 4 0 7	0 0 1 R 0 0 2 0	ER 0 0 2 0 0 1	1 2 38 1 1 15 2 10 (6 appearances) BB SO NP 1 0 11 0 1 15 2 10 77 0 8 70 1 1 19 1 5 90	Date 2/15 2/23 3/1 3/4 3/7 3/11 Totals	n Sublette Opponent Northern Colorado Houston Florida State UNLV Rice Mississippi State	W-L-S-ND 0-0-0-1 0-0-0-1 1-0-0-0 0-0-0-1 1-0-0-0 0-0-0-1 2-0-0-4	IP 2.0 2.0 2.0 0.1 3.0 0.0 <b>9.1</b>	<b>H</b> 0 0 2 2 1 <b>5</b>	<b>R</b> 0 0 0 3 0 0 <b>3</b>	ER 0 0 0 3 0 0 0 3	(6 app BB 0 0 1 2 0 1 4	\$0 3 5 3 0 4 0	NP 22 31 36 18 39 6
3/11 Mississippi State* Totals	2-0-0-4	20.0 20.0	17	3	3	5 25	#8 Kurt Date 2/15 2/21 2/26 3/3 3/8 Totals	Opponent Northern Colorado Tennessee Southern UNLV Rice	W-L-S-ND 0-0-0-1 0-0-0-1 0-0-0-1 0-0-0-1 0-0-0-5	1P 1.0 2.0 2.0 1.0 2.0	H 0 2 3 1 0	R 0 1 1 1 1	ER 0 1 1 1 1 4	(5 app BB 2 0 1 1	90 0 1 1 2 3	NP 22 18 35 28 34

<sup>\*</sup> Denotes start

12 mattu\_baseball





# 35

# PATRICK MONTEVERDE

LEFT-HANDED PITCHER
5th Year Senior | R/R | 6-2 | 190
Pittsburgh, PA | Fox Chapel Area HS | Seton Hill

CAREER HIGHS:
Innings Pitched:
Longest Start (IP):
Shortest Start (IP):
Longest Relief (IP):
Hits Allowed:
Runs Allowed:
ER Allowed:
Walks:
Strikeouts:
Wild Pitches:
Hit Batters:
HR Allowed:
Pitch Count:

HONORS & AWARDS

#### 2021 Game-By\_Game Stats

#### **Prior To Texas Tech**

#### SETON HILL UNIVERSITY / VIRGINIA WESLEYAN UNIVERSITY


Spent his freshman year at Virginia Wesleyan University in Norfolk Virginia under coach Chris Francis ... in his time at VWU he went 7-2 with a 1.96 ERA and recoded 60 strike-outs in 82.2 innings pitched ... was awarded 2017 ODAC Rookie of the Year, 2017 All-State Second Team in Virginia, 2017 All-State Rookie of the Year and 2017 ABCA Second Team All-Region South ... he then transferred to Seton Hill University in Greensburg, Pa., and played three years under coach Marc Marizzaldi ... his first year at SHU he started 14 games and finished with a 4-3 record, 2.92 ERA and 78 strikeouts in 71 innings pitched ... he pitched just four games in his sophomore and junior year due to a UCL injury suffered after three games in 2019 that required Tommy John surgery ... he finished his career at SHU pitching 91.2 innings and recorded a 2.95 ERA, 108 strikeouts and a 4-4 record ... chose Tech over Miami, Alabama, Auburn, Indiana, UCF and 34 other schools.

#### FOX CHAPEL AREA HIGH SCHOOL

Played for Fox Chapel High School in Pittsburgh, Pa., under coach Michael Frank ... was a three-year letter winner and made First Team All-Section as a junior and senior ... named to First Team Valley News Dispatch All-Star Team ... chose Virginia Wesleyan over VMI, Bucknell, Seton Hill and Indiana University of Pennsylvania.

**Career Stats** 





34

# MICAH DALLAS

RIGHT-HANDED PITCHER Sophomore | R/R | 6-2 | 205 Aubrey, TX | Homeschool

#### **CAREER HIGHS**

#### HONORS & AWARDS

#### 2021

Preseason Second Team All-America (Perfect Game)
Preseason Second Team All-America (CB Newspaper)
Preseason All-Big 12 Team

#### 2020

Second Team All-America (CB Newspaper) Academic All-Big 12 Second Team Preseason All-Big 12 Team

#### 2019

Freshman All-America Second Team (D1Baseball) Big 12 All-Freshman Team 2019 All-Lubbock Regional Team

	2020 Game-By <sub>-</sub> Game Stats																			
Date Feb 14 Feb 22 Feb 29 Mar 06	Opponent HOUSTON BAPTIST vs Stanford at Florida State RICE	GS	3.0 4.0 3.2 3.0	0 2 4 0	R 0 0 1	ER 0 0 1	BB 0 0 0	SO 5 6 5 5	2B 0 0 1	3B 0 0 0	HR 0 0 0	WP 0 0 0	BK 0 0 0	HBP 1 0 0	IBB 0 0 0	Score 5-1 7-2 6-5 7-1	₩-L 0-0 0-0 0-0 0-0	Sv 1 2 2 3	0.00 0.00 0.84 0.66	NP 33 58 69 39
Mar 08	RICE		2.0	1	0	0	0	2	0	0	0	0	0	0	0	7-6	1-0	3	0.57	32
Totals		0	15.2	7	1	1	1	23	1	0	0	0	0	1	0	32-15	1-0	3	0.57	_

						201	9 Gan	1e-By_	Game S	Stats										
Date Feb 24	Opponent <b>KENTUCKY</b>	GS	1.0	H <b>0</b>	R <b>0</b>	ER 0	BB <b>0</b>	SO 2	2B <b>0</b>	3B <b>0</b>	HR 0	WP 0	BK <b>0</b>	HBP	IBB 0	Score 19-4	W-L <b>0-0</b>	Sv 0	ERA <b>0.00</b>	NP 11
Mar 02 Mar 05	vs Mississippi State at San Diego State		2.0 2.0	2	1	1	0	3 5	0	0	0	1	0	0	0	2-4 5-1	0-0 1-0	0	3.00 1.80	28 32
Mar 08	WICHITA STATE		2.0	1	1	1	1	2	Ŏ	Ŏ	1	Ō	Ŏ	Ŏ	Ŏ	12-2	1-0	Ŏ	2.57	24
Mar 15 Mar 21	at Texas MICHIGAN	*	2.1 5.0	3	1	1	0	3 7	0	0	1	0	0	0	0	3-4 11-2	1-0 2-0	0	1.93 1.88	26 56
Mar 30 Apr 05	at K-State-1 KANSAS	*	6.0 7.0	6	3	3	2	3	1	0	1	1	0	0	0	11-4 5-4	3-0 3-0	0	2.66 3.29	82 76
Apr 13	at West Virginia	*	4.2	7	3	3	2	5	2	Õ	Ŏ	Ŏ	Õ	Õ	Ó	3-4	3-0	Ŏ	3.66	103
Apr 19 Apr 26	BAYLOR OKLAHOMA STATE	*	6.0 5.1	5	2	1	3	5 8	1	0	0	2 1	0	0	0	3-2 12-4	3-0 4-0	0	3.32 3.74	98 97
May 03	at Oklahoma	*	3.2	5	4	4	5	2	Ŏ	Ŏ	1	2	Ŏ	Ŏ	Ŏ	10-6	4-0	Ŏ	4.21	70
May 07 May 16	FIU-1 TCU	*	1.0 7.0	7	0	0	2	8	1	0	0	0	0	0	0	9-6 1-3	4-0 4-0	0	4.12 3.60	16 96
May 22 May 31	vs Kansas State ARMY	*	5.0 7.0	5 3	3	3	2	3 7	0	0	1	1	0	0	0	7-4 11-2	5-0 6-0	0	3.75 3.36	70 99
Jun 07	OKLAHOMA STATE	*	5.0	4	3	2	1	9	1	0	1	1	Ŏ	Ó	Ŏ	8-6	7-0	Ŏ	3.38	81
<u>Jun 15</u> Totals	vs Michigan	12	3.0 75.0	69	34	30	27	<u>2</u> 84	11	1	8	12	0	2	1	<u>3-5</u> 135-67	7-1 7-1	0	3.60 3.60	<u>61</u> -

	Career Stats																						
Year	era	W-l	app	gs	cg	sho	SV	ip	h	r	er	bb	SO	2b	3b	hr	bf	bavg	wp	hbp	bk	sfa	sha
2019	4.03	7-2	19	13	0	0/0	0	76.0	74	38	34	28	84	12	1	8	323	.260	12	2	0	4	4
2020	0.57	1-0	5	0	0	0/0	3	15.2	7	1	1	1	23	1	0	0	55	.132	0	1	0	0	0
TOTAL	3.44	8-2	24	13	0	0/0	3	91.2	81	39	35	29	107	13	1	8	378	.240	12	3	0	4	4







# MASON MONTGOMERY

LEFT-HANDED PITCHER Sophomore | L/L | 6-2 | 185 Leander, TX | Leander HS

#### CAREER HIGHS:

#### HONORS & AWARDS

2020

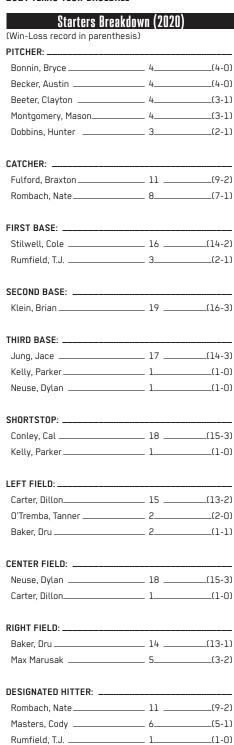
Academic All-Big 12 First Team

	2020 Game-By <sub>-</sub> Game Stats																			
Date Feb 16	Opponent NORTHERN COLORA	GS.	IP 4.0	H	R	ER	ВВ	SQ	2B	3B	HR 1	WP	BK	HBP 1	IBB	Score	W-L	Sv	ERA	NP 66
Feb 16 Feb 25	NORTHERN COLORA SOUTHERN	*	4.0 5.0	3	0	0	3	ე 7	1	0	0	0	0	0	0	13-2	2-0	0	4.50 2.00	66 75
Mar 03	UNLV	*	5.0	ğ	1	1	ž	3	Ó	Ŏ	Ŏ	1	Ŏ	Ŏ	Ŏ	11-2	3-0	Ŏ	1.93	87
Mar 10	vs Mississippi State	*	4.0	4	3	3	2	5	1	0	0	0	0	0	0	3-6	3-1	0	3.00	74
Totals	• •	4	18.0	12	6	6	7	20	2	0	1	2	0	1	0	41-13	3-1	0	3.00	_

	Career Stats																						
Year	era	w-l	app	gs	cg	sho	SV	ip	h	r	er	bb	SO	2b	3b	hr	bf	bavg	wp	hbp	bk	sfa	sha
2019	5.14	3-1	12	9	0	0/0	0	35.0	32	25	20	26	24	5	0	1	163	.254	2	7	0	1	3
2020	3.00	3-1	4	4	0	0/0	0	18.0	12	6	6	7	20	2	0	1	73	.185	2	1	0	0	0
TOTAL	4.42	6-2	16	13	0	0/0	0	53.0	44	31	26	33	44	7	0	2	236	.230	4	8	0	1	3

mtu\_baseball 15

#### 2021 TEXAS TECH BASEBALL



Fulford, Braxton \_\_\_\_\_\_ 1\_\_\_\_(1-0)

		C.	ame-By-Ga	ime Sta	rters Rv	Position	(2020)_			
Date	Opponent	C	аше-пу-ос 1В	2B	3В ЗВ	SS	LF	CF	RF	DH
2/14	Houston Baptist	Fulford	Stilwell	Klein	Jung	Conley	Carter	Neuse	Marusak	Rombach
2/15	Houston Baptist	Rombach	Stilwell	Klein	Jung	Conley	Carter	Neuse	Baker	Masters
2/15	Northern Colorado	Fulford	Rumfield	Klein	Jung	Conley	Carter	Neuse	Baker	Rombach
2/16	Northern Colorado	Rombach	Rumfield	Klein	Jung	Conley	Carter	Neuse	Baker	Masters
2/21	vs. Tennessee	Fulford	Rumfield	Klein	Jung	Conley	Carter	Neuse	Baker	Rombach
2/22	vs. Stanford	Fulford	Stilwell	Klein	Jung	Conley	Carter	Neuse	Baker	Rombach
2/23	vs. Houston	Rombach	Stilwell	Klein	Jung	Conley	O'Tremba	Neuse	Baker	Rumfield
2/25	Southern	Fulford	Stilwell	Klein	Jung	Conley	O'Tremba	Neuse	Baker	Rombach
2/26	Southern	Rombach	Stilwell	Klein	Jung	Kelly	Carter	Neuse	Baker	Fulford
2/28	vs. FAU	Fulford	Stilwell	Klein	Jung	Conley	Carter	Neuse	Baker	Rombach
2/29	at Florida State	Fulford	Stilwell	Klein	Kelly	Conley	Carter	Neuse	Baker	Rombach
3/1	at Florida State	Rombach	Stilwell	Klein	Jung	Conley	Carter	Neuse	Baker	Masters
3/3	UNLV	Fulford	Stilwell	Klein	Neuse	Conley	Baker	Carter	Marusak	Rombach
3/4	UNLV	Rombach	Stilwell	Klein	Jung	Conley	Carter	Neuse	Baker	Masters
3/6	Rice	Fulford	Stilwell	Klein	Jung	Conley	Carter	Neuse	Baker	Rombach
3/7	Rice	Fulford	Stilwell	Klein	Jung	Conley	Carter	Neuse	Baker	Rombach
3/8	Rice	Rombach	Stilwell	Klein	Jung	Conley	Carter	Neuse	Marusak	Masters
3/10	vs. Miss. State	Fulford	Stilwell	Klein	Jung	Conley	Baker	Neuse	Marusak	Rombach
3/11	vs. Miss. State	Rombach	Stilwell	Klein	Jung	Conley	Carter	Neuse	Marusak	Masters
3/13	West Virginia									
3/14	West Virginia									
3/15	West Virginia									
3/17	at New Mexico									
3/18	at New Mexico									
3/20	Minnesota									
3/21	Minnesota									
3/22	Minnesota									
3/24	Oregon									
3/25	Oregon									
3/27	Kansas State									
3/28	Kansas State									
3/29	Kansas State									
4/1	at UTSA									
4/3	at Oklahoma State									
4/4	at Oklahoma State									
4/5	at Oklahoma State									
4/7	vs. Abilene Christian									
4/9	Oklahoma									
4/10	Oklahoma									
4/10	Oklahoma									
4/11	New Mexico									
4/13	New Mexico									
4/14	at Baylor									
4/17	at Baylor									
4/19	at Baylor									
4/19	at Kansas									
4/25	at Kansas at Kansas									
4/25	at Kansas at Kansas									
4/28	at Kansas at Albilene Christian									
	at Albilene Unristian Texas									
5/1										
5/2	Texas									
5/3	Texas									
5/5	at Dallas Baptist									
5/14	at TCU									
5/15	at TCU									
5/16	at TCU									

16 attu\_baseball

		Pow	o Du Con	na Ctarte	ro Du Del	ting Ouds	( <u>ე</u> იეი)			
Date	Opponent	Leadoff	<u>e-By-Gar</u> 2nd	1 <b>e Start</b> ( 3rd	ers By Bat Cleanup	<u>ting Urde</u> 5th	6th	7th	8th	9th
2/14	Houston Baptist	Marusak	Conley	Neuse	Klein	Fulford	Jung	Stilwell	Rombach	Carter
2/14	Houston Baptist	Baker	Masters	Neuse	Klein	Stilwell	Jung	Rombach	Conley	Carter
2/15	Northern Colorado	Baker	Conley	Klein	Rumfield	Neuse	Jung	Rombach	Carter	Fulford
2/16	Northern Colorado	Baker	Conley	Klein	Rumfield	Neuse	Jung	Rombach	Carter	Masters
2/21	vs. Tennessee	Baker	Conley	Klein	Rumfield	Neuse	Jung	Rombach	Carter	Fulford
2/22	vs. Stanford	Baker	Jung	Stilwell	Rombach	Klein	Neuse	Fulford	Conley	Carter
2/23	vs. Houston	Baker	Jung	Stilwell	Rombach	Klein	Neuse	Rumfield	O'Tremba	Conley
2/25	Southern	Baker	Klein	Stilwell	Rombach	Neuse	Jung	Fulford	O'Tremba	Conley
2/26	Southern	Baker	Klein	Siilwell	Rombach	Neuse	Jung	Fulford	Kelly	Carter
2/28	vs. FAU	Baker	Klein	Stilwell	Rombach	Neuse	Jung	Fulford	Conley	Carter
2/29	at Florida State	Baker	Neuse	Klein	Stilwell	Rombach	Kelly	Fulford	Conley	Carter
3/1	at Florida State	Baker	Neuse	Klein	Stilwell	Masters		Rombach	Conley	Carter
3/3	UNLV	Baker	Neuse	Klein	Stilwell	Rombach	Jung Fulford	Marusak		Carter
3/4	UNLV	Baker	Nuese	Klein	Stilwell	Masters			Conley	Carter
							Jung	Rombach	Conley	
3/6	Rice	Baker	Neuse	Klein	Stilwell	Jung	Rombach	Conley	Fulford	Carter
3/7	Rice	Baker	Neuse	Klein	Stilwell	Jung	Rombach	Conley	Fulford	Carter
3/8	Rice	Neuse	Conley	Klein	Stilwell	Jung	Rombach	Masters	Marusak	Carter
3/10	vs. Miss. State	Baker	Neuse	Klein	Stilwell	Jung	Rombach	Conley	Fulford	Marusak
3/11	vs. Miss. State	Marusak	Conley	Klein	Stilwell	Masters	Neuse	Rombach	Kelly	Carter
3/13	West Virginia									
3/14	West Virginia									
3/15	West Virginia									
3/17	at New Mexico									
3/18	at New Mexico									
3/20	Minnesota									
3/21	Minnesota									
3/22	Minnesota									
3/24	Oregon									
3/25	Oregon									
3/27	Kansas State									
3/28	Kansas State									
3/29	Kansas State									
4/1	at UTSA									
4/3	at Oklahoma State									
4/4	at Oklahoma State									
4/5	at Oklahoma State									
4/7	vs. Abilene Christian									
4/9	Oklahoma									
4/10	Oklahoma									
4/11	Oklahoma									
4/13	New Mexico									
4/14	New Mexico									
4/17	at Baylor									
4/18	at Baylor									
4/19	at Baylor									
4/24	at Kansas									
4/25	at Kansas									
4/26	at Kansas									
4/28	at Abilene Christian									
5/1	Texas									
5/2	Texas									
5/3	Texas									
5/5	at Dallas Baptist									
5/14	at TCU									
5/15	at TCU									
5/16	at TCU									

	kdown (2020)	
(Win-Loss record in parenth		
LEADOFF:		
Baker, Dru		
Marusak, Max	2	(1-1)
Neuse, Dylan	1	(1-0)
2ND SPOT:		
Neuse, Dylan		
Conley, Cal Klein, Brian	6	(4-2)
Jung, Jace		(3-0)
Masters, Cody	1	(1-0)
3RD SPOT:		
Klein, Brian	12	(9-3)
Stilwell. Cole	5	(5-0)
Klein, Brian Stilwell, Cole Neuse, Dylan	2	(2-0)
CLEANUP:		
Stilwell, Cole	9	(7-2)
Rombach, Nate	5	(5-0)
Rumfield, T.J.	3	(2-1)
Klein, Brian	2	(2-0)
5TH SPOT:		
Neuse, Dylan		
Jung, Jace	4	(3-1)
Masters, Cody	3	(2-1)
Klein, Brian	2	(2-0)
Rombach, Nate		
Stilwell, Cole	1	(1-0)
Fulford, Braxton	1	(1-0)
6TH SPOT:		
Jung, Jace	10	(9-1)
Jung, Jace Rombach, Nate Neuse, Dylan	4	(3-1)
Neuse, Dylan	3	(2-1)
Kelly, Parker Fulford, Braxton	1	(1-U)
Fultora, Braxton	1	(1-U)
7TH SPOT:		
Fulford, Braxton		
Conley, Cal		
Stilwell, Cole	3 1	(1-0)
Rumfield, T.J.		
Marusak, Max	1	(1-0)
Masters, Cody		
8TH SPOT:		
Conley, Cal	7	(7-0)
Carter, Dillon	3	(2-1)
Fulford, Braxton		
O'Tremba, Tanner	2	(2-0)
Kelly, Parker	2	(1-1)
Rombach, Nate	1	(1-0)
Marusak, Max	1	(1-0)
9TH SPOT:		
Carter, Dillon Fulford, Braxton	13	(12-1)
Fulford, Braxton	2	(1-1)
Coney, Cal Masters, Cody Marusak, Max	2	(2-0)
Masters, Cody	1	(1-0)
Marusak, Max	1	(0-1)

# 2021 TEXAS TECH BASEBALL

	Ţ	eam Game Highs (2020)
BATTING		am oumo nigno (2020)
	46	vs Northern Colorado (Feb 15, 2020
		vs Houston Baptist (Feb 15, 2020
		vs Northern Colorado (Feb 15, 2020
		vs Houston Baptist (Feb 15, 2020
		(4 games
		vs Rice (Mar 07, 2020
		vs Houston Baptist (Feb 15, 2020
		vs Houston Baptist (Feb 15, 2020
		vs Northern Colorado (Feb 15, 2020
		vs Rice (Mar 07, 2020
		at Florida State (Feb 29, 2020
		(4 games
		vs Northern Colorado (Feb 15, 2020
		vs Northern Colorado (Feb 16, 2020
		vs Rice (Mar 08, 2020
		vs Houston Baptist (Feb 15, 2020
		vs Northern Colorado (Feb 15, 2020
		(5 games
		vs Northern Colorado (Feb 15, 2020
		vs UNLV (Mar 03, 2020
		at Florida State (Feb 29, 2020
		vs Rice (Mar 08, 2020
		vs UNLV (Mar 03, 2020
		vs FAU (Feb 28, 2020 at Tallahassee, Fla.
		(6 games
DPs turned:	2	vs Rice (Mar 08, 2020
PITCHING		at Florida State (Feb 29, 2020
Innings pitched:	11.0	at Florida State (Feb 29, 2020)
		vs Rice (Mar 08, 2020
		vs Rice (Mar 07, 2020
		vs Rice (Mar 07, 2020
		vs Rice (Mar 08, 2020
		at Florida State (Feb 29, 2020
		vs Rice (Mar 07, 2020
		vs Rice (Mar 07, 2020
•		vs Houston Baptist (Feb 15, 2020
		vs Southern (Feb 26, 2020
		vs Rice (Mar 07, 2020
		vs Tennessee (Feb 21, 2020 at Round Rock,TX
Wild pitches:		vs Rice (Mar 08, 2020

		IIIUIVIUUAI VAIIIE NIYIIS (ZUZU)
BATTING		
At bats:	6 .	(8 games )
		Nate Rombach vs Houston Baptist (Feb 15, 2020)
		Dylan Neuse vs Northern Colorado (Feb 15, 2020)
		Cal Conley vs Northern Colorado (Feb 15, 2020)
		Dylan Neuse vs Northern Colorado (Feb 15, 2020)
		Nate Rombach vs Houston Baptist (Feb 15, 2020)
Noubles:	— , .	Nate Kombach vs Hodston Baptist (1 es 15, 2020)
		(8 games )
		Nate Rombach vs Houston Baptist (Feb 15, 2020)
Total bases:	」	Nate Rombach vs Houston Baptist (Feb 15, 2020)
		Nate Rombach vs Houston Baptist (Feb 15, 2020) Braxton Fulford vs Southern (Feb 26, 2020)
		Max Marusak vs Houston Baptist (Feb 14, 2020)
		Dru Baker at Florida State (Feb 29, 2020)
		(4 games )
		(13 games )
		Dylan Neuse vs Rice (Mar 07, 2020)
		Dylan Neuse vs Rice (Mar 08, 2020)
		Cole Stilwell vs Houston Baptist (Feb 15, 2020)
		Nate Rombach vs Northern Colorado (Feb 15, 2020)
		Dillon Carter vs Northern Colorado (Feb 15, 2020)
		(5 games )
Runners LOB:	6 .	(4 games )
FIELDING		
		Braxton Fulford vs Stanford (Feb 22, 2020 at Round Rock,TX)
	16.	Braxton Fulford vs Rice (Mar 06, 2020)
		Cal Conley vs UNLV (Mar 03, 2020)
Errors:	2 .	
Passed balls:	1.	$_{}$ (6 games )
PITCHING		
Innings pitched:	6.0.	(4 games )
Runs allowed:	6 .	Bryce Bonnin vs Rice (Mar 07, 2020)
Earned runs:	6 .	Bryce Bonnin vs Rice (Mar 07, 2020)
Walks allowed:	4 .	Jon Barrera vs Northern Colorado (Feb 15, 2020)
	4 .	Austin Becker at Florida State (Mar 01, 2020)
		Austin Becker vs Rice (Mar 08, 2020)
		Clayton Beeter vs Rice (Mar 06, 2020)
		Bryce Bonnin at Florida State (Feb 29, 2020)
		Bryce Bonnin vs Rice (Mar 07, 2020)
		Hunter Dobbins vs Mississippi State (Mar 11, 2020 at Biloxi,
Miss.)		
Doubles allowed: _	3 .	Bryce Bonnin vs Rice (Mar 07, 2020)
		Austin Becker vs Houston Baptist (Feb 15, 2020)
		Hunter Dobbins vs Southern (Feb 26, 2020)
		Connor Queen vs Rice (Mar 07, 2020)
		Clayton Beeter vs Tennessee (Feb 21, 2020 at Round
Rock,TX)		.,
	2 .	Clayton Beeter vs Houston Baptist (Feb 14, 2020)
		Austin Becker vs Houston (Feb 23, 2020 at Round Rock,TX)
		Austin Becker at Florida State (Mar 01, 2020)

				TEXAS TECH H	OME RUNS (2021	0)					
No.	Player (#)	GM#	Date	Opponent	Pitcher		Inn.	Outs	Count	Score	Final
1.	Rombach, N.	2	Feb 15	Houston Baptist	S. Klimeck	3	2	1	2-1	7-0	W 24-3
2.	Masters, C.	2	Feb 15	Houston Baptist	S. Klimeck	3	2	2	3-1	10-0	W 24-3
3.	Jung, J.	2	Feb 15	Houston Baptist	J. Roblyer	2	3	1	2-1	13-0	W 24-3
4.	Rombach, N.	2	Feb 15	Houston Baptist	J. Roblyer	1	3	1	2-0	15-0	W 24-3
5.	Conley, C.	2	Feb 15	Houston Baptist	J. Roblyer	1	3	1	3-1	16-0	W 24-3
6.	Rombach, N.	2	Feb 15	Houston Baptist	K. Newcomb	3	6	1	2-1	20-1	W 24-3
7.	Kelly, P.	2	Feb 15	Houston Baptist	K. Newcomb	1	6	1	1-0	23-1	W 24-3
8.	Jung, J.	3	Feb 15	Northern Colorado	COLEHOWER, S	2	1	2	1-0	2-1	W 22-4
9.	Conley, C.*	3	Feb 15	Northern Colorado	COLEHOWER, S	1	2	0	3-2	5-1	W 22-4
10.	Klein, B.	3	Feb 15	Northern Colorado	COLEHOWER, S	1	2	0	1-2	6-1	W 22-4
11.	Rombach, N.	3	Feb 15	Northern Colorado	FALCO, P	3	2	1	2-2	7-1	W 22-4
12.	Rombach, N.	4	Feb 16	Northern Colorado	SOFONIA, C	3	5	0	1-1	11-2	W 14-3
13.	Stilwell, C.	6	Feb. 22	Stanford	Matthews, Q.	1	1	2	1-2	1-2	W, 7-2
14.	Baker, D.	7	Feb. 23	Houston	Pettitte, J.	1	1	0	0-0	1-1	W, 3-2
15.	Rombach	8	Feb 25.	Southern	Bohannon, J.	3	1	1	1-1	3-0	W, 13-2
16.	Masters	10	Feb. 28	Florida Atlantic	Schuler, M.	2	9	1	0-0	7-1	W, 7-1
17.	Baker, D.	11	Feb. 29	Florida State	Messick, P.	1	9	1	1-2	5-5	W, 6-5
18.	Stilwell, C.	12	March 1	Florida State	Grady, C.	1	2	0	1-1	1-0	W, 4-3
19.	Conley, C.	12	March 1	Florida State	Hare, D.	1	7	0	3-1	3-3	W, 4-3
20.	Jung, J.	14	March 4	UNLV	Balko, T.	3	3	1	1-1	4-0	W, 11-3
21.	Jung, J.	14	March 4	UNLV	King, H.	1	7	0	1-1	6-3	W, 11-3
22.	Masters, C.	14	March 4	UNLV	Spooner, B.	2	8	0	1-1	11-3	W, 11-3
23.	Neuse, D.	16	March 7	Rice	Larzabal, J.	0	7	0	3-2	12-10	W, 19-12

<sup>\*</sup>Denotes Inside-The-Park HR

HOME RUN BREAKDOWN (2020)	1.7
at Home	17
on the Road	3
at Neutral Site	3
vs. RHP	14
vs. LHP	<sub></sub> 9
vs. LIII	/
vs. Big 12 Teams	0
vs. Non-Conference Teams	23
with 0 outs	9
	11
with 2 outs	3
	12
	4
	7
Grand Slam	
Inside-the-Park HR	1
February	17
	6
April	0
May	0
June	0
	0
in 1st inning	4
	6
	4
in 4th inning	0
in 5th inning	1
	2
in 7th inning	3
	1
	2
in extra innings	0
Leadoff hitter	2
2-Hole	2
3-Hole	2
	2
5-Hole	1
6-Hole	
7-Hole	
8-Hole	
9-Hole	
Pinch hitter	I
to Left Field	0
to Left Center	
To Centerfield	
To Right Center	
To Right Field	
To riight heta	
Day Games	21
Night Games	
Starters	11
Relievers	12
To tie the game	
To put Tech ahead	
Walkoff HR	0
To leadoff a game	
To leadoff an inning	6
Pagerd with UP	11 0
Record with HR Record without HR	
Necora Without Hill	01



#### Season Stats (2020)

Record: 16-3 Home: 11-0 Away: 2-0 Neutral: 3-3 Big 12: 0-0

Player	avg	gp-gs	ab	r	h	2b	3b	hr	rbi	tb	slg%	bb	hp	so	gdp	ob%	sf	sh	sb-att	ро	а	e	fld%
Parker Kelly	.429	13-3	21	8	9	1	0	1	3	13	.619	1	0	3	0	.455	0	0	0-0	4	10	0	1.000
T.J. Rumfield	.417	9-4	24	6	10	3	0	0	3	13	.542	3	0	2	0	.481	0	0	0-0	24	0	0	1.000
Brian Klein	.391	19-19	69	20	27	10	0	1	13	40	.580	15	0	9	2	.494	1	0	0-0	22	38	0	1.000
Cal Conley	.371	18-18	70	15	26	8	1	3	24	45	.643	8	2	11	1	.444	1	0	5-5	32	34	3	.957
Dylan Neuse	.355	19-19	76	22	27	5	1	1	12	37	.487	12	0	12	0	.438	1	0	12-12	15	4	1	.950
Cole Stilwell	.345	17-16	55	15	19	6	0	2	18	31	.564	14	3	10	2	.500	0	0	0-2	112	12	2	.984
Tanner O'Tremba	.313	9-2	16	5	5	3	1	0	2	10	.625	1	0	6	0	.333	1	0	1-1	3	1	0	1.000
Nate Rombach	.308	19-19	65	20	20	4	1	6	27	44	.677	12	5	17	1	.440	2	0	0-0	67	7	0	1.000
Max Marusak	.286	7-5	21	3	6	0	0	0	6	6	.286	1	0	7	0	.318	0	1	3-4	3	1	0	1.000
Dillon Carter	.280	18-16	50	12	14	3	1	0	4	19	.380	13	3	7	2	.448	1	2	7-8	28	0	1	.966
Dru Baker	.266	17-16	64	13	17	3	2	2	8	30	.469	14	0	13	3	.392	1	0	3-4	31	3	0	1.000
Jace Jung	.264	19-16	53	16	14	4	1	4	23	32	.604	18	0	15	2	.438	2	1	1-1	9	25	7	.829
Bo Willis	.250	6-0	4	2	1	0	0	0	0	1	.250	1	0	2	0	.400	0	0	0-0	6	0	1	.857
Jared Cushing	.250	5-0	4	1	1	0	0	0	0	1	.250	1	0	2	0	.400	0	0	0-0	1	3	0	1.000
Braxton Fulford	.227	15-12	44	6	10	2	0	0	11	12	.273	11	1	16	0	.379	2	0	0-0	137	16	0	1.000
Cody Masters	.194	14-6	31	13	6	2	0	3	11	17	.548	2	4	12	0	.316	1	0	1-1	3	0	0	1.000
Kurt Wilson	1.000	4-0	1	0	1	0	0	0	1	1	1.000	1	0	0	0	1.000	0	0	0-0	1	3	0	1.000
Totals	.319	19	668	177	213	54	8	23	166	352	.527	128	18	144	13	.434	13	4	33-38	507	167	16	.977
Opponents	.213	19	628	68	134	28	3	11	63	201	.320	68	13	222	8	.302	3	2	9-12	479	137	30	.954

LOB - Team (175), Opp (139). DPs turned - Team (10), Opp (18). IBB - Team (3), Klein, B. 2, Fulford, B. 1, Opp (1). Picked off - Rombach, N. 1.

#### (All games Sorted by Earned run avg)

Player	era	w-I	app gs	cg	sho	sv	ip	h	r	er	bb	so	2b	3b	hr	b/avg	wp	hp	bk s	sfa s	sha
Riley Ramsey	0.00	0-0	2 0	0	0/0	0	1.1	1	0	0	0	2	0	0	0	.200	1	0	0	0	0
Micah Dallas	0.57	1-0	5 0	0	0/0	3	15.2	7	1	1	1	23	1	0	0	.132	0	1	0	0	0
Andrew Devine	1.23	1-0	6 0	0	0/0	1	7.1	4	1	1	2	10	0	0	1	.160	0	0	0	0	0
Hunter Dobbins	1.35	2-0	6 3	0	0/0	o	20.0	17	3	3	5	25	2	1	0	.230	1	0	0	0	0
Connor Queen	1.50	0-0	3 0	0	0/0	0	6.0	5	1	1	1	1	0	1	0	.238	0	0	0	0	0
Jakob Brustoski	1.80	1-1	7 0	0	0/0	o	10.0	5	3	2	4	13	2	0	0	.147	2	1	0	0	0
Clayton Beeter	2.14	2-1	4 4	0	0/0	0	21.0	13	7	5	4	33	2	0	3	.169	2	1	0	0	0
Mason Montgomery	3.00	3-1	4 4	0	0/0	o	18.0	12	6	6	7	20	2	0	1	.185	2	1	0	0	0
Eli Riechmann	3.00	0-0	5 0	0	0/0	0	6.0	6	2	2	1	6	2	0	0	.261	1	0	0	0	0
Ryan Sublette	3.86	2-0	6 0	0	0/0	0	9.1	7	4	4	5	15	3	0	0	.194	4	1	0	0	0
John McMillon	3.86	1-0	7 0	0	0/0	0	9.1	9	4	4	8	20	3	0	0	.250	4	2	0	1	0
Kurt Wilson	4.50	0-0	5 0	0	0/0	0	8.0	6	4	4	4	7	1	0	1	.231	1	2	0	1	2
Brandon Hendrix	6.00	0-0	5 0	0	0/0	0	6.0	7	4	4	1	5	0	0	1	.269	1	0	0	0	0
Austin Becker	6.08	1-0	5 4	0	0/0	o	13.1	9	10	9	14	11	2	1	1	.191	3	4	0	1	0
Bryce Bonnin	7.36	2-0	4 4	0	0/0	0	14.2	19	13	12	6	27	6	0	2	.297	1	0	0	0	0
Jon Barrera	13.50	0-0	2 0	0	0/0	o	2.0	3	3	3	5	3	1	0	0	.333	1	0	0	0	0
Tyler Hamilton	18.00	0-0	1 0	0	0/0	0	1.0	4	2	2	0	1	1	0	1	.571	0	0	0	0	0
Totals	3.36	16-3	19 19	0	0/0	4	169.0	134	68	63	68	222	28	3	11	.213	24	13	0	3	2
Opponents	8.34	3-16	19 19	0	0/0	3	159.2	213	177	148	128	144	54	8	23	.319	20	18	3	13	4

PB - Team (6), Fulford, B. 4, Rombach, N. 2, Opp (3). Pickoffs - Team (1), Rombach, N. 1, Opp (1). SBA/ATT - Rombach, N. (5-6), Fulford, B. (4-6), Becker, A. (3-3), Dobbins, H. (1-2), Dallas, M. (2-2), McMillon, J. (1-1), Beeter, C. (0-1), Brustoski (1-1), Bonnin, B. (1-1), Riechmann (0-1).

**20** attu\_baseball

# T

#### Conference Stats (2019)

Record: 16-8 Home: 9-3 Away: 7-5 Big 12: 16-8

Player	avg	gp-gs	ab	r	h	2b	3b	hr	rbi	tb	slg%	bb	hp	so	gdp	ob%	sf	sh	sb-att	ро	а	е	fld%
Facendo, Doug	.500	6-0	4	0	2	0	0	0	2	2	.500	1	0	2	0	.500	1	0	0-0	1	0	0	1.000
Holt, Gabe	.353	24-24	116	20	41	7	0	1	11	51	.440	8	2	11	2	.402	1	0	5-6	42	1	1	.977
Warren, Cameron	.347	24-24	95	25	33	9	1	5	22	59	.621	12	3	11	1	.432	1	0	1-1	224	10	0	1.000
O'Tremba, Tanner	.333	7-4	18	1	6	3	0	0	3	9	.500	3	1	8	0	.455	0	0	0-0	6	1	0	1.000
Jung, Josh	.322	24-24	87	24	28	11	0	6	23	57	.655	28	2	17	4	.496	0	0	1-1	24	71	3	.969
Fulford, Braxton	.316	24-21	76	14	24	3	1	1	13	32	.421	9	4	28	3	.416	0	4	0-0	209	21	3	.987
Klein, Brian	.299	24-24	97	18	29	10	1	0	19	41	.423	18	0	14	0	.398	3	0	0-0	29	68	0	1.000
Stilwell, Cole	.299	19-18	67	11	20	4	0	0	13	24	.358	11	4	13	1	.427	0	1	1-1	0	0	0	.000
Masters, Cody	.293	21-13	58	2	17	3	0	1	12	23	.397	2	1	14	0	.328	0	2	1-1	11	1	1	.923
Baker, Dru	.275	17-8	40	6	11	1	0	0	3	12	.300	0	2	9	0	.310	0	2	1-1	9	24	0	1.000
Neuse, Dylan	.250	23-23	88	21	22	2	1	4	18	38	.432	20	1	23	0	.391	1	0	6-7	42	4	1	.979
Marusak, Max	.250	18-8	40	5	10	1	1	0	5	13	.325	4	0	12	1	.318	0	0	3-5	17	0	1	.944
Wilson, Kurt	.208	10-6	24	3	5	0	0	1	4	8	.333	6	1	5	0	.387	0	0	1-1	8	2	0	1.000
Kelly, Parker	.191	15-14	47	8	9	3	0	1	2	15	.319	5	2	21	2	.296	0	1	0-0	3	25	2	.933
Minzey, Mason	.167	5-3	6	0	1	0	0	0	0	1	.167	1	0	3	0	.286	0	0	0-0	13	1	0	1.000
Murrell, Easton	.143	7-2	7	3	1	0	0	0	0	1	.143	3	0	1	0	.400	0	0	0-0	2	3	2	.714
Totals	.298	24	870	161	259	57	5	20	150	386	.444	131	23	192	14	.401	7	10	20-24	649	257	16	.983
Opponents	.233	24	782	93	182	32	5	13	84	263	.336	97	14	232	27	.325	8	8	22-28	640	217	23	.974

LOB - Team (240), Opp (167). DPs turned - Team (30), Opp (18). IBB - Team (8), Jung, J. 4, Warren, C. 3, Neuse, D. 1, Opp (5). Picked off - Holt, G. 1.

#### (Big 12 games only Sorted by Earned run avg)

Player	era	w-l	app gs	cg	sho	sv	ip	h	r	er	bb	so	2b	3b	hr	b/avg	wp	hp	bk s	sfa s	sha_
Queen, Connor	0.00	1-0	3 0	0	0/0	0	6.2	4	0	0	2	3	0	0	0	.174	0	0	0	0	0
Garlett, Trey	0.00	0-0	1 0	0	0/0	0	1.0	1	0	0	1	1	0	0	0	.250	1	0	0	0	0
Keesee, Ryan	0.00	0-0	1 0	0	0/0	0	1.0	0	0	0	0	1	0	0	0	.000	0	0	0	0	0
Montgomery, Mason	1.50	0-0	2 1	0	0/0	0	6.0	1	1	1	5	5	0	0	0	.056	1	1	0	0	0
Floyd, Taylor	1.90	1-1	10 0	0	0/0	1	23.2	16	5	5	7	36	3	0	1	.198	0	1	0	1	3
Haveman, Dane	2.57	1-1	11 0	0	0/0	0	14.0	20	7	4	5	21	2	1	0	.345	1	2	0	2	0
Bonnin, Bryce	2.65	2-0	4 3	0	0/0	0	17.0	12	6	5	11	20	5	0	0	.207	0	1	0	0	0
Kilian, Caleb	2.70	7-0	8 8	1	1/1	0	50.0	38	15	15	11	42	5	1	4	.217	1	5	0	0	2
Beeter, Clayton	2.70	0-1	7 0	0	0/1	3	6.2	3	3	2	10	16	2	1	0	.130	2	0	0	0	0
Dobbins, Hunter	3.86	1-0	4 0	0	0/0	0	4.2	4	2	2	2	4	1	0	1	.222	1	0	0	0	0
Dallas, Micah	4.07	2-0	8 7	0	0/0	0	42.0	44	20	19	20	41	9	0	4	.277	6	0	0	2	3
McMillon, John	5.00	1-3	7 0	0	0/0	0	18.0	11	12	10	13	26	1	1	1	.169	0	0	1	0	0
Lanning, Erikson	6.48	0-1	5 5	0	0/0	0	16.2	20	13	12	4	5	3	1	0	.308	0	3	1	2	0
Wilson, Kurt	7.36	0-1	3 0	0	0/0	0	3.2	3	4	3	2	3	1	0	0	.231	2	1	0	0	0
Freeman, Caleb	8.10	0-0	2 0	0	0/0	0	3.1	4	3	3	1	5	0	0	2	.286	0	0	0	0	0
Sublette, Ryan	9.00	0-0	2 0	0	0/0	0	2.0	1	2	2	3	3	0	0	0	.200	1	0	0	1	0
Totals	3.45	16-8	24 24	1	2/1	4	216.1	182	93	83	97	232	32	5	13	.233	16	14	2	8	8
Opponents	5.91	8-16	24 24	1	1/0	4	213.1	259	161	140	131	192	57	5	20	.298	22	23	4	7	10

PB - Team (5), Fulford, B. 5, Opp (7). Pickoffs - Team (0), Opp (1). SBA/ATT - Fulford, B. (20-25), McMillon, J. (7-8), Dallas, M. (3-5), Lanning, E. (2-3), Beeter, C. (3-3), Kilian, C. (2-3), Minzey, M. (2-2), Haveman, D. (2-2), Bonnin, B. (2-2), Montgomery (0-1), Sublette, R. (1-1).

MITU\_BASEBALL

# T

					Ga	me-By	/-Gai	me O	ffensi	ve Sta	ats (	2020	)										
Date	Opponent	ab	r	h	rbi	2b	3b	hr	tb	bb	ibb	sb	CS	hbp	sac	sf	gdp	k	ро	а	е	lob	avg
Feb 14	HOUSTON BAPTIST	30	5	7	3	1	0	0	8	7	0	3	0	1	1	0	0	11	27	8	0	10	.233
Feb 15	HOUSTON BAPTIST	38	24	19	24	3	1	7	45	4	0	2	0	5	0	0	1	2	21	5	0	5	.382
Feb 15	NORTHERN COLORAD	46	22	26	22	5	0	4	43	12	0	2	0	5	0	3	0	7	27	10	1	20	.456
Feb 16	NORTHERN COLORAD	30	14	11	14	4	0	1	18	10	1	4	0	2	0	0	0	5	21	6	0	10	.438
Feb 21	vs Tennessee	31	2	6	2	1	0	0	7	4	0	2	0	0	0	1	1	13	24	7	0	7	.394
Feb 22	vs Stanford	33	7	11	5	3	1	1	19	4	0	1	0	0	1	1	1	5	27	5	1	8	.385
Feb 23	vs Houston	35	3	8	3	1	1	1	14	6	1	2	0	0	0	0	1	8	30	8	0	9	.362
Feb 25	SOUTHERN	39	13	13	13	5	1	1	23	6	0	2	0	0	0	0	0	14	27	14	1	8	.358
Feb 26	SOUTHERN	34	10	10	9	2	0	0	12	11	0	1	1	1	0	0	0	3	27	7	1	12	.351
Feb 28	vs FAU	37	7	12	6	2	0	1	17	5	0	1	1	2	0	0	1	9	27	8	3	10	.348
Feb 29	at Florida State	43	6	9	5	3	0	1	15	5	0	1	0	0	1	0	0	19	33	9	1	10	.333
Mar 01	at Florida State	31	4	7	4	3	0	2	16	6	0	1	1	0	0	1	1	7	27	8	1	7	.326
Mar 03	UNLV	34	11	14	9	3	0	0	17	6	0	2	0	0	0	2	3	5	27	18	2	7	.332
Mar 04	UNLV	40	11	17	10	5	1	3	33	6	1	2	0	0	0	0	2	3	27	10	0	11	.339
Mar 06	RICE	30	7	9	7	3	0	0	12	7	0	0	1	0	0	2	0	6	27	5	0	8	.337
Mar 07	RICE	38	19	16	19	5	2	1	28	12	0	2	0	1	0	2	1	3	27	7	1	10	.343
Mar 08	RICE	37	7	10	7	4	1	0	16	11	0	4	0	0	0	1	1	4	33	15	2	12	.338
Mar 10	vs Mississippi State	32	3	3	2	0	0	0	3	3	0	1	0	0	0	0	0	12	24	10	1	5	.326
Mar 11	vs Mississippi State	30	2	5	2	1	0	0	6	3	0	0	1	1	1	0	0	8	24	7	1	6	.319
Totals		668	177	213	166	54	8	23	352	128	3	33	5	18	4	13	13	144	507	167	16	175	.319

22 mattu\_baseball



					Game	-Bv-G	ame P	itching	u Stat	s (20)	20)								
Date	Opponent	ip	h	r	er	bb	SO	2b	3b	hr	wp	bk	hbp	dp	ibb	score	W-l	SV	era
Feb 14	HOUSTON BAPTIST	9.0	2	1	1	1	11	1	0	0	2	0	1	0	0	5-1	1-0	1	1.00
Feb 15	HOUSTON BAPTIST	7.0	8	3	3	2	8	1	1	1	1	0	0	0	0	24-3	2-0	1	2.25
Feb 15	NORTHERN COLORAD	9.0	4	4	4	6	15	1	0	1	1	0	0	0	0	22-4	3-0	1	2.88
Feb 16	NORTHERN COLORAD	7.0	3	3	3	1	9	0	0	2	1	0	1	1	0	14-3	4-0	1	3.09
Feb 21	vs Tennessee	8.0	8	6	6	5	12	2	0	3	1	0	0	1	0	2-6	4-1	1	3.83
Feb 22	vs Stanford	9.0	6	2	2	1	15	1	0	1	0	0	0	0	0	7-2	5-1	2	3.49
Feb 23	vs Houston	10.0	6	2	2	4	14	3	0	0	3	0	2	1	1	3-2	6-1	2	3.20
Feb 25	SOUTHERN	9.0	6	2	2	4	10	1	0	1	0	0	0	1	0	13-2	7-1	2	3.04
Feb 26	SOUTHERN	9.0	10	3	3	3	13	0	1	1	0	0	1	1	0	10-3	8-1	2	3.04
Feb 28	vs FAU	9.0	2	1	0	2	13	0	0	0	1	0	0	0	0	7-1	9-1	2	2.72
Feb 29	at Florida State	11.0	13	5	4	4	19	3	0	0	2	0	1	0	0	6-5	10-1	2	2.78
Mar 01	at Florida State	9.0	2	3	3	6	11	0	0	1	1	0	3	1	0	4-3	11-1	3	2.80
Mar 03	UNLV	9.0	6	2	2	3	5	0	0	0	1	0	0	1	0	11-2	12-1	3	2.74
Mar 04	UNLV	9.0	8	3	3	3	10	0	0	0	1	0	0	1	0	11-3	13-1	3	2.76
Mar 06	RICE	9.0	6	1	0	1	17	1	0	0	0	0	1	0	0	7-1	14-1	4	2.57
Mar 07	RICE	9.0	19	12	12	4	14	6	1	0	2	0	1	0	0	19-12	15-1	4	3.17
Mar 08	RICE	11.0	6	6	4	10	11	2	0	0	4	0	2	2	0	7-6	16-1	4	3.18
Mar 10	vs Mississippi State	8.0	9	6	6	4	8	3	0	0	1	0	0	0	0	3-6	16-2	4	3.35
Mar 11	vs Mississippi State	8.0	10	3	3	4	7	3	0	0	2	0	0	0	0	2-3	16-3	4	3.36
Totals		169.0	134	68	63	68	222	28	3	11	24	0	13	10	1	177-68	16-3	4	3.36

#### Texas Tech Career Highs

Hits: 3, 6 times

Doubles: 2 [t-6th], at New Mexico, Apr 03, 2019
Triples: 1 [t-2nd], vs West Virginia, May 25, 2019; Houston Baptist, Feb 15, 2020; UNLV, Mar 04, 2020
Home runs: 1, 5 times

Total bases: 6, Wichita State, Mar 09, 2019 RBI: 3, Wichita State, Mar 10, 2019

Runs scored: 4 [t-4th], Kentucky, Feb 24, 2019 Walks: 3 [t-3rd], vs Houston, Feb 23, 2020 Hit by pitch: 1, 4 times

Hit by pitch: 1, 4 times
Struck out: 4 [t-1st], at Florida State, Feb 29, 2020
Sac files: 1 [t-4th], Oregon, Feb 15, 2019; Wichita State, Mar 10, 2019; UNLV, Mar 03, 2020
Sac bunts: 1 [t-3rd], Kansas, Apr 05, 2019; Baylor, Apr 18, 2019
At bats: 6 [t-7th], 6 times
Stolen bases: 1, 6 times
Caught stealing: 1 [t-2nd], New Mexico State, Feb 26, 2019; at Florida State, Mar 01, 2020
Field chances: 6, Kansas, Apr 05, 2019; New Mexico State, Feb 26, 2019; Wichita State, Mar 10, 2019
Putouts: 4, at Texas, Mar 15, 2019; Houston Baptist, Feb 15, 2020
Assists: 5, at Texas, Mar 16, 2019

Barrera I

Innings pitched: 1.0, Northern Colorado, Feb 15, 2020; Rice, Mar 08, 2020 Walks allowed: 4, Northern Colorado, Feb 15, 2020 Strikeouts: 2, Northern Colorado, Feb 15, 2020 Batters faced: 10, Northern Colorado, Feb 15, 2020

Innings pitched: 4.1, at Florida State, Mar 01, 2020 Walks allowed: 4, at Florida State, Mar 01, 2020; Rice, Mar 08, 2020

Strikeouts: 5, at Florida State, Mar 01, 2020 Batters faced: 22, at Florida State, Mar 01, 2020

Innings pitched: 2.0, vs Houston, Feb 23, 2020; vs FAU, Feb 28, 2020 Walks allowed: 1, 4 times Strikeouts: 4, vs Houston, Feb 23, 2020

Batters faced: 7, 4 times
Field chances: 1, at Florida State, Mar 01, 2020; UNLV, Mar 04, 2020
Assists: 1, at Florida State, Mar 01, 2020; UNLV, Mar 04, 2020

Hits: 2, 4 times
Doubles: 1, Houston Baptist, Feb 14, 2020; Northern Colorado, Feb 15, 2020; Stanford, Feb 22, 2020
Triples: 1 [t-2nd], Rice, Mar 08, 2020
Total bases: 3, Northern Colorado, Feb 15, 2020; Rice, Mar 08, 2020
RBI: 2, Northern Colorado, Feb 16, 2020

RBI: 2, Northern Colorado, Feb 16, 2020
Runs scored: 2, 4 times
Walks: 2, vs FAU, Feb 28, 2020; Rice, Mar 07, 2020
Hit by pitch: 2 [t-2nd], Northern Colorado, Feb 15, 2020
Struck out: 2, at Tennessee, Feb 21, 2020
Sac files: 1 [t-4th], UNLV, Mar 03, 2020
Sac burts: 1 [t-3rd], Stanford, Feb 22, 2020; vs Mississisppi State, Mar 11, 2020
At bats: 4, 7 times
Stolen bases: 1, 7 times
Caught stealing: 1 [t-2nd], Rice, Mar 06, 2020
Field chances: 4, at Florida State, Mar 01, 2020; Rice, Mar 08, 2020
Putouts: 4, at Florida State, Mar 01, 2020; Rice, Mar 08, 2020

Conley, (

Hits: 5 [t-1st], Northern Colorado, Feb 15, 2020
Doubles: 1, 8 times
Triples: 1 [t-2nd], Rice, Mar 07, 2020
Home runs: 1, Houston Baptist, Feb 15, 2020; Northern Colorado, Feb 15, 2020; at Florida State, Mar 01, 202
Total bases: 9 [t-10th], Northern Colorado, Feb 15, 2020
RBI: 5, Rice, Mar 07, 2020
Runs scored: 3, Northern Colorado, Feb 15, 2020
Walks: 2, Northern Colorado, Feb 15, 2020
Hit by pitch: 1, Northern Colorado, Feb 16, 2020; Rice, Mar 07, 2020
Sturck out: 2 4 times

Hit by pitch: 1, Northern Colorado, Feb 16, 2020; Ri Struck out: 2, 4 times Sac flies: 1 [t-4th], Rice, Mar 07, 2020 At bats: 6 [t-7th], Northern Colorado, Feb 15, 2020 Stolen bases: 1, 5 times Field chances: 12, UNLV, Mar 03, 2020 Putouts: 4, Northern Colorado, Feb 16, 2020 Assists: 8 [t-1st], UNLV, Mar 03, 2020

Innings pitched: 7.0 [t-4th], Kansas, Apr 05, 2019; TCU, May 16, 2019; Army, May 31, 2019 Walks allowed: 5 [t-6th], at Oklahoma, May 03, 2019 Strikeouts: 9 [t-8th], Oklahoma State, Jun 07, 2019 Batters faced: 29 [t-3rd], Kansas, Apr 05, 2019 Field chances: 2, 5 times

Putouts: 1, Kansas, Apr 05, 2019; at Oklahoma, May 03, 2019; Houston Baptist, Feb 14, 2020 Assists: 2, vs Mississippi State, Mar 02, 2019; TCU, May 16, 2019; vs K-State, May 22, 2019 Runners CS: 1, Oklahoma State, Jun 07, 2019; at Oklahoma, May 03, 2019; TCU, May 16, 2019

Innings pitched: 2.2, Rice, Mar 08, 2020

Walks allowed: 1, Rice, Mar 08, 2020; vs Mississippi State, Mar 11, 2020 Strikeouts: 2, 4 times

Batters faced: 10, Rice, Mar 08, 2020 Field chances: 2, vs FAU, Feb 28, 2020 Putouts: 1, vs FAU, Feb 28, 2020

Assists: 1, vs Houston, Feb 23, 2020; vs FAU, Feb 28, 2020

Hits: 5 [t-1st], Northern Colorado, Feb 15, 2020

Hits: 5 [t-1st], Northern Colorado, Feb 15, 2020
Doubles: 1, 8 times
Triples: 1 [t-2nd], Rice, Mar 07, 2020
Home runs: 1, Houston Baptist, Feb 15, 2020; Northern Colorado, Feb 15, 2020; at Florida State, Mar 01, 202
Total bases: 9 [t-10th], Northern Colorado, Feb 15, 2020
RBI: 5, Rice, Mar 07, 2020
Runs scored: 3, Northern Colorado, Feb 15, 2020
Walks: 2, Northern Colorado, Feb 15, 2020
Walks: 2, Northern Colorado, Feb 15, 2020

walks: 2, Nothern Colorado, Feb 15, 2020 Hit by pitch: 1, Northern Colorado, Feb 16, 2020; Rice, Mar 07, 2020 Struck out: 2, 4 times Sac flies: 1 [L4th], Rice, Mar 07, 2020 At bats: 6 [L7th], Northern Colorado, Feb 15, 2020 Stolen bases: 1, 5 times

Field chances: 12, UNLV, Mar 03, 2020 Putouts: 4, Northern Colorado, Feb 16, 2020 Assists: 8 [t-1st], UNLV, Mar 03, 2020

Innings pitched: 7.0 [t-4th], Kansas, Apr 05, 2019; TCU, May 16, 2019; Army, May 31, 2019 Walks allowed: 5 [t-6th], at Oklahoma, May 03, 2019 Strikeouts: 9 [t-8th], Oklahoma State, Jun 07, 2019 Batters faced: 29 [t-3rd], Kansas, Apr 05, 2019 Field chances: 2, 5 times Putouts: 1, Kansas, Apr 05, 2019; at Oklahoma, May 03, 2019; Houston Baptist, Feb 14, 2020 Assists: 2, vs Mississippi State, Mar 02, 2019; TCU, May 16, 2019; vs K-State, May 22, 2019 Runners CS: 1, Oklahoma State, Jun 07, 2019; at Oklahoma, May 03, 2019; TCU, May 16, 2019

Devine, A

Innings pitched: 2.2, Rice, Mar 08, 2020 Walks allowed: 1, Rice, Mar 08, 2020; vs Mississippi State, Mar 11, 2020

Strikeouts: 2, 4 times

Batters faced: 10, Rice, Mar 08, 2020 Field chances: 2, vs FAU, Feb 28, 2020 Putouts: 1, vs FAU, Feb 28, 2020 Assists: 1, vs Houston, Feb 23, 2020; vs FAU, Feb 28, 2020

Dobbins H

Innings pitched: 6.0, vs West Virginia, May 25, 2019; UNLV, Mar 04, 2020; vs Mississippi State, Mar 11, 2020 Walks allowed: 2, at New Mexico, Apr 03, 2019; vs Michigan, Jun 21, 2019; Southern, Feb 26, 2020 Strikeouts: 10 [t-3rd], Southern, Feb 26, 2020 Batters faced: 26, vs Mississippi State, Mar 11, 2020 Field chances: 2, vs West Virginia, May 25, 2019; vs Mississippi State, Mar 11, 2020 Putouts: 1, vs Mississippi State, Mar 11, 2020 Assists: 2, vs West Virginia, May 25, 2019 Runners CS: 1, Rice, Mar 08, 2020

Hits: 3, Baylor, Apr 20, 2019

Doubles: 1, 13 times Triples: 1 [t-2nd], Maine, Feb 17, 2018; at Oklahoma, May 04, 2019

Home runs: 2 (E-2nd), Oregon, Feb 16, 2019 Total bases: 8, Oregon, Feb 16, 2019 RBI: 4, TCU, May 18, 2019 Runs scored: 3, at K-State, Mar 30, 2019 Walks: 4 [t-1st], Southern, Feb 26, 2020

Hit by pitch: 2 [t-2nd], Kansas, Apr 06, 2019 Struck out: 3 [t-9th], 7 times Sac flies: 2 [t-1st], Wichita State, Mar 10, 2019 Sac bunts: 2 [t-1st], at Dallas Baptist, Jun 01, 2019 At bats: 6 [t-7th], Rice, Mar 07, 2020 Stolen bases: 1, Northeastern, Mar 24, 2018

Caught stealing: 1 [t-2nd], West Virginia, Mar 31, 2018 Field chances: 26 [1st], TCU, May 16, 2019 Putouts: 20 [1st], TCU, May 16, 2019

Runners CS: 2 [t-1st], vs West Virginia, May 25, 2018; vs West Virginia, May 23, 2019

Innings pitched: 1.0, Houston Baptist, Feb 15, 2020 Strikeouts: 1, Houston Baptist, Feb 15, 2020 Batters faced: 7, Houston Baptist, Feb 15, 2020

Jung Ja

Hits: 2, 5 times
Doubles: 2 [t-6th], Northern Colorado, Feb 16, 2020
Triples: 1 [t-2nd], Stanford, Feb 22, 2020
Home runs: 2 [t-2nd], UNLV, Mar 04, 2020
Total bases: 8, UNLV, Mar 04, 2020
RBI: 5, Houston Baptist, Feb 15, 2020
Runs scored: 3, Northern Colorado, Feb 15, 2020; Rice, Mar 07, 2020
Walks: 3 [t-3rd], Rice, Mar 07, 2020; Rice, Mar 08, 2020
Struck out: 2, Northern Colorado, Feb 15, 2020; at Tennessee, Feb 21, 2020; Southern, Feb 25, 2020
Sac flies: 1 [t-4th], Northern Colorado, Feb 15, 2020; Rice, Mar 06, 2020
Sac bunts: 1 [t-3rd], at Florida State, Feb 29, 2020
At bats: 5, Northern Colorado, Feb 15, 2020; vs Houston, Feb 23, 2020; UNLV, Mar 04, 2020
Stolen bases: 1, Houston Baptist, Feb 14, 2020
Field chances: 8, Rice, Mar 08, 2020
Putouts: 4, Rice, Mar 08, 2020

Putouts: 4, Rice, Mar 08, 2020 Assists: 4, Houston Baptist, Feb 14, 2020

#### Texas Tech Career Highs

Doubles: 2 [t-6th], Wichita State, Mar 10, 2019
Home runs: 1, TCU, May 17, 2019; Houston Baptist, Feb 15, 2020
Total bases: 6, Houston Baptist, Feb 15, 2020
RBI: 2, Houston Baptist, Feb 15, 2020
Runs scored: 2, Wichita State, Mar 10, 2019; TCU, May 18, 2019; Houston Baptist, Feb 15, 2020

Runs scored: 2, Wichita State, Mar 10, 2019; TCU, May 18, 2019; Houston Baptist, Feb 15, 2020 Walks: 1, 7 times Hit by pitch: 1, Wichita State, Mar 10, 2019; TCU, May 16, 2019; TCU, May 18, 2019 Struck out: 3 [t-9th], at West Virginia, Apr 14, 2019; Baylor, Apr 18, 2019; Oklahoma State, Apr 26, 2019 Sac bunts: 1 [t-3rd], at Oklahoma, May 03, 2019 At bats: 6 [t-7th], Baylor, Apr 18, 2019 Innings pitched: 1.0, K-State, Apr 14, 2018 Walks allowed: 1, K-State, Apr 14, 2018 Batters faced: 4, at Kansas, Apr 08, 2018; K-State, Apr 14, 2018 Field chances: 8, DBU, May 08, 2018 Fegon, Feb 17, 2019 Putouts: 8, DBU, May 08, 2018 Assists: 5, at West Virginia, Apr 14, 2019

Marusak, M

Hits: 3, Kansas, Apr 05, 2019 Doubles: 1, Baylor, Apr 19, 2019 Triples: 1 [t-2nd], 4 times

Home runs: 1, vs New Mexico State, Apr 09, 2019
Total bases: 4, vs New Mexico State, Apr 09, 2019; Wichita State, Mar 09, 2019; Michigan, Mar 22, 2019

Runs scored: 2 5 times

Walks: 1, 9 times

Walks: 1, 9 times
Hit by pitch: 1, vs West Virginia, May 25, 2019
Struck out: 4 [t-1st], Houston Baptist, Feb 14, 2020
Sac flies: 1 [t-4th], Kentucky, Feb 24, 2019
Sac bunts: 1 [t-3rd], UTRGV, Apr 30, 2019; Houston Baptist, Feb 14, 2020
At bats: 6 [t-7th], Kentucky, Feb 24, 2019
Stolen bases: 1, 13 times
Caught stealing: 1 [t-2nd], Kansas, Apr 05, 2019; at K-State, Mar 30, 2019; vs Mississippi State, Mar 11, 202
Field chances: 5, Kansas, Apr 06, 2019
Putouts: 5, Kansas, Apr 06, 2019
Assists: 1, Organo, Feb 15, 2019: New Marico State, Feb 26, 2019: Rice, Mar 07, 2020

Assists: 1, Oregon, Feb 15, 2019; New Mexico State, Feb 26, 2019; Rice, Mar 07, 2020

#### Masters (

Hits: 4 [t-6th], at Kansas, Apr 07, 2018 Doubles: 1, 14 times Triples: 1 [t-2nd], at Oklahoma State, May 17, 2018; vs Arkansas, Jun 17, 2019 Home runs: 2 [t-2nd], Wichita State, Mar 09, 2019 Total bases: 8, Wichita State, Mar 09, 2019 RBI: 4, Houston Baptist, Feb 15, 2020; Wichita State, Mar 09, 2019

Runs scored: 3, Houston Baptist, Feb 15, 2020; Northeastern, Mar 23, 2018 Walks: 2, 8 times

Walks: 2, 6 times Hit by pitch: 1, 10 times Struck out: 2, 12 times Sac flies: 1 [t-4th], 5 times Sac bunts: 1 [t-3rd], 5 times At bats: 5, 7 times

Stolen bases: 1, 8 times Field chances: 6, at Baylor, Mar 18, 2018 Putouts: 6, at Baylor, Mar 18, 2018

Assists: 1, Oklahoma State, Apr 26, 2019

#### Montgomery

Innings pitched: 5.0, 6 times

Walks allowed: 5 [t-6th], at Texas, Mar 17, 2019
Strikeouts: 7, Southern, Feb 25, 2020; Wichita State, Mar 10, 2019
Batters faced: 22, Wichita State, Mar 10, 2019
Field chances: 2, UTRGV, Apr 30, 2019; at Texas, Mar 17, 2019
Putouts: 1, UNLV, Mar 03, 2020
Assists: 2, at Texas, Mar 17, 2019

Runners CS: 1, vs New Mexico State, Apr 09, 2019; Kentucky, Feb 24, 2019; at Texas, Mar 17, 2019

#### Murrell, E

Hits: 2, Army, May 31, 2019
Doubles: 1, Stetson, Mar 25, 2019; Army, May 31, 2019
Home runs: 1, vs Arkansas, Jun 17, 2019
Total bases: 4, vs Arkansas, Jun 17, 2019
RBI: 1, vs Arkansas, Jun 17, 2019; vs Michigan, Jun 21, 2019; vs K-State, May 22, 2019
Runs scored: 1, 8 times

Walks: 2, vs Michigan, Jun 21, 2019; vs West Virginia, May 25, 2019
Hit by pitch: 1, Wichita State, Mar 08, 2019; vs K-State, May 22, 2019; Army, May 31, 2019
Struck out: 2, vs Mississippi State, Mar 02, 2019

Sac bunts: 1 [t-3rd], vs Arkansas, Jun 17, 2019 At bats: 4, Oklahoma State, Jun 07, 2019; Stetson, Mar 25, 2019 Field chances: 8, Army, May 31, 2019 Putouts: 2, at K-State, Mar 31, 2019

Assists: 7 [t-3rd], Army, May 31, 2019

Hits: 5 [t-1st], Northern Colorado, Feb 15, 2020 Doubles: 1, 17 times

Doubles: 1, 17 times
Triples: 1, 18 times
Triples: 1, 18 times
Triples: 1, 18 times
Triples: 1, 18 times
Total bases: 8, Baylor, Apr 20, 2019; Kentucky, Feb 23, 2019; Wichita State, Mar 09, 2019
RBI: 6, 18 times
Triples: 1, 18 times
Triples

Innings pitched: 3.2, at Kansas, Apr 06, 2018 Walks allowed: 4, vs TCU, May 23, 2018 Strikeouts: 3, vs TCU, May 23, 2018; at Oklahoma State, Jun 08, 2019; vs Michigan, Jun 15, 2019 Batters faced: 19, at Kansas, Apr 06, 2018 Field chances: 2, Southern, Feb 25, 2020

Putouts: 1, 6 times Assists: 1, 5 times

Innings pitched: 1.0, Northern Colorado, Feb 15, 2020 Strikeouts: 2, Northern Colorado, Feb 15, 2020 Batters faced: 3, Northern Colorado, Feb 15, 2020

Innings pitched: 1.2, Southern, Feb 26, 2020 Walks allowed: 1, Southern, Feb 26, 2020 Strikeouts: 2, Houston Baptist, Feb 15, 2020; Southern, Feb 26, 2020; Rice, Mar 07, 2020

Batters faced: 7, Southern, Feb 26, 2020; vs Mississippi State, Mar 10, 2020 Field chances: 1, Southern, Feb 26, 2020; vs Mississippi State, Mar 10, 2020 Assists: 1, Southern, Feb 26, 2020; vs Mississippi State, Mar 10, 2020 Runners CS: 1, vs Mississippi State, Mar 10, 2020

Hits: 3, Houston Baptist, Feb 15, 2020

Doubles: 1, 4 times

Doubles: 1, 4 times
Triples: 1 [t-2nd], Rice, Mar 07, 2020
Homer runs: 3 [1st], Houston Baptist, Feb 15, 2020
Total bases: 12 [2nd], Houston Baptist, Feb 15, 2020
Runs scored: 4 [t-4th], Houston Baptist, Feb 15, 2020
Runs scored: 4 [t-4th], Houston Baptist, Feb 15, 2020
Walks: 3 [t-3rd], UNLV, Mar 04, 2020
Hit by pitch: 2 [t-2nd], Northern Colorado, Feb 15, 2020
Struck out: 3 [t-9th], Southern, Feb 25, 2020; ws Mississippi State, Mar 10, 2020
Sac flies: 1 [t-4th], at Tennessee, Feb 21, 2020; Rice, Mar 08, 2020
At bats: 5, Southern, Feb 25, 2020; at Florida State, Feb 29, 2020
Field chances: 13, Southern, Feb 26, 2020
Putouts: 10, Southern, Feb 26, 2020
Assists: 3, Southern, Feb 26, 2020
Runners CS: 1, Rice, Mar 08, 2020

Hits: 3, 5 times

Doubles: 2 [t-6th], Southern, Feb 25, 2020; at Florida State, Feb 29, 2020

Triples: 1 [t-2nd], vs Kansas, May 24, 2019

Home runs: 2 [t-7nd], at New Mexico, Apr 02, 2019

Total bases: 8, at New Mexico, Apr 02, 2019

RBI: 4, at Florida State, Feb 29, 2020

Runs scored: 3, Rice, Mar 07, 2020; Kansas, Apr 07, 2019

Walks: 3 [t-3rd], at Duke, 4/16/19

Hit by pitch: 2 [t-7nd], Houston Baptist, Feb 15, 2020; Oklahoma State, Apr 28, 2019

Struck out: 3 [1-9th], vs Houston, Feb 23, 2020; at New Mexico, Apr 03, 2019; vs K-State, May 22, 2019

Sac bunts: 1 [t-3rd], Kansas, Apr 05, 2019

At bats: 6 [t-7th], at Florida State, Feb 29, 2020; at K-State, Mar 30, 2019

Stolen bases: 1, Oklahoma State, Apr 28, 2019

Caught stealing: 1 [t-2nd], Southern, Feb 26, 2020; vs FAU, Feb 28, 2020

Field chances: 13, UNLV, Mar 03, 2020

Putouts: 11, at Florida State, Feb 29, 2020

Assists: 3, UNLV, Mar 03, 2020

Runners CS: 1, Oregon, Feb 15, 2019

Innings pitched: 4.1, vs West Virginia, May 25, 2019
Walks allowed: 5 [t-6th], vs TCU, May 23, 2018
Strikeouts: 5, vs Houston, Feb 23, 2020; at DBU, Apr 10, 2018
Batters faced: 20, San Diego, May 01, 2018
Field chances: 2, at Arkansas, Apr 24, 2018; South Alabama, Mar 04, 2018
Putouts: 1, South Alabama, Mar 04, 2018
Assists: 2, at Arkansas, Apr 24, 2018

Wilso

Hits: 3, UTRGV, May 01, 2019
Doubles: 1, at UTSA, Feb 26, 2018; Oklahoma State, Jun 07, 2019; UTRGV, May 01, 2019
Triples: 1 [t-2nd], South Alabama, Mar 02, 2018
Home runs: 1, 5 times
Total bases: 7, UTRGV, May 01, 2019
RBI: 3, Oklahoma State, Jun 09, 2019; UTRGV, May 01, 2019; vs Kansas, May 24, 2019
Runs scored: 3, UTRGV, May 01, 2019
Walks: 3 [t-3rd], at Oklahoma, May 03, 2019
Hit by pitch: 1, South Alabama, Mar 03, 2018; TCU, May 16, 2019
Struck out: 3 [t-9th], South Alabama, Mar 03, 2018; at Kentucky, Mar 10, 2018; at Louisville, Mar 14, 2018
Sac flies: 1 [t-4th], South Alabama, Mar 04, 2018; vs Kansas, May 24, 2019



#### The Last Time Texas Tech.. \_12 games (Feb. 22-Mar. 8, 2020) \_12 games (Feb. 22-Mar. 8, 2020) \_\_\_vs. West Virginia, 0-2 (May 25, 2019) \_vs. #3 Indiana, 0-1 (February 14, 2014) Won 5 or more consecutive games Was shutout Was shutout on Opening Day \_ Won 6 or more consecutive games \_12 games (Feb. 22-Mar. 8, 2020) vs. West Virginia, 0-1 (March 29, 2018) Won 8 or more consecutive games . Was shutout at home . Was shutout at home by a Big 12 opponent\_ Was shutout on the road \_\_\_\_\_ vs. West Virginia, 0-1 (March 29, 2018) at West Virginia (Apr. 12, 2019) Won 10 or more consecutive games \_12 games (Feb. 22-Mar. 8, 2020) . 16 games (April 13-May 22, 2002) Won 16 or more consecutive games Was shutout on the road by a Big 12 opponent \_\_ \_at West Virginia (Apr. 12, 2019) Won 5 or more consecutive home games \_ Won 6 or more consecutive home games \_ \_12 games (June 9, 2019-March 8, 2020) \_12 games (June 9, 2019-March 8, 2020) Was shutout on a neutral field \_\_\_\_\_\_vs. West Virginia, 0-2 (May 25, 2019) Was shutout against a midweek opponent at home \_\_vs. Abilene Christian, 0-1 (March 25, 1963) Won 8 or more consecutive home games \_ . 12 games (June 9, 2019-March 8, 2020) Was shutout against a midweek opponent on the road \_\_\_\_at North Texas, 0-5 (March 16, 1987) Won 10 or more consecutive home games \_ Won 14 or more consecutive home games \_ \_12 games (June 9, 2019-March 8, 2020) \_\_\_\_14 games (Feb. 16-March 25, 2018) Was shutout against a non-conference opponent on a neutral site \_\_\_ vs. Texas A&M, 0-9 (March 3, 2017) Won 21 or more consecutive home games\_ 21 games (February 5-April 4, 1999) Run-ruled an opponent\_ \_\_ 14-3, 7 inn. vs. Northern Colorado (Feb. 16, 2020) Won 24 or more consecutive home games Run-ruled an opponent at home \_\_\_\_\_\_ Run-ruled a Big 12 opponent at home\_\_ 14-3, 7 inn. vs. Northern Colorado (Feb. 2020) \_\_\_\_13-3, 7 inn. vs. #18 Baylor (April 20, 2019) 24 games (February 22-April 26, 1996) \_\_\_\_6 games (March 17-26, 2017) \_\_\_\_6 games (March 17-26, 2017) 9 games (March 23-April 20, 1997) Won 5 or more consecutive road games \_\_ Run-ruled an opponent on the road\_ \_ 15-5, 7 inn. at #16 Oklahoma State (April 10, 2016) Run-ruled a Big 12 opponent on the road \_\_\_\_ 15-5, 7 inn. at #16 Oklahoma State (April 10, 2016) Was run-ruled \_\_\_\_\_ 2-12, 7 inn. vs. TCU (May 23, 2018) Won 6 or more consecutive road games \_\_ Won 7 or more consecutive road games \_\_ 1-17, 7 inn. vs. Texas (April 24, 2016) 1-17, 7 inn. vs. Texas (April 24, 2016) 2-12, 8 inn. at Kansas State (April 7, 2013) Won 8 or more consecutive road games\_ 9 games (March 23-April 20, 1997) Was run-ruled at home. Was run-ruled by a Big 12 opponent at home \_ Was run-ruled on the road \_\_ Won 9 or more consecutive road games 9 games (March 23-April 20, 1997) Won 5 or more consecutive conference games \_ 8 games (Apr. 19-May 5) Was run-ruled by a Big 12 opponent on the road. 3-17, 7 inn. at Kansas (April 8, 2018) \_\_ 8 games (Apr. 19-May 5) \_\_ 8 games (Apr. 19-May 5) Won 6 or more consecutive conference games \_ Won 7 or more consecutive conference games \_ Played in 14 or more innings \_ . 14 innings, vs. TCU (L, 1-3) (May 16, 2019) Played in 15 or more innings 16 innings, vs. Abilene Christian (W, 6-5) (March 3, 2015) Played in 16 or more innings 16 innings, vs. Abilene Christian (W, 6-5) (March 3, 2015) Played in 17 or more innings 17 innings, at Southeastern Oklahoma (L, 1-2) (April 18, 1966) Won 8 or more consecutive conference games. 8 games (Apr. 19-May 5) . 11 games (March 20-April 22, 2016) Won 11 or more consecutive conference games. \_\_5 games (April 19-April 28, 2019) 7 games (March 30-April 21, 2018) Won 5 or more consecutive conference home games. vs. HBU. Northern Colo.: 24-3 (7), 22-4 (Feb. 15, 2020) Won both games of a doubleheader \_ Won 6 or more consecutive conference home games\_ Won 7 or more consecutive conference home games. 7 games (March 30-April 21, 2018) Shutout opponent in both games of a doubleheader\_\_\_vs. Northern Illinois: 8-0, 5-0 (February 20, 2015) Won 8 or more consecutive conference home games. Won 9 or more consecutive conference home games. 9 games (April 11-May 17, 2014) Lost both games of a doubleheader \_ at #4 Nebraska: 3-4 (11 inn.), 4-14 (7 inn.) (April 29, 2006) Was shutout in both games of a doubleheader \_ \_\_\_\_\_vs. #2 Texas: 0-4, 0-10 (April 3, 2004) 9 games (April 11-May 17, 2014) \_\_vs. #2 Texas: 0-4, 0-10 (April 3, 2004) Won 10 or more consecutive conference home games. 10 games February 26-May 14, 1999) \_vs. Rice (March 5-8, 2020) \_ vs. Rice (March 5-8, 2020) Swept a 3-game series at home Swept a 3-game series at home vs. non-conference opponent \_\_\_\_ 7 games (May 1, 2016-March 19, 2017) Won 5 or more consecutive conference road games\_ Won 6 or more consecutive conference road games. 7 games (May 1, 2016-March 19, 2017) Swept a 3-game series on the road\_\_\_\_ \_ at Oklahoma (May 3-5, 2019) \_\_\_vs. #16 Oklahoma State (April 26-28, 2019) \_\_\_\_\_ at Oklahoma (May 3-5, 2019) Won 7 or more consecutive conference road games. 7 games (May 1, 2016-March 19, 2017) Swept a 3-game Big 12 series at home \_\_\_ Swept a 3-game Big 12 series on the road\_ Swept a midweek series at home \_6 games (May 1, 2019-March 4, 2020) \_6 games (May 1, 2019-March 4, 2020) \_\_\_ 7 games (March 21-April 18, 2017) Swept a midweek series at home \_\_\_\_\_\_ 2 games, vs. UNLV (March 3-4, 2020) Swept a midweek series on the road\_\_\_\_\_\_ 2 games, at San Diego State (Mar. 5-6, 2019) Swept a midweek series at a neutral site\_\_\_\_ 2 games, vs. UTSA in San Angelo DH (April 5, 2011) Won 5 or more consecutive midweek games Won 6 or more consecutive midweek games \_ Won 7 or more consecutive midweek games. Swept a four-game series against a ranked opponent \_\_\_\_\_vs. Northeastern (March 23-25, 2018) Swept a four-game series against a ranked opponent \_\_\_\_vs. No. 11 South Alabama (March 2-4, 2018) Swept a road series against a ranked opponent \_\_\_\_vs. No. 2 games, at #9 Florida State (Feb. 29-March 1, 2020) Won 8 or more consecutive midweek games 8 games (May 10, 2011-March 21, 2012) Won 5 or more consecutive midweek home games\_ \_6 games (May 1, 2019-March 4, 2020) Won 10 or more consecutive midweek home games\_ .10 (March 12, 2013-March 18, 2014) Was swept in a 3-game series at home \_\_\_\_\_\_vs. #8 TCU (March 4-6, 2011) Was swept in a 3-game series at home vs. non-conference opponent\_\_\_\_vs. #8 TCU (March 4-6, 2011) \_14 (May 18, 2004-March 29, 2006) Won 11 or more consecutive midweek home games. Was swept in a 3-game series on the road \_\_\_\_\_\_at #30 Cal State Fullerton (March 6-8, 2015) Was swept in a 3-game Big 12 series at home \_\_\_\_\_vs. #19 Oklahoma State (May 11-13, 2007) Was swept in a 3-game Big 12 series on the road \_\_\_\_\_at K-State (April 5-7, 2013) Won 5 or more consecutive midweek road/neutral site games \_\_\_\_ 9 games (March 22, 2011-March 6, 2012) Lost 5 or more consecutive midweek road/neutral site games \_ \_\_ 5 games (March 25-May 15, 2013) Lost 5 or more consecutive games 9 games (April 2-20, 2013) 9 games (April 2-20, 2013) Swept 3 or more Big 12 series in a season\_\_\_\_\_ Swept 4 or more Big 12 series in a season\_\_\_\_\_ Lost 6 or more consecutive games \_4, 2016 (vs. OU, vs. KSU, at OSU) Lost 7 or more consecutive games \_\_\_ 9 games (April 2-20, 2013) Lost 8 or more consecutive games \_ Lost 9 or more consecutive games \_ 9 games (April 2-20, 2013) 9 games (April 2-20, 2013) Lost 10 or more consecutive games 11 games (April 12-28, 1985) Lost 11 or more consecutive games \_11 games (April 12-28, 1985) Swept Baylor in a 3-game series at home Swept Baylor in a 3-game series on the road\_\_\_\_ Lost 5 or more consecutive home games 9 games (March 24-April 7, 1987) Lost 6 or more consecutive home games \_ Lost 7 or more consecutive home games \_ 9 games (March 24-April 7, 1987) 9 games (March 24-April 7, 1987) Was swept by Baylor in a 3-game series at home\_ Was swept by Baylor in a 3-game series on the road \_\_\_\_ Lost 8 or more consecutive home games 9 games (March 24-April 7, 1987) 9 games (March 24-April 7, 1987) Swept Kansas in a 3-game series at home Lost 9 or more consecutive home games. Swept Kansas in a 3-game series on the road\_\_\_\_ Lost 5 or more consecutive road games. 10 games (March 23-April 27, 2013) Was swept by Kansas in a 3-game series at home. Lost 6 or more consecutive road games\_ Lost 7 or more consecutive road games\_ 10 games (March 23-April 27, 2013) Was swept by Kansas in a 3-game series on the road \_ . 10 games (March 23-April 27, 2013) Lost 8 or more consecutive road games. \_\_ 10 games (March 23-April 27, 2013) \_\_ 10 games (March 23-April 27, 2013) Swept Kansas State in a 3-game series at home Lost 10 or more consecutive road games\_ Swept Kansas State in a 3-game series on the road\_\_\_\_\_ Was swept by Kansas State in a 3-game series at home\_ \_ 11 games (April 4-May 10, 2008) Lost 11 or more consecutive road games\_ Was swept by Kansas State in a 3-game series on the road \_ Lost 5 or more consecutive conference games\_ 5 games (April 5-20, 2013) \_ 8 games (April 4-19, 2008) Lost 6 or more consecutive conference games \_ Swept Oklahoma in a 3-game series at home \_ Lost 7 or more consecutive conference games \_ Lost 8 or more consecutive conference games \_ 8 games (April 4-19, 2008) Swept Oklahoma in a 3-game series on the road \_\_\_\_\_ Was swept by Oklahoma in a 3-game series at home\_ 8 games (April 4-19, 2008) Lost 9 or more consecutive conference games\_ . 9 games (April 22-May 19, 2007) Was swept by Oklahoma in a 3-game series on the road \_ Lost 10 or more consecutive conference games. 10 games (March 27-April 27, 1987) 15 games (March 29-April 28, 1985) Lost 15 or more consecutive conference games\_ Swept Oklahoma State in a 3-game series at home \_ Swept Oklahoma State in a 3-game series on the road \_\_ Lost 5 or more consecutive conference home games\_ Lost 6 or more consecutive conference home games\_ 6 games (March 24-April 1, 1989) 6 games (March 24-April 1, 1989) Lost 7 or more consecutive conference home games. 8 games (March 14-April 17, 1987) Swept Texas in a 3-game series at home \_\_\_\_\_ Swept Texas in a 3-game series on the road \_\_ Lost 8 or more consecutive conference home games. 8 games (March 14-April 17, 1987) \_at Texas (March 17-19, 2017) Lost 5 or more consecutive conference road games. 6 games (March 23-April 27, 2013) Was swept by Texas in a 3-game series at home 6 games (March 23-April 27, 2013) Lost 6 or more consecutive conference road games\_ Lost 7 or more consecutive conference road games\_ Was swept by Texas in a 3-game series on the road\_ . 8 games (April 4-May 10, 2008) Lost 8 or more consecutive conference road games. 8 games (April 4-May 10, 2008) Swept TCU in a 3-game series at home Swept TCU in a 3-game series on the road\_\_\_\_\_ Was swept by TCU in a 3-game series at home \_ Lost 9 or more consecutive conference road games. 9 games (April 1-May 19, 2007) vs. #24 Dallas Baptist, 3-0 (June 2, 2019) \_\_ vs. Northern Illinois, 8-0 (Feb. 15, 2013) Was swept by TCU in a 3-game series on the road \_ Shutout an opponent. Shutout an opponent on Opening Day \_\_\_\_ Shutout an opponent at home \_ vs. #24 Dallas Baptist, 3-0 (June 2, 2019) Swept West Virginia in a 3-game series at home Shutout a Big 12 opponent at home Shutout an opponent on the road \_\_\_\_ \_vs. Oklahoma, 5-0 (March 24, 2016) \_\_\_\_at West Virginia (Apr. 14, 2019) Swept West Virginia in a 3-game series on the road\_\_\_\_\_ Was swept by West Virginia in a 3-game series at home \_ Shutout a Big 12 opponent on the road \_ \_at West Virginia (Apr. 14, 2019) Was swept by West Virginia in a 3-game series on the road. vs. Nevada-Reno @ Phoenix, Ariz., 4-0 (Feb. 21, 1998) \_\_\_\_\_\_New Mexico State, 7-0 (Feb. 26, 2019) Shutout an opponent on a neutral field \_ at #9 Florida State (Mar. 1, 2020) Defeated a Top 25 ranked team Shutout a midweek opponent at home \_ Shutout a midweek opponent on the road \_ \_at #27 Dallas Baptist, 5-0 (May 8, 2012) Defeated a Top 25 ranked team at home \_ \_ vs. #9 Oklahoma State, 8-6 (June 9, 2019) \_\_\_\_ at #9 Florida State (Mar. 1, 2020) vs. #15 Stanford, 7-2 (Feb. 22, 2020) Shutout back-to-back opponents \_ \_at UTSA, 5-0 & 3-0 (Feb. 24-25, 2018) Defeated a Top 25 ranked team on the road \_ Defeated a Top 25 ranked team at a neutral site \_

2015

1986

2012

2017

\_2016

2014

2018

\_1997

2013

2019

2006

2019

2018

2007 2012

1992

2007

1989

Never Hannened

Never Happened 2011

> Never Happened Never Happened

Never Happened

Never Happened

Never Happened

\_\_ Never Happened

### The Last Time Te

	ING LUGE IIM
Defeated a Top 25 ranked non-conference team	vs. #9 Florida State (Mar. 1, 2020)
Defeated a Top 25 ranked non-conference team (home) _	vs. #24 DBU, 3-0 (June 2, 2019)
Defeated a Top 25 ranked non-conference team (road)	
Defeated a Top 25 ranked non-conference team (neutral) _	vs. #15 Stanford, 7-2 (Feb. 22, 2020)
Defeated a Top 25 ranked Big 12 team	vs. #9 Oklahoma State (June 9, 2019)
Defeated a Top 25 ranked Big 12 team Defeated a Top 25 ranked Big 12 team at home	vs. #9 Oklahoma State (June 9, 2019)
Defeated a Top 25 ranked Big 12 team on the road	at #10 Texas, 3-0 (Mar. 16, 2019)
Defeated a Top 25 ranked Big 12 team at a neutral site_	vs. #2 TCU, 8-1 (May 21, 2015)
Defeated a Top 20 ranked team	at #9 Elorida Stato (Mar. 1, 2020)
Defeated a Top 20 ranked team at homevs.	
Defeated a Top 20 ranked team on the road	at #0 Florido State (Mor 1 2020)
Defeated a Top 20 ranked team on the road Defeated a Top 20 ranked team at a neutral site	vc #15 Stanford 7-2 (Ech 22 2020)
bereated a 10p 20 ranked team at a neutral site	vs. #13 3(a)  0  u, /-2 (  eb. 22, 2020)
Defeated a Top 15 ranked team	at #9 Florida State (Mar. 1, 2020)
Defeated a Top 15 ranked team at homevs.	. #9 Oklahoma State, 8-6 (June 9, 2019)
Defeated a Top 15 ranked team on the road Defeated a Top 15 ranked team at a neutral site	at #9 Florida State (Mar. 1, 2020)
Defeated a Top 15 ranked team at a neutral site	vs. #15 Stanford, 7-2 (Feb. 22, 2020)
Defeated a Top 10 ranked team	at #0 Elorida Stata (Mar. 1, 2020)
Defeated a Top 10 ranked team at homevs.	#0 Oklahama State 9 4 ( luna 9 2010)
Defeated a Top 10 ranked team on the roadvs.	
Defeated a Top 10 ranked team at a neutral site	
bereated a 10p 10 ranked team at a neutral site	VS. #3 Alkalisas, 3-4 (Julie 17, 2017)
Defeated a Top 5 ranked team	vs. #5 Arkansas, 5-4 (June 17, 2019)
Defeated a Top 5 ranked team at home	
Defeated a Top 5 ranked team on the road	_at #4 Louisville, 8-4 (March 13, 2018)
Defeated a Top 5 ranked team at a neutral site	vs. #5 Arkansas, 5-4 (June 17, 2019)
Defeated a will restred to an	#1 Florido / 2 ( luno 17 2010)
Defeated a #1 ranked teamat #1 Oefeated a #1 ranked team on the roadat #1 O	VS. #1 Florida, 6-3 (Julie 17, 2016)
Defeated a #1 ranked team at a neutral siteat #1 t	
Defeated a #1 faliked teall at a fledtrat Site	VS. #1 F(0)10d, 6-3 (Julie 17, 2016)
Won a series vs. a Top 25 ranked team vs. #9 Oklahor Won a series vs. a Top 10 ranked team vs. #9 Oklahor	ma State: 8-6, 5-6, 8-6 (June 7-9, 2019)
Won a series vs. a Top 25 ranked team (home) vs. #9 Oklahor	
Won a series vs. a Top 10 ranked team at home vs. #9 Oklah	
Won a series vs. a Top 25 ranked team on the road at #	
Swept a series vs. a Top 25 ranked teamvs. #16 Oklahom	
Swept a two-game series vs. a Top 25 team at #9 Florida	
Swept a two-game series vs. a Top 25 team (road)_at #9 Florida	
Played to a tievs. Ka	ansas State, 11-11 (10) (April 15, 2006)

Texas Tech	
Hit back-to-back home runsCal Conley, Brian H	
Hit back-to-back-to-back HRsJ. Jung, N. Rom	
Homered on consecutive pitches C. Warren, D. Hit 2 or more home runs in an inning	oru Baker, at New Mexico, 4th Inn. (April 2, 2019) 3. vs. Northern Colorado 2nd Inn. (Feb. 15, 2020)
Hit 3 or more home runs in an inning	3, vs. HBU, 3rd Inn. (Feb. 15, 2020)
Hit 4 or more home runs in an inning	4, vs. Maine (Feb. 17, 2018)
Hit 4 or more home runs in a game	4, vs. Northern Colorado (Feb. 15, 2020)
Hit 5 or more home runs in a game	7, vs. Houston Baptist (Feb. 15, 2020)
Hit 6 or more home runs in a game	7, vs. Houston Baptist (Feb. 15, 2020)
Hit 8 or more home runs in a game	8. vs. Missouri (April 5, 1997)
Hit 2 grand slams in a week Grant	Little (April 13), Cameron Warren (April 14, 2018)
Hit multiple grand slams in a season	3, (Neuse (2), Warren) (2019)
Homered on consecutive pitches C. Warren, D. Hit 2 or more home runs in an inning Hit 3 or more home runs in an inning Hit 4 or more home runs in an inning Hit 3 or more home runs in a game Hit 5 or more home runs in a game Hit 5 or more home runs in a game Hit 6 or more home runs in a game Hit 8 or more home runs in a game Hit 7 or more home runs in a game Hit 2 grand slams in a game Hit 3 or more grand slams in a season Hit 3 or more grand slams in a season Hit 4 or more grand slams in a season	
Hamarad in 3 or mare consequtive innings	3 vc #5 Arkancas ( lung 17 2010)
Homered in 5 or more consecutive games	8 games (May 31-June 17, 2019)
Homered in 6 or more consecutive games	8 games (May 31-June 17, 2019)
Homered in 10 or more consecutive games	8 games (May 31-June 18, 2019) 13 games (March 3-23, 2002)
Homered in 3 or more consecutive innings  Homered in 5 or more consecutive games  Homered in 6 or more consecutive games  Homered in 7 or more consecutive games  Homered in 10 or more consecutive games  Homered in 13 or more consecutive games	13 games (March 3-23, 2002)
Scored 10 or more runs in 3 consecutive games _ Scored 10 or more runs in 4 consecutive games _ Scored 10 or more runs in 5 consecutive games _	4 games (March 6-10, 2019)
Scored 10 or more runs in 5 consecutive games_	2000 (Feb. 2-8, 2000)
Scored 15 or more runs in a game	22, vs. Northern Colorado (Feb. 15, 2020)
Scored 25 or more runs in a game	26, vs. K-State (April 14, 2018)
Scored 27 or more runs in a game	27, at New Mexico (April 26, 2017)
Scored 10 or more runs in a game 31	, vs. Lollege of the Southwest (March 25, 1997) 10-11 (11 Inn.) vs. ±18 Baylor (Δpril 18, 2019)
Scored 13 or more runs in a loss	13-14, at New Mexico (April 25, 2012)
Scored 15 or more runs in a loss	16-26, vs. Dallas Baptist (May 7, 2005)
Scored 16 or more runs in a loss	16-26, vs. Dallas Baptist (May 7, 2005) 17-23 vs. New Mexico State (February 5, 2000)
Scored 18 or more runs in a loss	18-19, at Lubbock Christian (March 8, 1986)
Scored 19 or more runs in a loss	19-20, vs. Baylor (March 24, 1984)
Scored 10 or more unanswered runs	20-25, at McMurry (1928)
Scored 15 or more unanswered runs	19, vs. UTRGV (May 1, 2019)
Scored 20 or more unanswered runs	20, vs. K-State (April 13, 2018)
Scored 10 or more runs in 5 consecutive games _ Scored 10 or more runs in a game _ Scored 25 or more runs in a game _ Scored 25 or more runs in a game _ Scored 27 or more runs in a game _ Scored 31 or more runs in a game _ Scored 31 or more runs in a loss _ Scored 10 or more runs in a loss _ Scored 15 or more runs in a loss _ Scored 16 or more runs in a loss _ Scored 17 or more runs in a loss _ Scored 18 or more runs in a loss _ Scored 19 or more runs in a loss _ Scored 19 or more runs in a loss _ Scored 19 or more runs in a loss _ Scored 19 or more runs in a loss _ Scored 10 or more runs in a loss _ Scored 20 or more runs in a loss _ Scored 20 or more runs in a loss _ Scored 10 or more unanswered runs _ Scored 20 or more unanswered runs _ Scored 25 or more unanswered runs _ Scored 25 or more unanswered runs _ Scored 25 or more unanswered runs _	25, VS. Howard (January 26, 2001)
Scored in 5 consecutive innings 13, vs. HBL Scored in 8 consecutive innings 13, vs. HB Scored in 13 consecutive innings 13, vs. HB	(1st) - Northern Colorado (6th) (Feb. 15, 2020)
Scored in 8 consecutive innings 13, vs. HB	U (1st) - Northern Colorado (6th) (Feb. 15, 2020
Scored 5 or more runs in the first inning	5, vs. Northern Colorado (Feb. 15, 2020)
Scored 7 or more runs in the first inning	9, vs. Maine (Feb. 17, 2018)
Scored in 13 consecutive innings	9, vs. Maine (Feb. 17, 2018)
Scored in the first inning in 4 or more consecutive	e games 4, 2020 (Feb. 22-26, 2020)
Scored in the first inning in 5 or more consecutive	e games 5, 2012 (February 17-24, 2012)
Scored in the first inning in 6 or more consecutive	e games6, 2008 (March 9-18, 2008)
Scored 8 or more runs in an inning1	.0 (2nd inn.) vs. Houston Baptist (Feb. 15, 2020)
Scored 17 or more runs in an inning 18 cored 7 or more runs in an inning 18 cored 9 or more runs in an inning 18 cored 9 or more runs in an inning 18 cored 10 or more runs in an inning 18 cored 10 or more runs in an inning 18 cored 13 or more runs in an inning 19 cored 4 or more runs in 3 different inningsvs. Richards 19 cored 4 or more runs in 3 different inningsvs. Richards 19 cored 4 or more runs in 3 different inningsvs. Richards 19 cored 4 or more runs in 4 different inningsvs. Richards 19 cored 4 or more runs in 5 different inningsvs. Richards 19 cored 4 or more runs in 6 different inningsvs. Richards 19 cored	O (2nd inn.) vs. Houston Baptist (Feb. 15, 2020)
Scored 11 or more runs in an inning1	U L2nd Inn.J vs. Houston Baptist LFeb. 15, 2U2UJ
Scored 13 or more runs in an inning	13 (4th inn.) vs. Kansas (April 6, 2019)
Scored 4 or more runs in 3 different inningsvs. Ri	ce: 5th (5), 6th (5), 7th (4) (March. 7, 2019)
Scored 15 or more runs in a road game	15, at New Mexico (April 2, 2019)
Scored 20 or more runs in a road game	20, at New Mexico (April 17, 2018)
Scored 10 or more runs in a road game Scored 15 or more runs in a road game Scored 20 or more runs in a road game Scored 24 or more runs in a road game Scored 25 or more runs in a road game	27, at New Mexico (April 26, 2017)
Allowed 10 or more type in a long	
Allowed 10 or more runs in a loss Allowed 10 or more runs in a win Allowed 15 or more runs in a game Allowed 20 or more runs in a game Allowed 7 or more runs in an inning Allowed 8 or more runs in an inning Allowed 9 or more runs in an inning Allowed 10 or more runs in an inning Allowed 5 or more runs in the first inning Allowed 5 or more runs in the first inning Allowed 7 or more runs in the first inning Allowed 8 or more runs in the first inning Allowed 8 or more runs in the first inning Allowed 9 or more runs in the first inning	
Allowed 15 or more runs in a game	17, at Kansas (April 8, 2018)
Allowed 20 or more runs in a game	22, vs. #13 Texas (March 20, 2008)
Allowed 8 or more runs in an inning	9 (2nd inn.), vs. UTRGV (May 1, 2017)
Allowed 9 or more runs in an inning	9 (2nd inn.), vs. UTRGV (May 1, 2019)
Allowed 10 or more runs in an inning	10, vs. Houston (March 7, 2010)
Allowed 6 or more runs in the first inning	
Allowed 7 or more runs in the first inning	8, vs. Oregon (Feb. 16, 2019)
Allowed 8 or more runs in the first inning Allowed 9 or more runs in the first inning	8, vs. Uregon (Feb. 16, 2019) 9. at Kansas State (April 6, 2013)
	,,
Overcame a deficit of 4 or more runs in a win	7, vs. Rice: 1-8, Won - 19-12 (March 7, 2019)
Overcame a deficit of 6 or more runs in a win	
Overcame a deficit of 7 or more runs in a win	7, vs. Rice: 1-8, Won - 19-12 (March 7, 2019)
Overcame a deficit of 8 or more runs in a win	9 vs ITRGV: 0-9, Won - 19-11 (May 1, 2019)
uvercame a deficit of 3 or more runs in the 9th to win 5,	at #22 Uklanoma State: 2-7, Won - 11-8 (May 16, 2004)
Overcame a deficit of 4 or more runs in the 9th to win 5,	at #22 Oklahoma State: 2-7, Won - 11-8 (May 16, 2004)
Overcame a deficit of 5 or more runs in the 9th to win 5, Won when trailing after 8 innings in back-to-back games.	
	· ·
Squandered a lead of 4 or more runs in a loss	
Squandered a lead of 5 or more runs in a loss — of Squandered a lead of 6 or more runs in a loss — of Squandered a lead of 6 or more runs in a loss — of Squandered a lead of 6 or more runs in a loss — of Squandered and Squandered a lead of 5 or more runs in a loss — of Squandered a lead of 5 or more runs in a loss — of Squandered a lead of 5 or more runs in a loss — of Squandered a lead of 5 or more runs in a loss — of Squandered a lead of 5 or more runs in a loss — of Squandered a lead of 6 or more runs in a loss — of Squandered a lead of 6 or more runs in a loss — of Squandered a lead of 6 or more runs in a loss — of Squandered a lead of 6 or more runs in a loss — of Squandered a lead of 6 or more runs in a loss — of Squandered a lead of 6 or more runs in a loss — of Squandered a lead of 6 or more runs in a loss — of Squandered a lead of 6 or more runs in a loss — of Squandered a lead of 6 or more runs in a loss — of Squandered a lead of 6 or more runs in a loss — of Squandered a lead of 6 or more runs in a loss — of Squandered a lead of 6 or more runs in a loss — of Squandered a lead of 6 or more runs in a loss — of Squandered a lead of 6 or more runs in a loss — of Squandered a lead of 6 or more runs in a loss — of Squandered a lead of 6 or more runs in a loss — of Squandered a lead of 6 or more runs in a loss — of Squandered a lead of 6 or more runs in a loss of 6 or more ru	5, at New Mexico: 6-2 - LOST 9-12 (April 2, 2019) 6, at New Mexico: 8-2 - Lost 9-12 (April 2, 2019)
Squandered a lead of 7 or more runs in a loss_8, at	t Kansas State: 10-2 - Lost 12-13 (April 17, 2005)
Squandered a lead of 8 or more runs in a loss_8, at Squandered a multiple-run lead in the 9th in a loss	
	,,

# 2021 TEXAS TECH BASEBALL

	The Least Time
	The Last Time
Had 15 or more hits in a game	17, vs. UNLV (March 4, 2020)
Had 15 or more hits in a win	17, vs. UNLV (March 4, 2020)
Had 25 or more hits in a win	26 vs. Northern Colorado (Feb. 15, 2020)
Had 30 or more hits in a game 32, vs.	. College of the Southwest (March 25, 1997)
Had 50 or more hits in a Big 12 series	52, vs. K-State (April 13-15. 2018)
Had 15 or more hits in a loss	15, vs. #18 Baylor (April 18, 2019)
Had 16 or more hits in a loss	. 18, vs. #22 Uklahoma State (May 20, 2011)
Had at least 15 hits in back-to-back games19 hits vs Had at least 19 hits in back-to-back games19 hits vs Had at least 10 hits in 5 or more consecutive games. Had at least 10 hits in 8 or more consecutive games. Had at least 10 hits in 9 or more consecutive games. Had at least 10 hits in 10 or more consecutive games. Had at least 10 hits in 10 or more consecutive games. Had 4 or more consecutive hits	. HBU, 26 hits vs. Northern Colo. (Feb. 15, 2020)  —————————————————————————————————
Had F as more subsequently bear bits in an invited	F at Nam Maniae (lith ine (April 2 2010)
Had 5 or more extra-base hits in an inning	5, at New Mexico (4th inn. (April 2, 2019)
Had 7 or more extra-base hits in an inning	
Had 8 or more extra-base hits in a game	9, vs. UNLV (March 4, 2020)
Had 9 or more extra-base hits in a game	9, vs. UNLV (March 4, 2020)
Had 11 or more extra-base hits in a game	11, vs. Houston Baptist leeb. 15, 2U2UJ
Had not allowed an extra-base hit in a game	vs. UNLV (March 4, 2020)
Had 5 or more extra-base hits in an inning Had 6 or more extra-base hits in an inning Had 7 or more extra-base hits in an inning Had 8 or more extra-base hits in a game Had 9 or more extra-base hits in a game Had 11 or more extra-base hits in a game Had 13 or more extra-base hits in a game Had not allowed an extra-base hit in a game Had not allowed an extra-base hit in a game Had not allowed an extra-base hit in a game	at West Virginia (Apr. 14, 2019)
Had all 9 starters score a run in a game Had all 9 starters with a base hit in a game Had 3 players score 3 runs each in a game	
Had 3 players score 3 runs each in a game Neuse (4), Jung (3), Rumfield (3), Co	onley (3) vs. Houston Bantist (Feb. 15, 2020)
Had 5 players with 3 hitsHolt (3), Klein (4), Jung Had 5 or more players score multiple runs in a game. Had 6 or more players score multiple runs in a game. Had 7 or more players score multiple runs in a game. Had 7 or more players finish with a multi-hit gameHad 8 or more players finish with a multi-hit game	g (4), Little (3), Davis (5), vs. K-State (April 14, 2018)
Had 5 or more doubles in a game	5, vs. UNLV (March 4, 2020)
Had 6 or more doubles in a game	7, at Oklahoma (May 5, 2019)
Had 10 or more doubles in a game	
Allowed 5 or more doubles in a game	5, vs. Oregon (Feb. 16, 2019)
Allowed 6 or more doubles in a game	6, vs. Oral Roberts (March 17, 2015)
Had 3 or more triples in a game	4, at New Mexico (April 17, 2018)
Had 4 or more triples in a game	4, at New Mexico (April 17, 2018)
Allowed 2 or more triples in a game	
Allowed 3 or more triples in a game	4, at #10 Arizona State (March 6, 2012)
Allowed 4 or more triples in a game	4, at #10 Arizona State (March 6, 2012)
Allowed 3 or more home runs in a game	3, vs. #9 Oklahoma State (June 9, 2019)
Allowed 4 or more home runs in a game	4, at Kansas State (April 6, 2013)
Allowed 5 or more home runs in a game	7, vs. Gonzaga (March 10, 2010)
Allowed 3 or more home runs in a game	7, vs. Gonzaga (March 10, 2010)
Did not draw a walk in a game Combined with opponent to allow 0 walks in a game .	at Oklahoma State (April 22, 2012)
Walked 13 or more times in a game	13, at UTSA (Feb. 26, 2018)
Walked 14 or more times in a game	14, vs. Houston (March 7, 2010)
Walked 15 or more times in a game	. 15, vs. Western Illinois (February 20, 2005)
Allowed 0 walks in back-to-back games	vs. Texas State (March 7-8, 2003)
Allowed 1 walk in a 3-game series	vs. Iowa State (April 7-8, 2001)
Walked 13 or more times in a game Walked 14 or more times in a game Walked 15 or more times in a game Walked 15 or more times in a game Allowed 0 walks in a game Allowed 0 walks in back-to-back games Allowed 1 walk in a 3-game series Allowed 14 or more walks in a game Allowed 14 or more walks in a game	14, at TCU (April 29, 2018)
Attowed 14 of filore watks in a game	14, at 100 tapit 27, 2010)
Did not strikeout in a game	vs. Kansas (April 6, 2019)
Struck out 12 or more times in a game12	ys. #10 Mississippi State (March 10, 2020)
Struck out 18 or more times in a game	19. vs. #9 Florida State (Feb. 29, 2020)
Did not strikeout in a game	at Missouri (March 30, 2001)
Struck out 13 or more opposing batters in a game	19, vs. #9 Florida State (Feb. 29, 2020)
Struck out 15 or more opposing batters in a game	19, vs. #9 Florida State (Feb. 29, 2020)
Struck out 8 or more opposing batters in 5 consecutive na	mes _ 15 games (June 17, 2019-March 1, 2020)
Pitching staff held opponent scoreless for 10 consecutive Pitching staff held opponent scoreless for 11 consecutive	inn. in a game10, vs. TCU (May 16, 2019)
ritaning starr neta opponent scoreless for 11 consecutive	IIII. III a game 11, vs. Baylor (April 11, 2015)
Pitching staff held opponents 15 or more consecutiv	ve scoreless innings_16, March 15-17, 2019
Pitching staff held opponents 20 or more consecutive s Pitching staff held opponents 25 or more consecutive s Pitching staff held opponents 30 or more consecutive s Pitching staff held opponents 35 or more consecutive s	scoreless innings 37, February 18-26, 2018
Pitching staff held apponents 30 or more consecutive s	scoreless innings3/, February 18-26, 2018
Pitching staff held opponents 35 or more consecutive s	scoreless innings 37, February 18-26, 2018

I EXAS I ECN	
Had 5 or more stolen bases in a game	6, vs. Western Illinois (February 18, 2017)
Had 6 or more stolen bases in a game	
Had 7 or more stolen bases in a game	7, vs. Alabama A&M (March 13, 2012)
Had 8 or more stolen bases in a game 8,	
Had 10 or more stolen bases in a game	10, vs. #13 Oklahoma (April 24, 2004)
1.017/	00 11 11 01 15 15 0000
Left 14 or more runners on base	
Left 15 or more runners on base	
Left 16 or more runners on base	
Left 18 or more runners on base	
Left 20 or more runners on base	2U, vs. Northern Lolorado (Feb. 15, 2U2U)
Hit into 3 or more double plays	3 vs LINLV (March 3, 2020)
Hit into 4 or more double plays	
Hit into 5 or more double plays	
Turned 3 or more double plays	
Turned 4 or more double plays	
Turned 5 or more double plays	
, , , , , , , , , , , , , , , , , , , ,	
Committed 4 or more errors in a game	4, vs. UTRGV (May 1, 2019)
Committed 5 or more errors in a game	
Committed 6 or more errors in a game	6, vs. Kansas State (April 15, 2006)
Committed 4 or more errors in back-to-back games_	vs. UTRGV (April 30-May 1, 2019)
The second of the bank of the second of the	M
Threw back-to-back complete gamesvs. #24 Baylor (	
Combined on a no-hitter 4 pitchers (Beck, Kirk, Boesinger, Sh	
Combined on a one-hitter 2 pitchers	
Combined on a two-hitter5 pitchers (Gonzalez, Mushinski, Patter	
Combined on a three-hitter2 pitchers (Camero	n Smith/Corey TaylorJ at Baylor (March 16, 2014)

28 mtu\_baseball

\_\_\_ 5, vs. Northern Colorado (Feb. 15, 2020) \_\_\_\_ 6, vs. Alabama A&M (March 14, 2012) \_\_\_\_ 7, vs. Kentucky (Feb. 24, 2019) \_\_\_ 7, vs. Kentucky (Feb. 24, 2019)

Had 5 or more hit batters in a game \_\_\_\_\_ Had 6 or more hit batters in a game \_\_\_\_ Allowed 5 or more hit batters in a game \_ Allowed 6 or more hit batters in a game \_

Miles Morgan, 2006

#### The Last Time a Red Raider.. HITTING PITCHING Hit back-to-back home runs \_\_\_\_\_ Cal Conley, Brian Klein vs. Northern Colo. 2nd inn. (May 17, 2019) Hit a home run to lead off a game \_\_\_\_\_ Gabe Holt at #14 OSU (May 19, 2018) Hit a home run for first career hit \_\_\_ Nate Rombach (3-run) vs. Houston Baptist (Feb. 15, 2020) Had 5 or more consecutive scoreless outings Taylor Floyd, 6 (June 1-19, 2019) Clayton Beeter, 9 (Apr. 13-May 25, 2019) Had 6 or more consecutive scoreless outings Had 7 or more consecutive scoreless outings \_ Michael Davis (2-run) vs. San Francisco (Feb. 14, 2015) \_ Cal Conley (solo) vs. Northern Colorado (Feb. 15, 2020) \_\_\_\_Zach Rheams (2-run) at Baylor (March 18, 2018) Clayton Beeter, 9 (Apr. 13-May 25, 2019) Clayton Beeter, 9 (Apr. 13-May 25, 2019) Hit a home run in career debut\_ Had 8 or more consecutive scoreless outings Hit an inside-the-park home run Had 9 or more consecutive scoreless outings Hit a pinch-hit home run\_ Adrian Soto, 10 (February 24-May 12, 2002) Had 10 or more consecutive scoreless outings Quinn Carpenter (solo) at Oral Roberts (April 7, 2015) \_\_\_\_\_\_ Dylan Neuse vs. #18 Baylor (April 20, 2019) Had a pitcher hit a home run Taylor Floyd, 11.1 (June 1-19, 2019) Had a scoreless streak of at least 10 innings Hit a grand slam Hit 2 grand slams in a week \_\_\_\_Tyler Neslony vs. #3 Indiana/vs. Oral Roberts (Feb. 15/Feb. 22, 2014) Had a scoreless streak of at least 12 innings \_Taylor Floyd, 12.1 (April 19-May 3, 2019) Hit a grand slam on the road \_\_\_\_\_ Cameron Warren at San Diego State (March 6, 2019) Hit a grand slam for first career home run Ryan Long at #30 Cal State Fullerton (March 8, 2015) Had a scoreless streak of at least 15 innings \_\_\_\_\_ Dominic Moreno, 15.2 (April 19-May 3, 2015) Had a scoreless streak of at least 20 innings Dylan Dusek, 26.1 (May 6, 2014-February 14, 2015) \_ Gabe Holt at Kansas (April 6, 2018) Had a scoreless streak of at least 28 innings \_\_\_\_Jonny Drozd, 28.0 (May 5, 2013-March 4, 2014) Hit a grand slam (freshman) \_ \_\_ Dylan Neuse (2019) \_Cameron Blair (2005) Hit 2 grand slams in a season Had a scoreless streak of at least 30 innings \_\_ Trey Masek, 32.1 (February 16-March 16, 2013) Hit 3 grand slams in a season. Hit a home run in the 9th inning to tie game \_ \_\_\_\_Dru Baker, at #9 Florida State (Feb. 29, 2020) Threw a 7-inning no-hitter \_\_ \_\_Ramey Brandon vs. Eastern New Mexico - 2-0 (April 2, 1962) Hit a game-winning home run \_\_\_\_ Cameron Warren at Oklahoma (7th, 3-Run HR) (May 3, 2019) Hit a walk-off home run \_\_\_\_ Cody Masters vs. #18 Baylor (7th, 2-Run HR) (April 20, 2019) Threw a 9-inning no-hitter Ruben Garcia at Baylor - 1-0 (April 23, 1971) Hit an extra-inning home run \_ \_\_\_\_ Orlando Garcia vs. Baylor (12th, Solo HR) (April 10, 2015) Carried a no-hitter through 5.0 or more innings \_\_\_Clayton Beeter, 5.0 IP, vs. Florida Atlantic (Feb. 28, 2020) Hit an extra-inning, walk-off home run — Orlando Garcia vs. Baylor (12th, Solo HR) (April 10, 2015) Hit 2 game-winning HR in a week \_Stephen Hagen at New Mexico State (May 1, 2012)) at #9 Texas A&M (May 6, 2012) Carried a no-hitter through 6.0 or more innings.....Mason Montgomery, 6.0 IP, at #9 Texas (March 17, 2019) Carried a no-hitter through 6.1 or more innings Nathan Fouts, 6.1 IP, vs. Texas State (February 17, 2002) Hit 2 home runs in an inning\_\_\_\_ Cameron Blair (2-run/solo - 9th inn.) at Oklahoma State (May 16, 2004) Hit 2 or more home runs in a game \_\_ Hit 3 or more home runs in a game \_\_ \_\_\_\_\_\_Jace Jung (2) vs. UNLV (March 4, 2020) \_\_\_\_ Nate Rombach vs. Northern Colorado (Feb. 15, 2020) Retired 17 or more consecutive hitters \_19, Caleb Kilian, 9.0 IP (3rd-to-9th), at West Virginia (April 14, 2019) Retired 17 or more consecutive hitters in relief \_\_\_\_\_ 17, Brennan Stewart, 6.1 IP, vs. UTSA (April 5, 2011) Hit 4 or more home runs in a game \_\_\_\_ Johnny Vidales & Todd Howey vs. Sul Ross (March 20, 1984) Homered in consecutive innings \_\_\_ Nate Rombach vs. Northern Colorado, 2nd & 3rd inn. (Feb. 15, 2020) Homered in consecutive at-bats \_Nate Rombach vs. Northern Colorado, 2nd & 3rd inn. (Feb. 15, 2020) Pitched 10 or more consecutive innings without allowing a walk Micah Dallas, 10.2 IP (Feb. 14-Feb. 29, 2020) Pitched 15 or more consecutive innings without allowing a walk \_\_\_\_ Caleb Kilian, 16.0 IP (Apr. 13-27, 2019) Homered in consecutive games \_\_\_\_\_ Nate Rombach vs. Northern Colorado (Feb. 15, 2020) Homered in 3 consecutive games \_\_\_\_ Nate Rombach vs. Houston Baptist, Northern Colorado (Feb. 15, 2020) Homered in 4 consecutive games \_\_\_ Eric Gutierrez vs. Baylor (May 16-18), vs. #15 Kansas State (May 23, 2013) Pitched 20 or more consecutive innings without allowing a walk \_ Dylan Dusek, 23.0 IP (March 11-April 8, 2014) Pitched 25 or more consecutive innings without allowing a walk\_\_\_Chris Sadberry, 26.1 IP (February 15-March 15, 2014) Pitched 50 or more consecutive IP without allowing a home run \_\_\_Ryan Moseley, 78.1 IP, (June 1, 2014-May 14, 2015) Hit for the cycle \_\_\_\_\_\_Josh Jung at New Mexico (April 17, 2018) Hit for the natural cycle \_\_\_\_\_Jon Weber (1B, 2B, BB, 3B, HR) vs. Southwest Texas (April 20, 1999) Pitched 60 or more consecutive IP without allowing a home run \_\_\_\_Ryan Moseley, 78.1 IP, (June 1, 2014-May 14, 2015) Pitched 90 or more consecutive IP without allowing a home run \_\_\_\_Jonny Drozd, 91.0 IP, (May 5, 2013-June 17, 2014) Hit for the cycle in a Big 12 game \_ \_ Never Happened Pitched 100 or more consecutive IP without allowing a home run \_\_\_\_\_ Trey Masek, 1322 IP, (May 26, 2011-May 23, 2013) Pitched 120 or more consecutive IP without allowing a home run \_\_\_\_\_ Trey Masek, 1322 IP, (May 26, 2011-May 23, 2013) Struck out the side in the first inning \_\_\_\_\_\_ Hunter Dobbin vs. UNLV (March 4, 2020) Josh Jung at New Mexico (April 17, 2018) Hit for the cycle in a non-Big 12 game \_ Had a 10-game hit streak\_\_\_\_ Brian Klein, 12 games (Feb. 23-March 10, 2020) Struck out the side in the ninth inning \_ .... Dylan Neuse, 14 games (Feb. 14-March 4, 2020) ... Gabe Holt, 20 games (May 6, 2018-Feb. 17, 2019) Had a 14-game hit streak \_Kurk Wilson vs. Rice (March 8, 2020) \_Jose Quezada (4th inn.) vs. New Mexico State (April 18, 2017) Had a 20-game hit streak Struck out 4 or more batters in an inning Had a 25-game hit streak \_Gera Alvarez, 30 games (March 3-April 27, 2002) Struck out 4 or more consecutive hitters \_\_\_\_\_ 5, John McMillon at #9 Florida State (Feb. 29, 2020) Struck out 5 or more consecutive hitters \_\_\_\_\_\_5, John McMillon at #9 Florida State (Feb. 29, 2020) Struck out 6 or more consecutive hitters \_\_\_\_\_\_6, Bryce Bonnin vs. TCU (May 18, 2019) Had a 30-game hit streak Gera Alvarez, 30 games (March 3-April 27, 2002) Reached base safely in at least 25 consecutive games \_\_\_\_\_ Gabe Holt 31 games (Apr. 2-May 25, 2019) Reached base safely in at least 32 consecutive games \_\_\_ Gabe Holt 32 games (May 6, 2018 -Mar. 21, 2019) Reached base safely in at least 35 consecutive games \_\_ Tyler Neslony 37 games (March 25-June 15, 2014) Struck out 7 or more consecutive hitters \_ 8, Ryan Moseley vs. #9 Oklahoma State (April 24, 2015) Struck out 8 or more consecutive hitters \_ 8, Ryan Moseley vs. #9 Oklahoma State (April 24, 2015) Struck out 8 or more consecutive hitters \_ 8, Ryan Moseley vs. #9 Oklahoma State (April 24, 2015) Struck out at least 2 hitters in 5 or more innings in one game \_ 5, Corey Taylor, vs. Utah Valley (March 13, 2013) Reached base safely in at least 39 consecutive gamesJamodrick McGruder 39 games (May 23, 2010-April 15, 2011) Struck out at least 2 hitters in 6 or more innings in one game \_\_\_6, Bobby Doran, vs. Missouri (May 1, 2010) Reached base safely in at least 40 consecutive games Cameron Blair 53 games (May 22, 2004-May 16, 2005) Reached base safely in at least 50 consecutive games Cameron Blair 53 games (May 22, 2004-May 16, 2005) Struck out at least 10 batters in 3 outings during season Reached base in 7 or more consecutive plate appearances \_ \_ Dru Baker, 7 (Feb. 22-23, 2020) Reached base in 8 or more consecutive plate appearances Dylan Neuse, 8 (Feb. 15-16, 2020) Reached base in 9 or more consecutive plate appearances Braxton Fulford, 11 (April 6-9, 2019) Struck out 10 or more batters in a game \_ 12, Clayton Beeter vs. Rice (March 6, 2020) 12, Clayton Beeter vs. Rice (March 6, 2020) 12, Clayton Beeter vs. Rice (March 6, 2020) Struck out 11 or more batters in a game Reached base in 10 or more consecutive plate appearances Braxton Fulford, 11 (April 6-9, 2019) Struck out 12 or more batters in a game Struck out 13 or more batters in a game \_ 16, Bobby Doran, vs. Missouri (May 1, 2010) Had a walk-off base hit \_\_\_\_\_\_ Brian Klein (1B through RS in 10th) vs. Houston (Feb. 23, 2020) Had a walk-off base hit in extra-innings\_ Brian Klein (1B through RS in 10th) vs. Houston (Feb. 23, 2020) \_\_ 16, Bobby Doran, vs. Missouri (May 1, 2010) \_\_ 16, Bobby Doran, vs. Missouri (May 1, 2010) Struck out 14 or more batters in a game Struck out 15 or more batters in a game Had a walk-off walk \_\_\_\_ Michael Davis (BB w/bases loaded in 10th) vs. UNLV (March 22, 2017) Struck out 16 or more batters in a game \_ 16, Bobby Doran, vs. Missouri (May 1, 2010) Josh Jung (BK on 3rd in 10th) vs. #14 0U (April 20, 2018) Had a walk-off balk Struck out 7 or more batters in a game in relief \_\_\_ 7, John McMillon, at #9 Florida State (Feb. 29, 2020) Struck out 8 or more batters in a game in relief \_ 9, Steve Rowe, vs. Kansas State (April 5, 2002) Struck out 9 or more batters in a game in relief \_ 9, Steve Rowe, vs. Kansas State (April 5, 2002) Had 7 or more at-bats in a game \_ Gabe Holt, Dylan Neuse, Brian Klein, Josh Jung 7, vs. TCU (May 16, 2019) Brian Klein (4), vs. UNLV (March 4, 2020) Cal Conley (5), Dylan Neuse (5) vs. Northern Colo. (Feb. 15, 2020) Had 4 or more hits in a game \_ Had 5 or more hits in a game \_ Pitched 7.0 IP or more in career debut (starter) \_\_7.0 IP, Rusty Shellhorn, vs. Tennessee Tech (February 19, 2011) Had 6 or more hits in a game \_ Keith Ginter 6, vs. Kansas (April 10, 1998) Pitched 7.0 IP or more in Big 12 career debut (starter) \_\_\_\_ 7.1, Corey Taylor, vs. TCU (March 29, 2013) Pitched 7.1 IP or more in Big 12 career debut (starter) \_\_\_\_ 7.1, Corey Taylor, vs. TCU (March 29, 2013) \_Dvlan Neuse, 4, vs. Northern Colorado (Feb. 15, 2020) Scored 4 or more runs in a game \_ Scored 5 or more runs in a game \_\_\_ \_\_\_\_\_Michael Davis 5, vs. K-State (April 14, 2018) Struck out 6 or more batters in a career debut (starter) \_ 11, Dominic Moreno, vs. Northern Illinois (February 15, 2013) Struck out 7 or more batters in a career debut (starter) \_ 11, Dominic Moreno, vs. Northern Illinois (February 15, 2013) Struck out 8 or more batters in a career debut (starter) \_ 11, Dominic Moreno, vs. Northern Illinois (February 15, 2013) Scored 6 or more runs in a game \_\_ Brian Klein 6, vs. K-State (April 13, 2018) Struck out 9 or more batters in a career debut (starter) \_\_\_\_\_\_11, Dominic Moreno, vs. Northern Illinois (February 15, 2013) Struck out 10 or more batters in a career debut (starter) \_\_\_\_\_\_11, Dominic Moreno, vs. Northern Illinois (February 15, 2013) Struck out 11 or more batters in a career debut (starter) \_\_\_\_\_\_11, Dominic Moreno, vs. Northern Illinois (February 15, 2013) Hit 3 or more doubles in a game \_ Brian Klein, 3, vs. UNLV (March 4, 2020) Cody Farhat 2, at New Mexico (April 26, 2017) Hit 2 or more triples in a game\_\_\_ Pitched a complete-game loss \_\_\_\_ Trey Masek (8.0 IP) vs. #15 Kansas State (May 23, 2013) Had 3 or more extra-base hits in a game \_\_\_\_\_\_ Brian Klein (3B-3B-3B), vs. UNLV (March 4, 2020) Had 4 or more extra-base hits in a game \_\_ Roger Kieschnick 4, vs. Army (2 2B, 1 3B, 1 HR) (February 24, 2008) Had 5 or more extra-base hits in a game \_\_ Roger Kieschnick 5, at New Mexico (2 HR, 2 2B, 1 3B) (February 27, 2007) Pitched a 7-inning, complete game \_ \_Dusty Buck vs. #17 Baylor (May 19, 2002) Pitched 9 or more innings\_ \_9.0, Caleb Kilian at West Virginia (April 14, 2019) 9.0, Caleb Kilian at West Virginia (April 14, 2019) 9.0, Caleb Kilian at West Virginia (April 14, 2019) Pitched 9 or more scoreless innings\_\_\_\_ Had 6 or more RBI in a game Nate Rombach 7, vs. Houston Baptist (Feb. 15, 2020) Pitched a 9-inning, complete game \_\_\_\_\_\_\_9.0, Caleb Kilian at West Virginia (April 14, 2019) Pitched a 9-inning, complete-game shutout \_\_\_\_9.0, Caleb Kilian at West Virginia (April 14, 2019) Had 7 or more RBI in a game \_ Nate Rombach 7, vs. Houston Baptist (Feb. 15, 2020) Had 8 or more RBI in a game \_Josh Jung 8, at New Mexico (April 17, 2018) \_\_\_Grant Little 9, vs. K-State (April 13, 2018) Pitched a 9-inning, complete-game, two-hit shutout\_9.0, Caleb Kilian at West Virginia (April 14, 2019) Had 9 or more RBI in a game \_ Pitched 8 or more innings in 4 consecutive starts \_ 4, Trey Masek (February 24-March 16, 2013) Pitched back-to-back scoreless starts \_\_\_Cameron Smith vs. West Virginia (May 17), at #3 Miami (Fla.) (June 2, 2014) Pitched back-to-back scoreless Big 12 starts\_Jonny Drozd vs. Oklahoma State (May 5, 2013), vs. Baylor (May 17, 2013) Had an RBI in 7 or more consecutive games \_ Brian Klein, 7 (March 21-30, 2019) \_\_ Chris Richburg, 8 (May 6-20, 2009) Had an RBI in 8 or more consecutive games \_\_\_ Had 4 or more walks in a game \_\_\_ Had 5 or more walks in a game \_\_\_ \_\_\_\_\_\_ Braxton Fulford 4, vs. Southern (Feb. 26, 2020) \_Todd Ritchie 5, at #20 Oklahoma State (April 5, 2014) Pitched 3 or more consecutive scoreless starts 4, Dylan Dusek at DBU (May 6, 2014), vs. West Virginia (May 17) \_\_\_\_\_\_at #3 Miami (Fla.) (June 2), vs. College of Charleston (June 8) Had 3 or more intentional walks in a game \_\_Barrett Barnes 3, vs. #22 Oklahoma State (May 21, 2011) Pitched 4 consecutive scoreless starts \_\_ 4, Dylan Dusek at DBU (May 6, 2014), vs. West Virginia (May 17) \_\_\_\_\_at #3 Miami (Fla.) (June 2), vs. College of Charleston (June 8) Pitched back-to-back complete games in a DH A.J. Ramos/Chad Bettis at #11 Oklahoma (April 11, 2009) Had 3 or more hit by pitch in a game\_\_\_\_ \_Cameron Warren 4, vs. Maine (Feb. 18, 2018) Zach Davis vs. #12 Texas (March 30, 2014) Started in back-to-back games \_ \_Chris Sadberry, 2014 - vs. Oklahoma (May 22), vs. Columbia (May 30) Stole home in back-to-back games \_ Barrett Barnes at #26 TCU/vs. Alabama A&M (March 12-13, 2012) Had 3 or more stolen bases in a game \_\_\_\_\_\_ Gabe Holt 3, at New Mexico (April 3, 2019) Had 3 or more stolen bases in a game \_\_\_\_\_ Gabe Holt 3, at New Mexico (April 3, 2019) Had 4 or more stolen bases in a game \_\_\_\_ Willie Rueda 4, vs. Central Arkansas (March 4, 2008) Pitched back-to-back CG \_\_\_\_Duke von Schamann, vs. #27 Oklahoma (March 23, 2012), at Kansas (March 30, 2012) Pitched 3 consecutive CG \_\_\_\_\_\_ Chris Phillips at New Mexico (February 2, 2002), \_\_\_\_\_ vs. TCU (February 7, 2002), vs. Houston (February 15, 2002) Had 4 or more strikeouts in a game \_ \_ Dru Baker, 4, at #9 Florida State (Feb. 29, 2020)

Had 10 or more assists in a game Bryant Burleson (2B) 10, at #10 Arizona State (March 6, 2012) Had 11 or more assists in a game \_\_\_\_Gera Alvarez (SS) 11, vs. UT-Pan American (May 12, 2002) Hit into a triple play\_\_\_\_\_ Chris Richburg, at Cal State Northridge (1st inn.) (February 28, 2009)





# **DAN LAW FIELD AT RIP GRIFFIN PARK**

Game	Date	Attendance	Result
L. #9 Oklahoma State	June 8, 2019	4,833	L, 5-6
2. Duke	June 9, 2018	4,818	W, 6-4
Duke	June 10, 2018	4,818	L, 2-11
+. #16 East Carolina	June 12, 2016	4,817	W, 11-0
#17 East Carolina	June 11, 2016	4,817	W, 3-1 (13)
#17 East Carolina	June 10, 2016	4,817	L, 6-8
7. #16 College of Charleston $\_$	June 8, 2014	4,811	W, 1-0
#16 College of Charleston _	June 7, 2014	4,811	W, 1-0
9. #9 Oklahoma State	June 9, 2019	4,782	W, 8-6
LO. #9 Oklahoma State	June 7, 2019	4,732	W, 8-6
Sam Houston State	June 5, 2017	4,732	L, 3-4
Sam Houston State	June 4, 2017	4,732	L, 8-9
Sam Houston State	June 3, 2017	4,732	W, 6-0
Delaware	June 2, 2017	4,732	W, 5-2
#17 Dallas Baptist	June 6, 2016	4,732	W, 5-3
Dallas Baptist	June 5, 2016	4,732	L, 6-10
New Mexico	June 4, 2016	4,732	W, 4-3
Fairfield	June 3, 2016	4,732	W, 12-1
l9. Dallas Baptist	June 2, 2019	4,679	W, 3-0
20. Louisville	June 3, 2018	4,628	W, 11-6

# YEARLY ATTENDANCE - NCAA RANKINGS

YEAR	DATES	TOTAL	RANK	AVERAGE	RANK	RECORD
2012	33	94,173	21st	2,853	21st	22-11
2013	29	73,299	26th	2,527	26th	19-10
2014	35	89,355	20th	2,553	29th	33-4
2015	27	98,969	17th	3,665	13th	20-10
2016	34	130,919	15th	3,851	15th	25-9
2017	29	120,173		4,143	13th	23-6
2018	34	136,684	11th	4,142	10th	28-6
2019	37	144,339	10th	3,901	14th	30-7
2020	11	40,567	14th	3,698	13th	11-0
Totals	265	928,478		3,503		211-63

#### **TOP 3-GAME SERIES ATTENDANCE**

Ser	ies	Dates	. Total /	verage
1.	#17 East Carolina	June 10-12, 2016	14,451	_4,817
2.	#9 Oklahoma State	June 7-9, 2019	14,347	_4,782
3.	Duke	June 9-11, 2018	14,110	_4,703
4.	#18 Texas	May 4-6, 2018	13,296	_4,432
	Kansas	May 18-20, 2017	13,296	_4,432
	#2 TCU	April 28-30, 2017	13,296	_4,432
	Oklahoma State	April 21-23, 2017	13,296	_4,432
	#29 Baylor	. April 7-9, 2017	13,296	_4,432
	Texas	April 22-24, 2016	13,296	_4,432
10.	Oregon	February 15-17, 2019	12,855	_4,285

## TOP 2-GAME SERIES ATTENDANCE Series Dates

21	eries	Dates		Average
1.	#16 College of Charleston	_ June 7-8, 2014	9,622	4,811
2.	New Mexico State	March 10-11, 2015	6,661	3,331
3.	Stetson	March 24-25, 2019	6,524	3,262
4.	New Mexico State	March 1-2, 2016	6,375	3,188
5.	Grand Canyon	April 28-29, 2015	6,239	3,120
6.	Oral Roberts	March 17-18, 2015	6,233	3,117
7.	Alabama A&M	March 13-14, 2012	5,924	2,962
8.	New Mexico	April 17-18, 2012	5,030	2,515
9	Florida Gulf Coast	March 20-21, 2012	4,959	2,480
10	). Stephen F. Austin	March 18-19, 2014	3,523	1,762

#### TOP ATTENDANCE MARKS

Upening Day	4,432 vs. Oregon (Feb. 15, 2019)
Day Game	4,818, vs. Duke (June 9, 2018)
Night Game	4,833, vs. #9 Oklahoma State (June 8, 2019)
Midweek Game	4,432, vs. #4 Arizona (March 7, 2017)
Series Opener	4,818, vs. Duke (June 9, 2018)
Middle Game	4,833, vs. #9 Oklahoma State (June 8, 2019)

\_4,833, vs. #9 Oklahoma State (June 8, 2019) \_4,817, vs. #16 East Carolina (June 12, 2016) \_144,339, 37 games (2019) Series Finale Total Attendance 4,143, 29 games (2017) \_\_\_\_\_37 (2019)\* 20 (2018)\* \_89, Apr. 7, 2017-Present Consecutive 3,000+ attendances

Monday	4,732, 2x, vs. Sam Houston State (June 5, 2017)
Tuesday	4,432, vs. #4 Arizona (March 7, 2017)
Wednesday	3,327, vs. Oral Roberts (March 18, 2015)
Thursday	4,393, vs. #2 TCU (April 2, 2015)
Friday	4,817, vs. #17 East Carolina (June 10, 2016)
Saturday	4,833, vs. #9 Oklahoma State (June 8, 2019)
Sunday	4,818, vs. Duke (June 10, 2018)



**DILLON CARTER** Fr. | OF | L/R | 1L Flower Mound, TX Argyle HS



JACE JUNG Fr. | INF | L/R | 1L San Antonio, TX MacArthur HS



JACKSON **Cobb** Fr. | INF | L/R | HS Texarkana, TX Pleasant Grove HS



DRU BAKER So. | INF | R/R | 2L Tomball, TX Memorial HS



DREW WOODCOX Fr. | INF/OF | R/R | HS Houston, Texas Lamar HS



**CODY MASTERS** Jr. | OF | S/L | 3 Coppell, TX Coppell HS



KURT WILSON Jr. UTL/RHP R/R 3L Arlington, TX Martin HS



DYLAN NEUSE Jr. | OF | R/R | 2L Fort Worth, TX Fossil Ridge / McClennan



MASON MONTGOMERY So. LHP L/L 2L Leander, TX Leander HS



ANDREW DEVINE Fr. | RHP | R/R | 11 Simi Valley, CA Simi Valley HS



CAL CONLEY RS Fr. | INF | S/R | 1L Mount Carmel, OH West Clermont HS



BRAYDON RUNION So. | INF/OF | R/R | TR Florence, Ky. Cooper HS / Walters State



Jr. | INF | R/R | 31 Wichita Falls, TX Rider HS



HAYDE **KEY** Fr. | RHP | L/R | HS Missouri City, TX Ridge Point HS



**COLE STILWELL** So. | INF/C | R/R | 2L Rockwall, TX Heath HS



EASTON MURRELL Jr. | INF/OF | S/R | 2L Prosper, TX Prosper HS | Arkansas



MAX MARUSAK So. | OF | R/R | 1L Amarillo, TX Amarillo HS



NATE ROMBACH Fr. | C | R/R | HS Mansfield, TX Legacy HS



CONNOR QUEEN Sr. | RHP | R/R | 2L Flower Mound, TX Argyle HS



BRAXTON FULFORD Jr. C R/R 2L Lubbock, TX Monterey HS



**CHASE HAMPTON** Fr. RHP R/R HS Kilgore, TX Kilgore HS



JAMIE HITT Fr. | LHP | L/L | HS Magnolia, TX Concordia Lutheran HS



**NICK GORBY** Fr. | LHP | R/L | HS Port Saint Lucie, FL Vero Beach HS



**AUSTIN BECKER** So. RHP R/R 1L Sunbury, OH Big Walnut | Vanderbilt



LEVI WELLS Fr. RHP R/R HS La Porte, TX



JAKOB **Brustoski** Jr. LHP L/L 1L Green, OH Green | Sinclair CC



MICAH DALLAS So. RHP R/R 2L Aubrey, TX Homeschool



PATRICK MONTEVERDE RS Sr. LHP L/L TR Kilgore, TX Kilgore HS



MATTHEW LUNA Fr. LHP R/L HS San Antonio TX



TYLER HAMILTON Dallas, TX Parish Episcopal HS



CHASE WEBSTER Gilbert, AZ Mesquite / Chandler-Gilbert



BRENDAN GIRTON Fr. RHP R/R HS Gage, OK Shattuck HS



SAM HUNT Fr. | OF | L/L | HS Flower Mound, TX Marcus HS



HUNTER DOBBINS So. | RHP | R/R | 2L Bryan, TX Rudder HS



BRANDON BECKEL San Antonio, TX Antonian College Prep HS



DEREK BRIDGES Fr. LHP L/L Duncan, OK Duncah HS



RILEY RAMSEY



ELI RIECHMANN So. LHP L/L 1L Houston, TX Memorial | Blinn College



BRANDON BIRDSELL So. RHP R/R TR Willie TY



RYAN SUBLETTE Jr. RHP R/R 31 Lemont, IL Township HS



LELAND WILSON FR. LHP L/L HS Anchorage, AK West HS



BRANDON PETIX So. | LHP | R/L | TR Port Neches, TX Port Neches HS / Alvin CC



JOSH **Sanders** Fr. | RHP | R/R | HS Yukon, OK Yukon HS



BRADY Lejeune-Deacutis Fr. | LHP | L/L | HS Highlands Ranch, CO ThunderRidge HS



TIM TADLOCK Head Coach 9th Season



Asst. Coach 9th Season





RAY **Hayward** Volunteer Asst. 3rd Season Special Asst. 9th Season



**JOE HUGHES** Dir. of Operations 9th Season